

## **UGANDA POLICE FORCE**



## Protect & Serve www.upf.go.ug



## H.E. GEN. YOWERI KAGUTA MUSEVENI PRESIDENT OF THE REPUBLIC OF UGANDA







THE REPUBLIC OF UGANDA MINISTRY OF INTERNAL AFFAIRS

#### Mission

To deliver internal security, law and order, peace and stability in Uganda where citizenship is protected and preserved.

#### Goal

Ensure adherence to the rule of law, peace and stability

#### Mandate

Guarantee Uganda's internal security, ensure law and order, peace and stability as well as citizen identification, protection and preservation



MAJ.GEN (RTD) KAHINDA OTAFIIRE

Minister of Internal Affairs



**GEN.DAVID RUBAKUBA MUHOOZI** Minister of State for Internal Affairs



#### LT. GEN. JOSEPH MUSANYUFU

Permanent Secretary



## **TOP LEADERSHIP OF THE UGANDA POLICE FORCE**



**J.M. OKOTH-OCHOLA (ESQ)** Inspector General of Police (IGP)



MAJ. GEN. KATSIGAZI TUMUSIIME Deputy Inspector General of Police (DIGP)



MAJ. GEN. ABEL KANDIHO Chief of Joint Staff (CJS)



AGGREY WUNYI Under Secretary Police





**AIGP ABAS BYAKAGABA** Dir. Counter Terrorism



**AIGP JESSE KAMUNAMWIRE** 



**AIGP JOSEPH MUGISA** Dir. Human Resource Administration Dir. Fire Prevention & Rescue Services



AIGP DR. MOSES BYARUHANGA Dir. Police Health Services



**AIGP GODFREY K. GOLOOBA** Dir. Human Resource Development



**AIGP CHRISTOPHER DAMULIRA** Dir. Crime Intelligence



**AIGP ERASMUS TWARUHUKWA** Dir. Human Rights & Legal Services



**AIGP AKULLO GRACE** Dir. INTERPOL & Int'l Relations



**AIGP TOM MAGAMBO** Dir. Criminal Investigations



**AIGP RICHARD EDYEGU** Dir. Logistics & Engineering



**AIGP JAMES OCAYA** Dir. Research, Planning & Development



**SCP LAWRENCE NIWABIINE** Ag. Dir. Traffic & Road Safety



**AIGP CHARLES BIRUNGI** Dir. Welfare & Production



**AIGP NUWAGIRA JOHN** Dir. Operations



AIGP FADHIL KAALI Commander Field Force Police





**SCP NAMUTEBI HADIJAH** Ag. Dir. Chief Political Commissar



**SCP YUSUF SSEWANYANA** Ag. Dir. ICT



**ACP ANDREW MUBIRU** Ag. Dir. Forensic Services



**SCP STEPHEN TANUI** Commander Kampala Metropolitan Police



**SCP ENANGA FRED** PRO



#### Vision

A Professional and People-centered Police for a Safe and Secure Society.

#### **Mission**

To Secure Life and Property in Partnership with the Public in a Committed and Professional Manner in order to Promote Sustainable Development.

#### Mandate

The Uganda Police Force draws its mandate from the 1995 Constitution of the Republic of Uganda, Chapter Twelve, Article 212, which stipulates the functions of the force as follows:

- To protect life and property;
- To preserve law and order;
- To prevent and detect crime; and
- To cooperate with the civilian authority and other security organs established under this Constitution and with the population generally.

#### **Head Office**

P.O.Box 7055 Kampala Tel: 0800199699 (Toll free) 0776999136 (Hotline) 999 or 112 (Emergency)

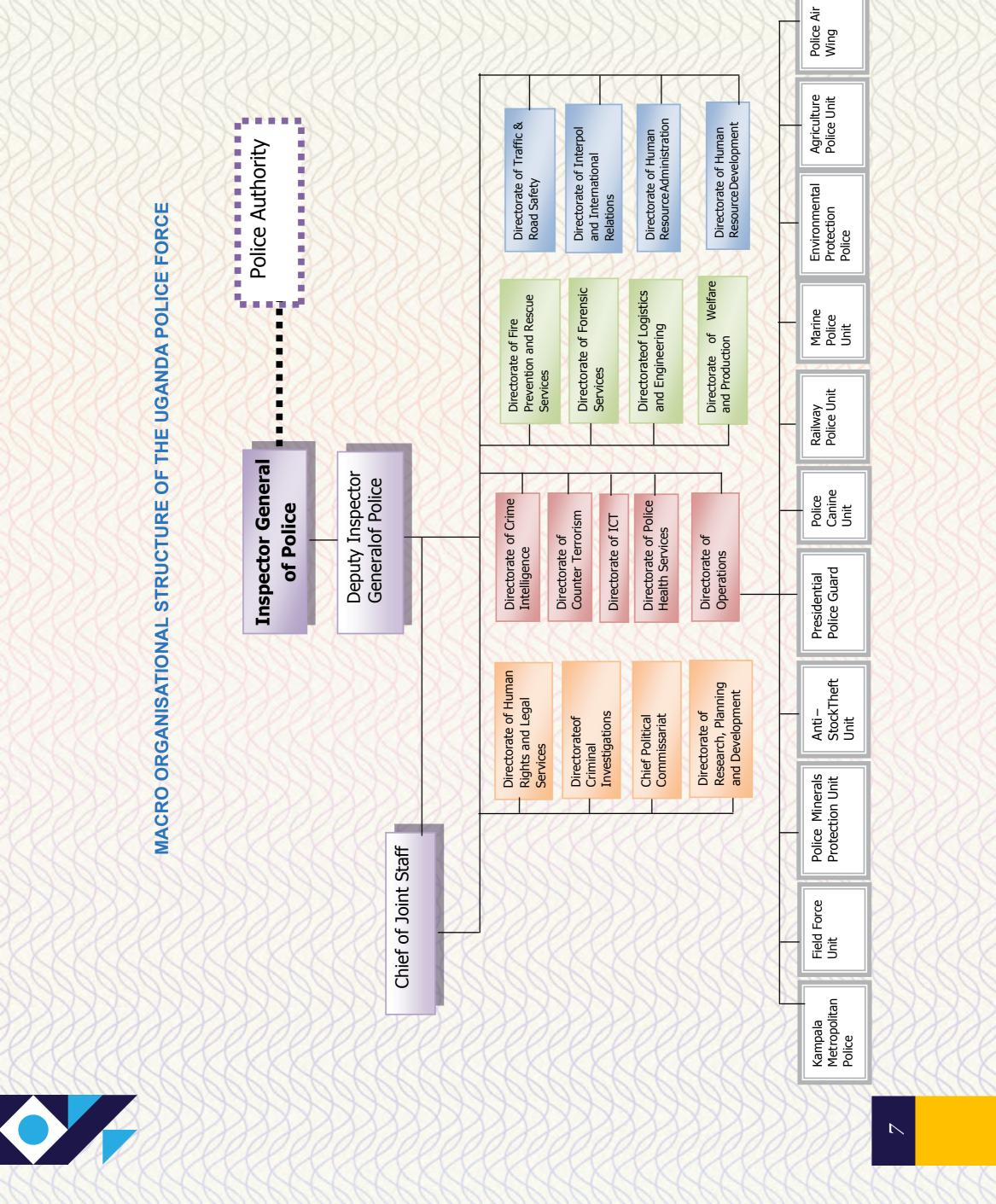
## **Acronyms & Abbreviations**

ADF	P	Allied Democratic Forces
IGP	XX	Inspector General of Police
AFIS	ł.	Automated Fingerprint Information System
ASTU	66	Anti-Stock Theft Unit
AVIPOL	60	Aviation Police
CARBIS		Criminal Automated Biometric Information System
ССТУ	10	Closed Circuit Television
CID	20	Criminal Investigations Directorate
CLO	ee	Community Liaison Officer
CPS	6-6	Central Police Station
СТ	5	Counter Terrorism
DPP	ð,	Director of Public Prosecutions
EDD	KX	Explosive Detection Dog
eIB	90	Electronic Identification Bureau
ePIS	22	Electronic Policing Information System
EPS	ee	Express Penalty Scheme
F/Y	66	Financial Year
GRSP	Sh	Global Road Safety Partnership
IBIS	20	Integrated Ballistic Information System
IGG	KX	Inspector General of Government
КМР	20	Kampala Metropolitan
LPU	2	Land Protection Unit
ODPP	El	Office of Director of Public Prosecutions
RSA	66	Resident State Attorney

	info@upf.go.ug
	www.upf.go.ug
X	Ø @PoliceUg
Ж	@CID1_UG

RSA	170	Resident State Attorney
SAR	XX	Semi-Automatic Rifle
UPF	880	Uganda Police Force
DIR	(XX)	Director







## **Table of Contents**

ACRONYMS & ABBREVIATIONS	6
MACRO ORGANISATIONAL STRUCTURE OF THE UGANDA POLICE FORCE	7
TABLE OF CONTENTS	8
LIST OF TABLES	13
LIST OF FIGURES	16
POLICING REGIONS AND DISTRICTS/DIVISIONS	18
FOREWORD	20
QUICK FACTS & FIGURES	22
EXECUTIVE SUMMARY	24

## PART A

CHAPTER ONE (CRIME OVERVIEW)	26
INTRODUCTION	
CASE BACKLOG MANAGEMENT	

MONTHLY CRIME DISTRIBUTION	29
CASES SUBMITTED TO RSA/DPP	29
CASES TAKEN TO COURT	30
CONVICTIONS SECURED	30
DISTRIBUTION OF LEADING CRIME CATEGORY	32
CRIME TREND	33
ANNUAL CRIME TREND	33







ANNUAL CRIME TREND BY CRIME CATEGORY (2019-2023)	. 33
MONTHLY CRIME TREND (2021 – 2023)	. 34
CRIME RATE	. 34
ANALYSIS OF SPECIFIC CRIMES	. 35
THEFTS	. 35
COMPARISON OF THEFT CASES FROM 2019 TO 2023.	. 35
THEFT OF MOBILE PHONES	. 37
THEFT OF MOTOR VEHICLES	. 38
THEFT OF MOTORCYCLES	. 39
CATTLE STEALING	. 40
ASSAULT	. 42
COMPARISON OF ASSAULT CASES REGISTERED FROM 2019 TO 2023	. 42
COMMON ASSAULT	. 42
DOMESTIC VIOLENCE	. 44
HOMICIDES	. 45
COMPARISON OF HOMICIDE (2019 - 2023)	. 46
DISTRIBUTION OF HOMICIDES BY CATEGORY	. 46
PERCENTAGE REPRESENTATION OF MURDER BY CATEGORY 2019 -2023	. 47
MURDER BY ASSAULT	. 48
MURDER AS A RESULT OF MOB ACTION	. 49
MURDER BY STRANGULATION	.51
MURDER BY SHOOTING	.52
MURDER AS A RESULT OF DOMESTIC VIOLENCE	. 53
	MONTHLY CRIME TREND (2021 – 2023) CRIME RATE ANALYSIS OF SPECIFIC CRIMES THEFTS COMPARISON OF THEFT CASES FROM 2019 TO 2023. THEFT OF MOBILE PHONES THEFT OF MOTOR VEHICLES THEFT OF MOTOR VEHICLES CATTLE STEALING ASSAULT COMPARISON OF ASSAULT CASES REGISTERED FROM 2019 TO 2023. COMMON ASSAULT DOMESTIC VIOLENCE HOMICIDES COMPARISON OF HOMICIDE (2019 - 2023) DISTRIBUTION OF HOMICIDES BY CATEGORY. PERCENTAGE REPRESENTATION OF MURDER BY CATEGORY 2019 -2023. MURDER BY ASSAULT MURDER BY STRANGULATION MURDER BY STRANGULATION MURDER BY SHOOTING





SEX-RELATED CRIMES	55
COMPARISON OF SEX-RELATED CASES	55
DEFILEMENT IN GENERAL	55
AGGRAVATED DEFILEMENT	56
DEFILEMENT	
RAPE	58
OTHER SEX-RELATED OFFENCES	
BREAKINGS	60
BURGLARIES	62
HOUSE BREAKINGS	63
ECONOMIC CRIMES	64
COMPARISON OF CASES OF ECONOMIC CRIMES	
CHILD-RELATED OFFENCES	
COMPARISON OF CASES OF CHILD-RELATED OFFENCES	
CHILD NEGLECT	
CHILD DESERTION	69
CHILD ABUSE AND TORTURE	70
OTHER CRIMES IN GENERAL	71
COMPARISON OF OTHER CRIMES IN GENERAL	72
THREATENING VIOLENCE	
ARSON	75
CRIMINAL TRESPASS	76
MALICIOUS DAMAGE TO PROPERTY	77



ROBBERIES	
COMPARISON OF CASES OF ROBBERIES	
AGGRAVATED ROBBERY (GENERAL)	80
AGGRAVATED ROBBERY OF CASH	80
AGGRAVATED ROBBERY OF MOTOR VEHICLES.	82
AGGRAVATED ROBBERY OF MOTORCYCLES	83
CATTLE RUSTLING	
ANTI-STOCK THEFT UNIT (ASTU) OPERATIONS	84
NARCOTICS	
COMPARISON OF CASES OF NARCOTICS REGISTERED	86
ELECTORAL/POLITICAL AND MEDIA OFFENCES	
COMPARISON OF ELECTORAL/POLITICAL AND MEDIA OFFENCES	89
CYBERCRIMES	
COMPARISON OF CYBERCRIMES	89
LAND FRAUD CASES	
COMPARISON OF CASES OF LAND FRAUD	

	OPERATIONS AGAINST THE KILLERS OF THE LATE ASSISTANT DPP JOAN KAGEZI	92
	OPERATIONS AGAINST THE ADF CELL IN KATAKALA NSIMBI PARISH, MITYANA DISTRICT	93
	NETWORK OF THE ADF COLLABORATORS IN TRAFFICKING IN PERSONS	94
	CASE ANALYSIS OF MOTOR VEHICLE THEFT OPERATIONS LEADING TO RECOVERIES	95
2	OPERATIONS ON THE 11 SCHOOLS ATTACKED IN THE COUNTRY	96
	SYNDICATE OF AGGRAVATED ROBBERIES IN EASTERN UGANDA	97





CHAPTER THREE (TRAFFIC AND ROAD SAFETY)	.98
NATURE OF ROAD TRAFFIC CRASHES	99
VICTIMS/CASUALTIES OF ROAD CRASHES	99
DISTRIBUTION OF ROAD TRAFFIC CRASHES BY POLICE REGION	100
CAUSES OF CRASHES	101
COMMON TRAFFIC & ROAD SAFETY OFFENCES AND NUMBER OF OFFENDERS HANDLED	102
MONTHLY CRASHES AND FATALITIES	103
OWNERSHIP OF VEHICLES INVOLVED IN CRASHES	104
TIME OF CRASHES	105
ACCIDENT VICTIMS BY ROAD USER CATEGORY	105
COMPARISON OF PERSONS SERIOUSLY INJURED BY ROAD USER GROUP	107
VALUE OF TICKETS ISSUED OUT TO OFFENDERS	108
RECOVERY OF UNPAID FINES FROM EPS DEFAULTERS	108
STRATEGIES TO REDUCE ROAD CRASHES	108

TOP 10 DEVASTATING FIRES	
INJURIES/FATALITIES/SAVES IN FIRE	
RESCUE EMERGENCIES	

#### PART B

CHAPTER FIVE (FORENSIC SERVICES)	
CHAPTER SIX(MARITIME CRIMES)	119
CHAPTER SEVEN (CANINE UNIT)	

#### PART C

CHAPTER EIGHT (COMMUNITY POLICING)	125
CHAPTER NINE (CRIME PREVENTION AND REDUCTION)	
APPENDICES	130
APPENDIX I: CRIME BY CRIME ANALYSIS	. 130
APPENDIX II: CRIME BY REGION/DISTRICT	. 138
IMPORTANT TELEPHONE AND EMERGENCY CONTACTS	. 145



## **List of Tables**

TABLE 1: MONTHLY CRIME STATISTICAL SUMMARY	28
TABLE 2: UPDATED MONTHLY STATUS ON CASE BACKLOG FROM 2022	28
TABLE 3: CRIMES BY REGION	31
TABLE 4: THE 15 LEADING DIVISIONS/STATIONS IN CRIME	32
TABLE 5: THE 18 LEADING CRIMES BY CATEGORY	32
TABLE 6: CRIME TREND BY CATEGORY FOR SELECTED CRIMES (2019-2023)	33
TABLE 7: DISTRICT/DIVISIONS WITH HIGHEST NUMBER OF THEFT CASES	36
TABLE 8: DISTRICTS/DIVISIONS LEADING IN THEFT OF MOBILE PHONES	37
TABLE 9: DISTRICT/DIVISION WITH HIGHEST NUMBER OF THEFT OF MOTOR VEHICLE	39
TABLE 10: DISTRICT/DIVISION LEADING IN THEFT OF MOTORCYCLES	40
TABLE 11: CATTLE STEALING	40
TABLE 12: DISTRICT/DIVISION LEADING IN CATTLE STEALING	41
TABLE 13: BREAKDOWN OF ASSAULT CASES	42
TABLE 14: DISTRICT/DIVISION WITH HIGHEST NUMBER OF COMMON ASSAULT	43
TABLE 15: DISTRICT/DIVISION LEADING IN DOMESTIC VIOLENCE	45
TABLE 16: PERCENTAGE REPRESENTATION OF HOMICIDE CASES (2021-2023)	47
TABLE 17: DISTRICT/DIVISION WITH HIGHEST NUMBER OF HOMICIDE CASES	48
TABLE 18: DISTRICT/DIVISION WITH HIGHEST NUMBER OF CASES OF MURDER BY ASSAULT	49
TABLE 19: CAUSES OF MOB ACTION	49
TABLE 20: DISTRICTS/DIVISIONS LEADING IN MURDER BY MOB ACTION	50
TABLE 21: DISTRICT/DIVISION WITH HIGHEST NUMBER OF CASES OF MURDER BY STRANGULATION.	51

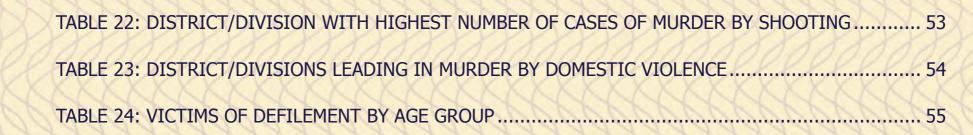




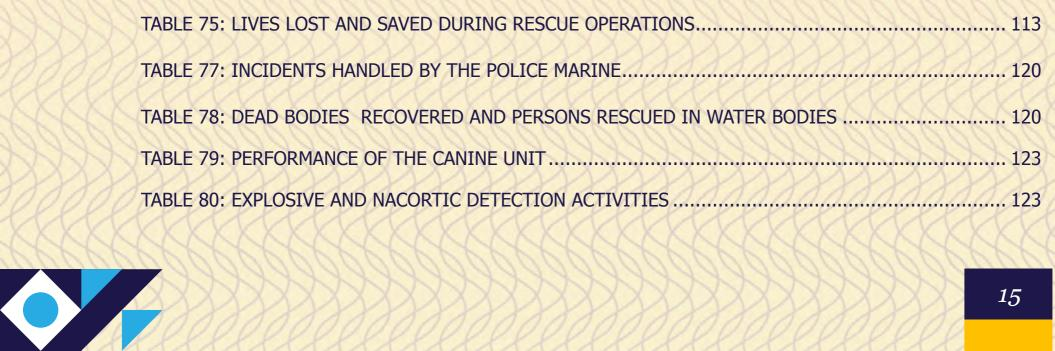
TABLE 25: CATEGORY OF VICTIMS OF DEFILEMENT	56
TABLE 26: DISTRICT/DIVISION LEADING IN AGGRAVATED DEFILEMENT	57
TABLE 27: DISTRICT/DIVISION LEADING IN DEFILEMENT	58
TABLE 28: DISTRICT/DIVISION LEADING IN RAPE	59
TABLE 29: COMPARISON OF OTHER SEX-RELATED OFFENCES	60
TABLE 30: BREAKINGS OFFENCES REPORTED	60
TABLE 31: DISTRICT/DIVISION LEADING IN BREAKINGS	61
TABLE 32: DISTRICT/DIVISION LEADING IN BURGLARY	62
TABLE 33: DISTRICT/DIVISION LEADING IN HOUSE BREAKINGS	63
TABLE 34: BREAKDOWN OF ECONOMIC CRIMES	64
TABLE 35: DISTRICTS/DIVISIONS LEADING IN ECONOMIC CRIMES	65
TABLE 36: CHILD-RELATED OFFENCES	66
TABLE 37: COMPARISON OF CASES OF CHILD-RELATED OFFENCES FROM 2019 TO 2023	67
TABLE 38: REGIONS LEADING IN CHILD-RELATED OFFENCES	67
TABLE 39: DISTRICT/DIVISION WITH HIGHEST NUMBER OF CASES OF CHILD-RELATED OFFENCES	68
TABLE 40: DISTRICTS/DIVISIONS LEADING IN CHILD NEGLECT	69
TABLE 41: DISTRICTS/DIVISIONS LEADING IN CHILD DESERTION	70
TABLE 42: DISTRICTS/DIVISIONS LEADING IN CHILD ABUSE AND TORTURE	71
TABLE 43: OTHER CRIMES IN GENERAL	71
TABLE 44: DISTRICT/DIVISION WITH HIGHEST NUMBER OF OTHER CRIMES IN GENERAL	73
TABLE 45: DISTRICT/DIVISION LEADING IN THREATENING VIOLENCE	74
TABLE 46: DISTRICTS WITH HIGHEST NUMBER OF ARSON CASES	75
TABLE 47: DISTRICTS/DIVISIONS LEADING IN CRIMINAL TRESPASS	77

	TABLE 48: DISTRICTS/DIVISIONS LEADING IN MALICIOUS DAMAGE TO PROPERTY	78
	TABLE 49: DISTRICTS/DIVISIONS LEADING IN ROBBERIES	80
	TABLE 50: CATEGORY OF AGGRAVATED ROBBERY	80
1	TABLE 51: COMPARISON OF CASES OF AGGRAVATED ROBBERY OF CASH BETWEEN 2021 AND 2022	80





TABLE 52: DISTRICTS/DIVISIONS LEADING IN AGGRAVATED ROBBERY OF CASH	. 81
TABLE 53: DISTRICT/DIVISION LEADING IN AGGRAVATED ROBBERY OF MOTOR VEHICLES	. 82
TABLE 54: DISTRICT/DIVISION LEADING IN ROBBERY OF MOTORCYCLES	. 83
TABLE 55: NOTABLE ACHIEVEMENTS BY ASTU	. 84
TABLE 56: BREAKDOWN OF CASES OF NARCOTICS/DRUGS	. 85
TABLE 57: DISTRICT/DIVISION LEADING IN NARCOTICS/DRUGS	. 87
TABLE 58: ASSORTED NARCOTICS DRUGS SEIZED AT ENTEBBE INTERNATIONAL AIRPORT	. 87
TABLE 59: BREAKDOWN OF ELECTORAL/POLITICAL OFFENCES	. 88
TABLE 60: BREAKDOWN OF LAND-RELATED CASES REPORTED AT LAND PROTECTION UNIT (LPU)	. 90
TABLE 61: COMPARISON OF ROAD TRAFFIC CRASH CASUALTIES 2019-2023	. 99
TABLE 62: DISTRIBUTION OF ROAD TRAFFIC CRASHES BY POLICE REGION	. 100
TABLE 63: COMPARISON OF CLASS OF VEHICLES INVOLVED IN CRASHES	. 102
TABLE 64: TRAFFIC & ROAD SAFETY OFFENCES AND NUMBER OF OFFENDERS HANDLED (2022-2023)	. 102
TABLE 65: OWNERSHIP OF VEHICLES INVOLVED IN CRASHES	. 104
TABLE 66: OWNERSHIP OF MOTORCYCLES INVOLVED IN CRASHES	. 104
TABLE 67: COMPARISON OF FATALITIES BY ROAD USER GROUP FROM 2019-2023	. 105
TABLE 68: COMPARISON OF PERSONS SERIOUSLY INJURED BY ROAD USER GROUP	. 107
TABLE 69: COMPARISON OF PERSONS WHO SUSTAINED MINOR INJURIES	. 107
TABLE 70: VALUE OF EPS TICKETS ISSUED OUT TO OFFENDERS AND RECOVERIES MADE	. 108
TABLE 71: FIRE CASES BY REGION	. 110
TABLE 72: MAJOR CAUSES OF FIRES REPORTED	. 111
TABLE 73: LIVES SAVED AND FATALITIES REGISTERED IN FIRE	. 112
TABLE 74: AREAS WHERE EMERGENCY RESCUES WERE EFFECTED	. 113





## **List of Figures**

FIGURE 1: MONTHLY CRIME COMPARISON	29
FIGURE 2: MONTHLY CRIME COMPARISON OF CASES SUBMITTED TO RSA/DPP	29
FIGURE 3: CASES TAKEN TO COURT	30
FIGURE 4: MONTHLY CONVICTIONS SECURED	30
FIGURE 5: ANNUAL CRIME TREND (2017 - 2023)	33
FIGURE 6: MONTHLY CRIME TREND (2021 - 2023)	34
FIGURE 7: COMPARISON OF CRIME RATE 2019 – 2023	35
FIGURE 8: COMPARISON OF THEFT CASES FROM 2019 TO 2023	
FIGURE 9: REGIONS WITH HIGHEST NUMBER OF THEFT CASES	36
FIGURE 10: LEADING REGIONS IN THEFT OF MOBILE PHONES	37
FIGURE 11: REGIONS WITH HIGHEST NUMBER OF THEFT OF MOTOR VEHICLE	38
FIGURE 12: REGIONS LEADING IN THEFT OF MOTORCYCLES	39
FIGURE 13: REGIONS LEADING IN CATTLE STEALING	41
FIGURE 14: COMPARISON OF ASSAULT CASES REGISTERED FROM 2019 TO 2023	42
FIGURE 15: REGIONS LEADING IN COMMON ASSAULT	
FIGURE 16: COMPARISON OF DOMESTIC VIOLENCE CASES FROM 2019 TO 2023	
FIGURE 17: REGIONS LEADING IN DOMESTIC VIOLENCE	44
FIGURE 18: 2019 – 2023 TREND OF HOMICIDES	46
FIGURE 19: COMPARISON OF HOMICIDE CASES FROM 2021 TO 2023	46
FIGURE 20: REGIONS WITH THE HIGHEST NUMBER OF HOMICIDE CASES	47
FIGURE 21: REGIONS LEADING IN MURDER BY ASSAULT	48
FIGURE 22: REGIONS LEADING IN MURDER BY MOB ACTION	50
FIGURE 23: REGIONS LEADING IN MURDER BY STRANGULATION	51
FIGURE 24: REGIONS LEADING IN MURDER BY SHOOTING	52
FIGURE 25: REGIONS LEADING IN MURDER BY DOMESTIC VIOLENCE	54
FIGURE 26: COMPARISON OF SEX-RELATED CASES FROM 2019 TO 2023	55
FIGURE 27: REGION LEADING IN AGGRAVATED DEFILEMENT	56
FIGURE 28: REGIONS LEADING IN RAPE	
FIGURE 29: COMPARISON OF CASES OF BREAKINGS FROM 2019 TO 2023	
FIGURE 30: REGIONS LEADING IN BREAKINGS	
FIGURE 31: REGIONS LEADING IN BURGLARY	62
FIGURE 32: REGIONS LEADING IN HOUSE BREAKINGS	63
FIGURE 33: COMPARISON OF CASES OF ECONOMIC CRIMES FROM 2019 TO 2023	65
FIGURE 34: REGIONS LEADING IN ECONOMIC CRIMES	65



FIGURE 35: REGIONS LEADING IN CHILD NEGLECT	68
FIGURE 36: REGIONS LEADING IN CHILD DESERTION	69
FIGURE 37: REGIONS LEADING IN CHILD ABUSE AND TORTURE	70
FIGURE 38: COMPARISON OF CASES OF OTHER CRIMES IN GENERAL FROM 2019 TO 2023	72
FIGURE 39: REGIONS LEADING IN OTHER CRIMES IN GENERAL	73
FIGURE 40: REGIONS LEADING IN THREATENING VIOLENCE	74
FIGURE 41: REGIONS LEADING IN ARSON	75
FIGURE 42: REGIONS LEADING IN CRIMINAL TRESPASS	
FIGURE 43: REGIONS LEADING IN MALICIOUS DAMAGE TO PROPERTY	77
FIGURE 44: COMPARISON OF CASES OF ROBBERIES FROM 2019 TO 2023	79
FIGURE 45: REGIONS LEADING IN ROBBERIES	79
FIGURE 46: REGIONS LEADING IN AGGRAVATED ROBBERY OF CASH	81
FIGURE 47: REGIONS LEADING IN AGGRAVATED ROBBERY OF MOTOR VEHICLES	82
FIGURE 48: REGIONS LEADING IN AGGRAVATED ROBBERY OF MOTORCYCLES	83
FIGURE 49: COMPARISON OF CASES OF NARCOTICS REGISTERED BETWEEN 2019 AND 2023	
FIGURE 50: REGIONS LEADING IN NARCOTICS/DRUGS	86
FIGURE 51: CONCEALMENT OF DRUGS BY TRAFFICKERS	88
FIGURE 52: COMPARISON OF CASES OF ELECTORAL/POLITICAL AND MEDIA OFFENCES	89
FIGURE 53: COMPARISON OF CYBERCRIMES FROM 2020 TO 2023	89
FIGURE 54: COMPARISON OF CASES OF LAND FRAUD CASES FROM 2020 TO 2022	90
FIGURE 55: TREND OF ANNUAL ROAD TRAFFIC CRASHES FROM 2019 TO 2023	99
FIGURE 56: MAIN CAUSES OF CRASHES	101
FIGURE 57: MONTHLY COMPARISON OF CRASHES AND FATALITIES	103
FIGURE 58: CRASHES BY TIME OF DAY	105
FIGURE 59: FATAL CRASHES BY TIME OF DAY	105
FIGURE 60: DEATH BY GENDER	106
FIGURE 61: PEDESTRIAN FATALITIES BY ACTIVITY	
FIGURE 62: MAJOR CAUSES OF FIRE REPORTED	112
FIGURE 63: FORENSIC REPORTS ISSUED	115
FIGURE 64: NUMBER OF LABORATORY-BASED FORENSIC SERVICE REQUESTS RECEIVED	116
FIGURE 65: MONTHLY CRIME SCENES PROCESSED	116
FIGURE 66: POLICE CLEARANCES PROCESSED	
FIGURE 67: CATEGORY OF CRIME SCENES PROCESSED	117
FIGURE 68: CATEGORY OF CRIME SCENES PROCESSED PER MONTH	117
FIGURE 69: HOW A FIREARM WAS LINKED TO 22 DIFFERENT SHOOTING INCIDENTS	118





#### **POLICING REGIONS AND DISTRICTS/DIVISIONS**

#### ALBERTINE

- 1. Buliisa
- 2. Hoima Rural
- 3. Hoima Central
- 4. Hoima East
- 5. Hoima West
- 6. Kagadi
- 7. Kakumiro
- 8. Kibaale
- 9. Kiryandongo
- 10. Masindi
- 11. Kikuube

#### **ASWA WEST REGION**

- 12. Omoro
- 13. Nwoya
- 14. Amuru
- 15. Gulu
- 16. Gulu City West
- 17. Gulu City East
- 18. Gulu Central

#### **ASWA EAST REGION**

- 19. Kitgum
- 20. Agago
- 21. Pader
- 22. Lamwo

#### **BUKEDI NORTH**

- 23. Budaka
- 24. Butebo
- 25. Kibuku
- 26. Pallisa

#### **BUKEDI SOUTH**

- 27. Busia
- 28. Butaleja
- 29. Tororo

#### **BUSOGA EAST**

- 30. Bugiri
- 31. Iganga

#### **EAST KYOGA**

- 40. Amuria
- 41. Bukedea
- 42. Kaberamaido
- 43. Katakwi
- 44. Kapelebyong
- 45. Kumi
- 46. Ngora
- 47. Serere
- 48. Soroti Katine
- 49. Soroti Central
- 50. Soroti East
- 51. Soroti West
- 52. Kalaki

#### ELGON

- 53. Bududa
- 54. Bulambuli
- 55. Manafwa
- 56. Mbale Rural-Busoba
- 57. Mbale Northern Div
- 58. Mbale Industrial Div
- 59. Mbale Central
- 60. Namisindwa
- 61. Sironko

#### **GREATER BUSHENYI**

- 62. Buhweju
- 63. Bushenyi
- 64. Mitooma
- 65. Rubirizi
- 66. Sheema

#### **KATONGA**

- 67. Butambala
- 68. Gomba
- 69. Mpigi

#### **GREATER MASAKA**

- 70. Bukomansimbi
- 71. Kalangala
- 72. Kalungu

#### KIDEPO

- 82. Abim
- 83. Kaabong

122. Otuke

123.Oyam

124. Adjumani

125. Moyo 126. Yumbe

127. Obongi

**MT. MOROTO** 

130. Nakapiripirit

**RWENZORI EAST** 

133. Bwera Division

134. Hima Division

Division

135. Kasese Division

136. Katwe-Kabatooro

**RWENZORI WEST** 

137. Bundibugyo

139. Kamwenge

140. Kyegegwa

141. Kyenjojo

142. Ntoroko

RWIZI

148. Ibanda

149. Isingiro

150. Kiruhura

143. Bunyangabu

144. Kitagwenda

145. Fort Portal Central

146. Fort Portal North

147. Fort Portal East

151. Mbarara Central

138. Kabarole

128. Amudat

129. Moroto

131.Napak

132. Nabilatuk

**NORTH WEST NILE** 

- 84. Kotido
- 85. Karenga

#### **KIGEZI**

- 86. Kabale
- 87. Kanungu
- 88. Kisoro
- 89. Rubanda
- 90. Rukungiri
- 91. Rukiga

#### **KIIRA**

- 92. Jinja Central-Jinja
- 93. Jinja East-Kakira
- 94. Jinja North-Buwenge

#### **KMP EAST**

- 95. Jinja Road Division
- 96. Kira Division
- 97. Kira Road Division
- 98. Mukono Division
- 99. Naggalama Division

#### **KMP NORTH**

**KMP SOUTH** 

100. Kakiri Division
101. Kasangati Division
102. Kawempe Division
103. Nansana Division
104. Old Kampala Division
105. Wakiso Division
106. Wandegeya Division

107. CPS Kampala Division

108. Entebbe Division

110. Kajjansi Division

111. Katwe Division

112. Nsangi Division

109. Kabalagala Division

Mayuge
 Namayingo
 Namutumba
 Bugweri

**BUSOGA NORTH** 

Buyende
 Kaliro
 Kamuli
 Luuka

73. Lwengo
74. Lyantonde
75. Masaka City
76. Masaka Rural
77. Masaka CPS
78. Masaka Nyendo Div
79. Rakai
80. Sembabule
81. Kyotera

NORTH KYOGA 113. Alebtong 114. Amolatar 115. Apac 116. Dokolo 117. Kole 118. Kwania 119. Lira Rural 120. Lira City East 121. Lira City West 152. Mbarara City North 153. Mbarara Rural 154. Mbarara City South 155. Ntungamo 156. Kazo 157. Rwampara

158.Luwero 159.Nakasongola 160.Nakaseke



SIPI	166. Kayunga	172. Mubende	178. Maracha
161.Bukwo	167. Njeru Division		179.Nebbi
162.Kapchorwa		WEST NILE	180.Zombo
163.Kween	WAMALA	173. Arua Central	181.Pakwach
	168. Kassanda	174. Arua Ayivu East	182. Terego
SSEZIBWA	169. Kiboga	175. Arua Rural-Vurra	183. Madi Okolo

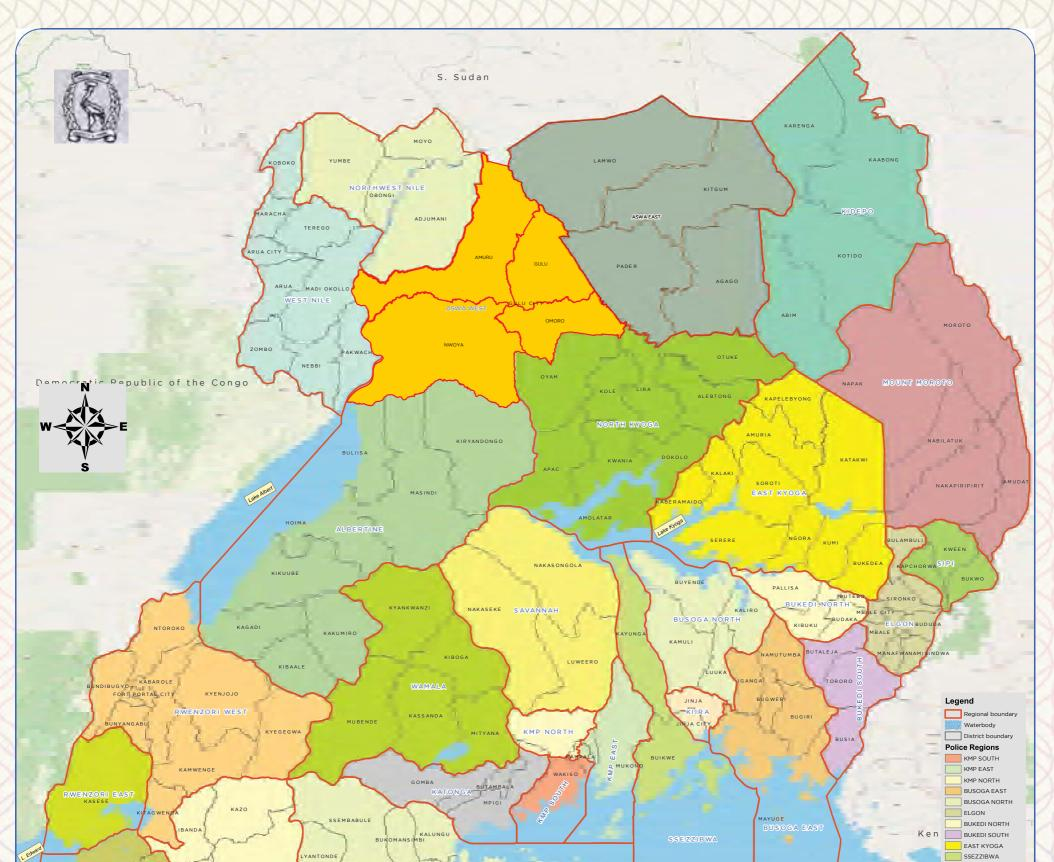
176. Arua Ayivu West

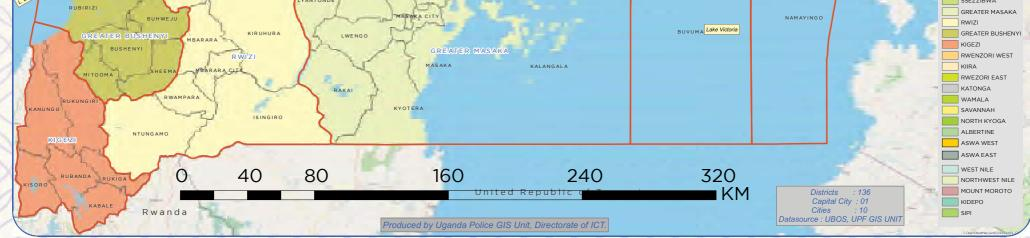
177. Koboko

170. Kyankwanzi

171. Mityana

164. Buikwe 165. Buvuma







## Foreword

It is my pleasure to present the Uganda Police Force Annual Crime Report for 2023 so as to account to the population on how the Uganda Police Force is fulfilling its mandate as stipulated under Article 212 of the Constitution of the Republic of Uganda.



In 2023, we note that there was a **1.5%** decrease in the number of crimes reported to Police from **231,653** cases reported in 2022 to **228,074** cases. I take this opportunity to express my sincere gratitude to those who were able to lodge their complaints at various stations of the Uganda Police Force in the year 2023. It is these reported complaints that enable us compile Annual Crime Reports.

Relatedly, the force has focused on strengthening discipline and adherence to human rights by introducing disciplinary courts in all districts across the country. The introduction of disciplinary courts marks a significant milestone for the Uganda Police Force. These courts aim at enforcing discipline within the force, ensuring that officers adhere to professional standards and human rights. For instance, out of **933** complaints of human rights violations by the police, **794** were thoroughly investigated.

Additionally, the force has been committed to improving the conditions in detention facilities. The remodeling of ten facilities in various districts, including Panyadoli, Kiryandongo, Paidha, Maracha, Yumbe, Atiak, and Kololo, has led to the elimination of the soil bucket system, providing **68%** coverage of waterborne toilets.

Also, the police, in coordination with sister security agencies such as the UPDF, Prisons, SFC, JIC (CMI, ISO, CI, and ESO), JATT, combated various forms of crime. These joint initiatives have resulted in the reduction of gun-related crimes, illegal firearms and ammunition proliferation, terrorism, gang activities, marine crimes, housebreaking, burglaries, acid attacks, motor vehicle thefts, and cattle raids in Karamoja and neighboring

#### districts, among others.

Our success has been due to the hard work of the police in coordination with sister security agencies, the reorganisation of the CID (Criminal Investigations Directorate), improved detection and investigation methods, and the establishment of a proactive network of credible intelligence. Furthermore, our strategic partnerships with the community, including the involvement of other intelligence components have greatly contributed to disrupting and dismantling criminal elements targeting our country.



I therefore express my gratitude to H.E. The President of Uganda, **Retired Gen. Yoweri Kaguta Museveni** for his guidance and enduring support to the Force. I also thank the Minister of Internal Affairs Maj. Gen. (Rtd) Kahinda Otafire and his entire team at the Ministry Headquarters for their stewardship throughout the year.

Despite considerable challenges faced and violent acts by groups like ADF, the Uganda Police Force has remained dedicated to its mission. The force has also worked extensively on resolving cases related to domestic violence, land conflicts, armed robberies, and attacks on schools, thereby bringing justice to those affected. Besides, one of the key unresolved cases of the assassination of Joan Kagezi was resolved.

Furthermore, I commend the increased cooperation of Police with the Office of the DPP, the Judiciary, and other partners within the criminal justice system. This collaboration has resulted in notable convictions in cases involving child sacrifice, human trafficking and violent murders among others.

The Uganda Police Force is proud of the achievements made in 2023, including the implementation of the sub-county policing model in Greater Masaka, the establishment of call response centers, and the expansion of motorcycle squads. These initiatives have contributed to a more visible and effective police presence across the country.

As we focus on future policing, there are critical areas that the institution must address. These include among others;

- 1. Improving the general welfare of the personnel.
- 2. Conducting specialized trainings.
- 3. Carrying out more recruitments to address the Police Population ratio
- 4. Digitalizing the Human Resource Management system as well as improving scientific innovations in investigations to counter emerging crimes such as cyber, environmental, terrorism and trafficking in persons.

As I conclude, I thank the Director CID and all those involved in organizing this occasion. With the above remarks, I take this singular honor to launch the Uganda Police Force

# Annual Crime Report for 2023

J.M OKOTH-OCHOLA (ESQ) INSPECTOR GENERAL OF POLICE



## **Quick Facts & Figures**





**94,535** Cases under inquiry



48,632 Cases not Detected/NPW



84,907 Cases Taken to Court











DPP/RSA







**14,681** Domestic Violence



**14,846** Sex-related Offences







19,004

Average number of cases reported to Police every month



Out of every **100,000** people, **501** were victims of crime

Detective case load 1:39





Population Projection by mid-2023

**45,562,000** People





## **Fire & Rescue Services**



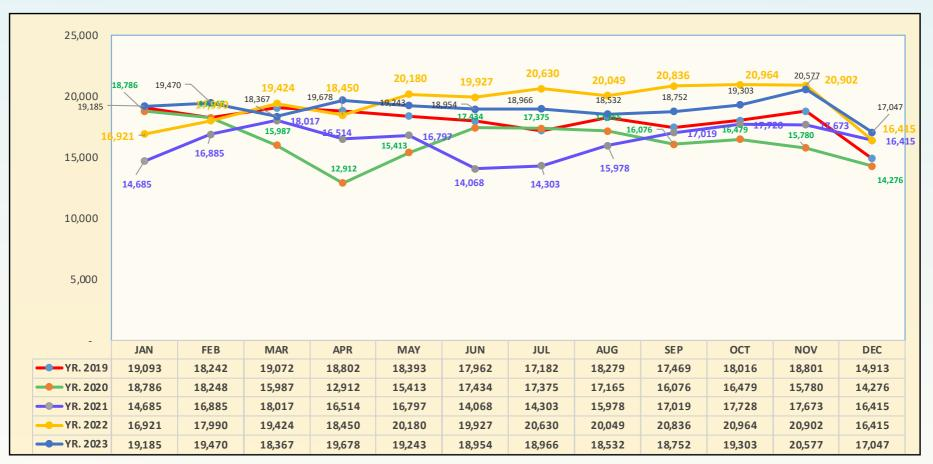






## **Executive Summary**

In 2023, there was a **1.5%** decrease in the volume of crimes reported to Police from **231,653** cases registered in 2022 to **228,074** cases.



#### Summary comparison of General Crimes reported between 2019 – 2023

Out of the total cases reported to Police countrywide, **84,907** cases were taken to Court, **48,632** cases were not proceeded with, while **94,535** cases are still under inquiry. Out of the cases taken to Court, **27,125** cases secured convictions, **843** cases were acquitted, **10,096** cases were dismissed while **46,843** cases are still pending in Court.

#### Summary comparison of General Crimes reported between 2019 – 2023

S/No.	Crime Categories	No. of Cases Reported						
5/110.	Chine Categories	2023	2022	2021	2020	2019		
1	Thefts	65,901	61,508	43,583	41,950	5 5,704		
2	Assault	29,884	32,041	29,317	30,712	3 1,895		
4	Sex-related Offences	14,846	14,693	16,373	16,144	1 5,638		
3	Domestic Violence	14,681	17,698	17,533	17,664	13,639		
5	Breakings	14,543	13,826	10,148	10,113	1 2,919		
7	Economic & Corruption Crimes	12,924	13,202	11,023	10,089	1 3,328		
6	Child-related Offences	10,741	13,489	8,681	9,225	1 0,596		
8	Threatening Violence	10,591	10,345	10,408	10,844	11,592		
9	Criminal Trespass	8,436	8,418	7,636	7,505	7,920		
10	Malicious Damage to Property	8,043	7,838	6,980	7,370	7,541		

MANDA POLICE FORCE UGANDA POLICE FORCE UGANDA

THE UGANDA POLICE FORCE

ANNUAL CRIME REPORT 2023 • 24

SANDA POLICE FORCE UGANDA POLICE FORCE UGANDA



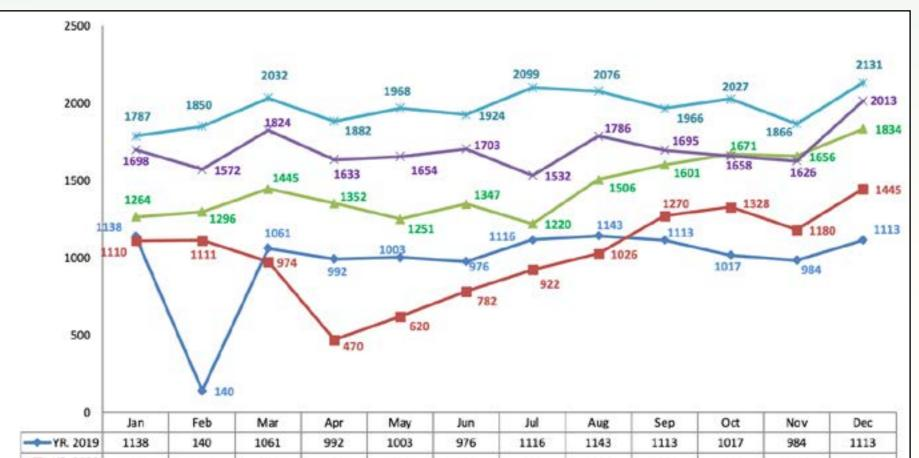


#### **TRAFFIC AND ROAD SAFETY**

There was a **15.5%** increase in common offences registered by the Directorate of Traffic and Road Safety countrywide from **456,993** cases registered in 2022 to **528,025** cases in 2023.

Road Traffic Crashes increased in 2023 as compared to 2022 with **23,608** crashes reported to Police, out of which **4,179** were fatal, **12,487** were serious and **6,942** were minor. The number of fatal crashes increased by 30% to **4,179** in 2023 from **3,210** in 2022. The number of serious crashes increased to **12,487** in 2023 from **8,860** in 2022. The number of minor crashes increased to **6,942** in 2023 from **4,577** in 2022.

#### Road Traffic Crashes Comparison (2019 – 2023)



	1110	1111	974	470	620	782	922	1026	1270	1328	1180	1445
	1264	1295	1445	1352	1251	1347	1220	1506	1601	1671	1656	1834
	1698	1572	1824	1633	1654	1703	1532	1786	1695	1658	1626	2013
YR. 2023	1787	1850	2032	1882	1968	1924	2099	2076	1966	2027	1866	2131

#### FIRE AND RESCUE SERVICES

There was a **9%** reduction in the number of fires reported from **1,258** in 2022 to **1,144** in 2023. Out of these, **189** were minor and handled before arrival while **15** were false calls. **47.2%** fires were reported between 0600hrs and 1200hrs while **52.8%** were reported between 0001hrs to 0600hrs. Majority of fires (**233**) were registered in residential buildings while **226** fires were registered on makeshift structures. School fires reduced by 23.1% from **65** cases in 2022 to **50** cases in 2023.



**THE UGANDA POLICE FORCE** 

PROTECT & SERVE #ACR2023


GANDA POLICE FORCE UGANDA POLICE FORCE UGANDA

## Part A



Crime Analysis

01





Traffic & Road Safety O3



Fire & Rescue

04

## **CRIME OVERVIEW**

### **1.1.INTRODUCTION**

In 2023, there was a 1.5% decrease in the volume of crimes reported to Police from 231,653 cases registered in 2022 to 228,074 cases. 52.4% (119,511) of all crimes were committed in urban centres, 40.5% (92,370) in rural areas while 7.1% (16,193) were committed along the highways. Out of the total cases reported to the Police countrywide, 84,907 cases were taken to Court, 48,632 cases were not proceeded with, while 94,535 cases are still under inquiry.

ANNUAL CRIME REPORT 2023 • 26



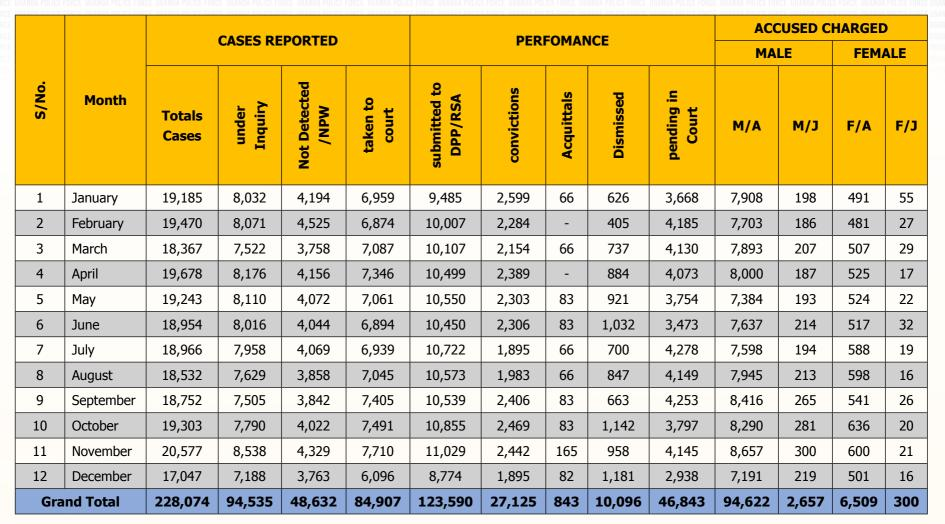
Out of the cases taken to Court, **27,125** cases secured convictions, **843** cases were acquitted, **10,096** cases were dismissed while **46,843** cases are still pending in Court. Adult, **837** Male Juveniles, **93** Female Juveniles) were convicted and sentenced to serve in various prisons countrywide for the offences they committed, while **57,971** suspects were still awaiting trial by Courts of Law.

Resulting out of the total cases reported to Police, **104,088** suspects (i.e., **94,622** Male Adults, **6,509** Female Adults, **2,657** Male Juveniles and **300** Female Juveniles) were arrested and charged to Court. Out of whom, **33,919** (**31,118** Male Adult, **1,871** Female

In 2023, a total of **231,601** persons (**139,939** Male Adults, **60,279** Female Adults, **9,010** Male Juveniles, **22,373** Female Juveniles) were victims of crimes as shown in the following table;

ANNUAL CRIME REPORT 2023 • 27





#### TABLE 1: MONTHLY CRIME STATISTICAL SUMMARY (JANUARY – DECEMBER 2023)

#### **1.1.1. CASE BACKLOG MANAGEMENT**

In 2022, a number of cases reported to police were still under investigations (**136,499** cases) which eventually turned into case backlog. Investigation of these cases continued in various police stations and their status changed by the end of 2023 as shown in the table below;

			REPORTE	D CASES			PERF	OMAN	MANCE PERSONS TAKEN TO					
				q							AC	CUSED C	HARGED	)
S/No.	REGION	Totals		scte		pa SA	Suo	<u>s</u>	p	. <b>=</b>	Ma	le	Ferr	nale
s/		Cases	Under Inquiry	Not Detected / NPW	Taken to court	Submitted toDPP/RS/	Convictions	Acquittals	Dismissed	Pending Court	Adult	Juven.	Adult	Juven.
1	January	16,921	7,485	4,311	5,125	7,686	1,577	22	721	2,804	5,487	183	378	29
2	February	17,990	7,770	4,307	5,914	8,774	1,908	22	761	3,222	6,379	208	457	21
3	March	19,424	8,473	4,761	6,189	9,367	1,779	45	561	3,805	6,440	223	509	15
4	April	18,450	8,200	4,542	5,708	8,523	1,681	67	401	3,560	6,108	154	448	15
5	Мау	20,180	8,431	4,607	7,142	9,946	2,243	112	1,362	3,426	8,317	241	525	16
6	June	19,927	8,431	4,560	6,937	9,674	2,098	45	601	4,193	7,417	253	501	39
7	July	20,630	8,688	4,943	6,999	10,140	2,189	134	521	4,155	7,832	195	505	17

#### TABLE 2: UPDATED MONTHLY STATUS ON CASE BACKLOG FROM 2022

	Grand Total	231,653	98,130	54,532	78,991	113,991	24,958	870	8,531	44,632	87,409	2,524	5,963	279
1	2 December	16,180	6,809	3,627	5,744	8,275	1,723	-	320	3,701	6,228	123	398	14
1	November	20,102	8,283	4,647	7,172	10,441	2,328	112	921	3,812	8,467	212	537	13
1	October	20,964	8,602	4,739	7,623	10,882	2,513	67	681	4,362	8,568	227	598	14
9	September	20,836	8,720	4,709	7,407	10,235	2,501	67	841	3,998	8,486	230	609	46
8	August	20,049	8,237	4,779	7,032	10,048	2,419	178	841	3,594	7,681	274	497	40

SANDA POLICE FORCE UGANDA POLICE FORCE UGANDA

THE UGANDA POLICE FORCE

ANNUAL CRIME REPORT 2023 • 28

PROTECT & SERVE #ACR2023

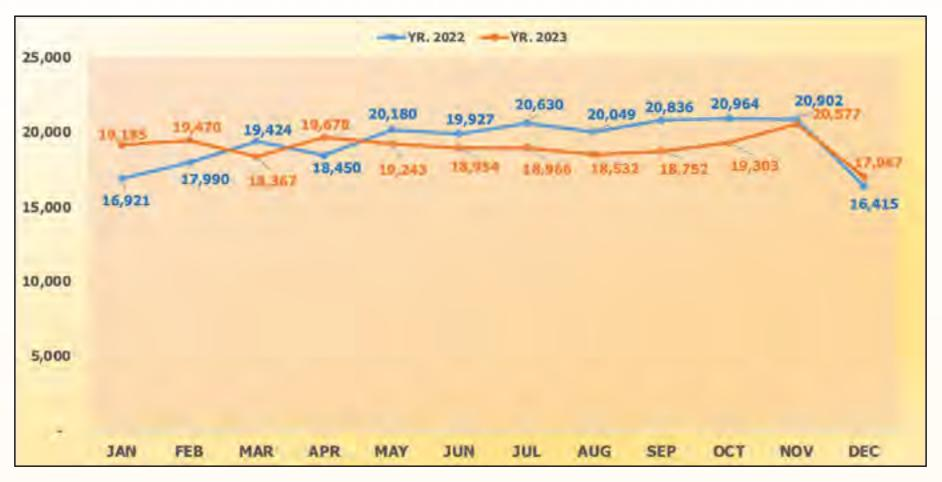
GANDA POLICE FORCE UGANDA POLICE FORCE UGANDA





#### 1.1.2. MONTHLY CRIME DISTRIBUTION (JANUARY - DECEMBER 2023)

On average, a total of **19,006** cases were reported to Police per month as illustrated in the figure below; **FIGURE 1: MONTHLY CRIME COMPARISON (JANUARY – DECEMBER 2023/2022)** 



#### 1.1.3. CASES SUBMITTED TO RSA/DPP

Out of the total cases reported to Police, **123,590** cases were submitted to RSA/DPP for perusal and legal advice as shown in the figure below;

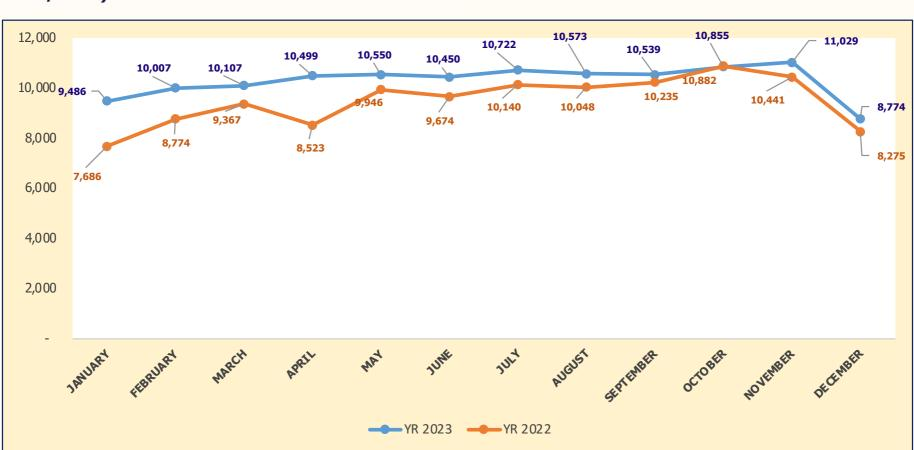


FIGURE 2: MONTHLY CRIME COMPARISON OF CASES SUBMITTED TO RSA/DPP (JANUARY– DECEMBER 2023/2022)

# INTERPORTE USANDA POLICE FORCE USANDA POLICE F

ANNUAL CRIME REPORT 2023 • 29

**THE UGANDA POLICE FORCE** 

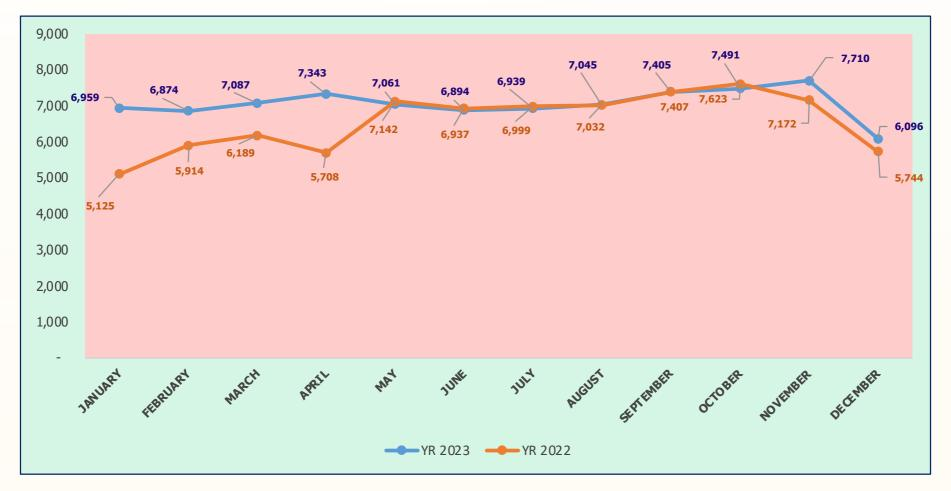
ANDA POLICE FORCE UGANDA P





#### 1.1.4. CASES TAKEN TO COURT (JANUARY - DECEMBER 2023)

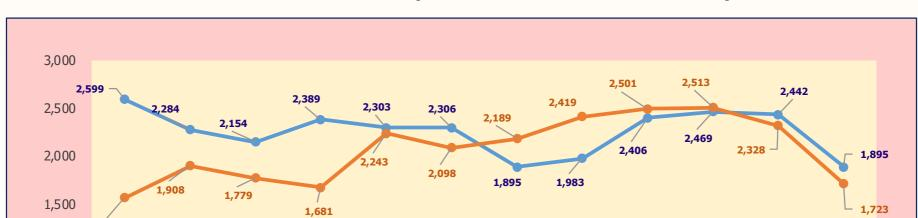
There has been an increase in the number of cases taken to Court in 2023. For instance, the month of November registered the highest number of cases taken to Court (**7,710** cases), followed by October with **7,491** cases taken to Court, September with **7,405** cases taken to Court and April with **7,346** cases as shown in the figure below;




#### FIGURE 3: CASES TAKEN TO COURT (JANUARY – DECEMBER 2023/2022)

#### 1.1.5. CONVICTIONS SECURED (JANUARY - DECEMBER 2023)

There has been a general increase in convictions secured from January to December 2023. That is, January 2023 secured the highest convictions (**2,599** convictions), October with **2,469** convictions and September with **2,406** Convictions as shown in the figure below;



#### FIGURE 4: MONTHLY CONVICTIONS SECURED (JANUARY – DECEMBER 2023/2022)



UGANDA POLICE FORCE UGANDA POLICE FORCE





#### a. Regional performance

Out of the 29 Policing Regions in Uganda, North Kyoga registered the highest number of cases (**17,995**), followed by Rwizi with **16,987** cases, KMP North with **15,920** cases, KMP South with **15,348** cases and Albertine with **12,548** cases as shown in the table below;

#### **TABLE 3: CRIMES BY REGION**

	DECTONE			TOTAL CASES				
S/No.	REGIONS	2023	2022	2021	2020	2019		
1	North Kyoga	17,995	17,605	11,485	9,901	13,343		
2	Rwizi	16,987	14,204	12,130	12,117	13,527		
3	KMP North	15,920	16,691	12,304	11,748	11,777		
4	KMP South	15,348	14,492	10,001	9,536	12,559		
5	Albertine	12,548	13,544	11,186	10,431	9,890		
6	Greater Masaka	11,717	11,967	11,192	10,086	11,789		
7	KMP East	11,561	10,490	8,029	8,387	9,640		
8	Rwenzori West	9,584	8,792	7,966	9,079	8,642		
9	East Kyoga	9,532	9,388	9,851	9,494	9,516		
10	Aswa	8,976	9,396	9,880	9,616	11,172		
11	Elgon	8,637	8,166	7,631	7,472	8,939		
12	West Nile	7,608	7,533	6,960	8,476	8,758		
13	Sipi	7,432	6,548	3,962	6,996	5,385		
14	Busoga East	7,399	7,303	5,786	6,074	6,546		
15	Savannah	7,206	7,126	5,279	4,245	5928		
16	Kigezi	6,729	6,043	6,173	7,337	8,011		
17	Wamala	6,640	5,954	5,193	5,190	5,650		
18	Busoga North	6,208	7,438	6,593	5,501	7,075		
19	Greater Bushenyi	5,159	5,544	5,256	6,145	7,254		
20	Sezibwa	5,024	6,212	4,975	5,037	5,647		
21	Bukedi South	4,761	5,278	4,087	4,888	9,786		
22	Kiira	4,241	4,277	3,011	3,214	3,465		
23	Mt Moroto	4,084	5,301	5,598	4,184	4,159		
24	North West Nile	4,061	4,498	3,923	3,621	3,341		
25	Rwenzori East	3,629	3,162	2,977	1,847	3017		
26	Katonga	3,434	6,205	5,664	7,147	5,585		
27	Bukedi North	3,116	4,522	4,528	4,668	-		
28	Kidepo	1,832	2,492	2,299	2,094	2,658		
29	C.I.D Headquarters	706	1,482	2,162	1,400	2,165		

GRAND TOTALS	228,074	231,653	196,081	195,931	215,224
--------------	---------	---------	---------	---------	---------

#### **b.** Districts/Divisional Performance

Out of the **185** Police Divisions/Central Police Stations, Katwe registered the highest number of cases (**4,291** cases), followed by Luwero Police Station with **4,111** cases, Lira City Police Station with **3,571** cases, Rwampara Police Station with **3,526** cases and Old Kampala Police Division with **3,200** cases, among others as shown in the following table;

ANNUAL CRIME REPORT 2023 • 31

THE UGANDA POLICE FORCE

GANDA POLICE FORCE UGANDA POLICE FORCE UGANDA





C/NO	DISTRICTS / DIVISIONS	TOTAL CASES							
S/NO.	DISTRICTS/DIVISIONS	2023	2022	2021	2020	2019			
1	Katwe	4,291	3,938	2,396	2,797	4,559			
2	Luwero	4,111	3,902	2,880	1,976	2,815			
3	Lira City East	3,571	1,579	2,021	1,557	4,256			
4	Rwampara	3,526	1,901	1,595	1,206	383			
5	Old Kampala	3,200	4,314	2,694	3,262	3,157			
6	Mukono	3,114	2,761	2,356	2,386	2,951			
7	Ntungamo	2,759	2,474	2,235	2,284	2,494			
8	Kasangati	2,689	2,667	1,831	1,767	2,022			
9	Kawempe	2,684	2,656	2,394	2,051	2,068			
10	Yumbe	2,661	1,422	1,559	1,295	1,399			
11	CPS Kampala	2,650	2,521	2,015	1,630	2,076			
12	Kapchorwa	2,644	2,449	1,588	3,213	2,699			
13	Bukwo	2,597	2,742	1,231	1,068	1,105			
14	Jinja	2,567	2,460	1,764	1,964	2,297			
15	Jinja Road	2,520	1,891	1,429	1,379	1,781			

#### **TABLE 4: THE 15 LEADING DIVISIONS/STATIONS IN CRIME**

#### **1.1.6. DISTRIBUTION OF LEADING CRIME CATEGORY**

Thefts of all kinds (General) registered the highest number of cases (**31,262** cases), followed by Common Assault with **23,822** cases, Domestic Violence with **14,681** cases, obtaining by False Pretences with **10,709** cases, Threatening Violence with **10,591** cases, Defilements with **8,925** cases, Cattle Stealing with **8,442** cases as shown in the table below;

#### CASES S/NO **CRIME CATEGORY** 2023 2022 2021 2020 2019 31,262 28,419 19,026 19,290 26,999 1 Thefts of all Kinds (General) 2 **Common Assault** 23,822 26,124 23,167 24,799 25,698 14,681 17,698 17,533 17,664 13,639 3 Domestic Violence 10,709 8,634 8,069 10,598 4 Obtaining by False Pretences 10,652 5 **Threatening Violence** 10,591 10,345 10,408 10,844 11,592 6 8,925 Defilement 8,960 10,653 10,413 10,489 7 6,586 Cattle Stealing 8,442 7,975 6,810 7,665 **Criminal Trespass** 8,436 8,418 7,636 7,505 7,920 8 9 Malicious Damage to Property 8,043 7,838 6,980 7,370 7,541

#### TABLE 5: THE 18 LEADING CRIMES BY CATEGORY

10	Thefts of Cash	7,886	7,498	5,435	4,819	6,479
11	Thefts of Mobile Phones	7,407	6,936	4,143	4,043	5,630
12	Burglaries	6,619	6,570	4,822	4,991	6,381
14	Theft of Motorcycles	6,065	5,675	4,308	3,507	4,249
15	Aggravated Assault(General)	6,030	5,900	6,141	5,911	6,155
13	Simple Robbery(General)	4,745	4,338	3,319	3,548	4,428
16	Child Neglect	4,730	6,505	4,961	4,785	6,202
17	Aggravated Defilement	3,846	3,620	3,783	3,721	3,124
18	House Breakings	3,329	3,174	2,129	2,041	3,156

THE UGANDA POLICE FORCE

ANNUAL CRIME REPORT 2023 • 32

GANDA POLICE FORCE UGANDA POLICE FORCE UGANDA





## 1.2.CRIME TREND 1.2.1. ANNUAL CRIME TREND

There has been a general downward trend in the crimes registered in the country from 2017 to 2023. This has been due to deliberate efforts by the Uganda Police Force (UPF) in conjunction with other sister security agencies as shown in the figure below;



#### FIGURE 5: ANNUAL CRIME TREND (2017 - 2023)

#### 1.2.2. ANNUAL CRIME TREND BY CRIME CATEGORY (2019-2023)

There has been a spatial distribution of crimes by category since 2019 to 2023 as broken down in the table below;

S/No	Crimo Cotogorios	No. of Cases Reported							
S/No.	Crime Categories	2023	2022	2021	2020	2019			
1	Thefts	65,901	61,508	43,583	41,950	55,704			
2	Assault	29,884	32,041	29,317	30,712	31,895			
4	Sex-related Offences	14,846	14,693	16,373	16,144	15,638			
3	Domestic Violence	14,681	17,698	17,533	17,664	13,639			
5	Breakings	14,543	13,826	10,148	10,113	12,919			
7	Economic Crimes	12,924	13,202	11,023	10,089	13,328			
6	Child-related Offences	10,741	13,489	8,681	9,225	10,596			
8	Threatening Violence	10,591	10,345	10,408	10,844	11,592			
9	Criminal Trespass	8,436	8,418	7,636	7,505	7,920			
10	Malicious Damage to Property	8,043	7,838	6,980	7,370	7,541			
11	Robberies	7,768	6,854	5,275	5,302	6,761			
12	Homicide	4,248	4,043	3,912	4,460	4,718			
13	Narcotics	2,113	2,797	1,668	1,714	2,750			

#### TABLE 6: CRIME TREND BY CATEGORY FOR SELECTED CRIMES (2019-2023)

VIDA POLICE FORCE UGANDA P

ANNUAL CRIME REPORT 2023 • 33

THE UGANDA POLICE FORCE

ANDA POLICE FORCE UGANDA P

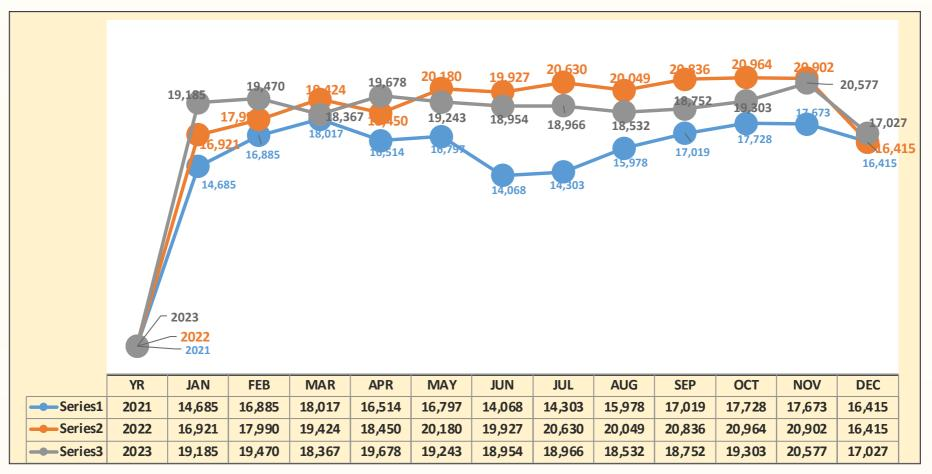


S/No.	Crime Cotogoriae	No. of Cases Reported						
	Crime Categories	2023	2022	2021	2020	2019		
14	Arson (General)	1,792	1,747	1,803	1,614	1,614		
15	Escape from Lawful Custody	1,072	988	751	813	1,329		
16	Land-related Cases	289	561	332	264	269		
17	Political/ Media Offences	125	140	797	1033	169		
18	Terrorism	26	15	21	2	10		

#### **1.2.3. MONTHLY CRIME TREND (2021 – 2023)**

On average, **19,004** cases were reported to Police every month in the year 2023.





#### **1.2.4. CRIME RATE IN 2023**

According to UBOS, the population projection by mid-2022 was estimated at **45,562,000** people, thereby giving a crime rate of:



45,562,000

## This means that, out of every 100,000 people, 501 were victims of crime.

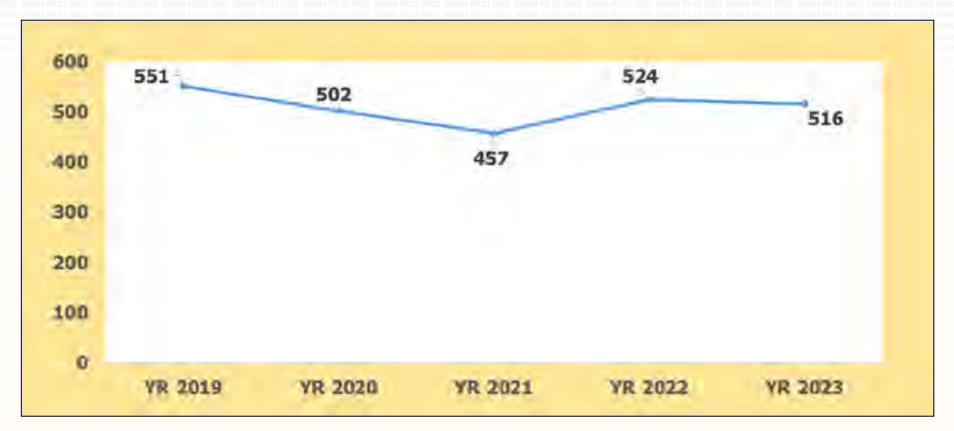


PROTECT & SERVE #ACR2023





#### FIGURE 7: COMPARISON OF CRIME RATE 2019 - 2023



#### **1.3.ANALYSIS OF SPECIFIC CRIMES**

#### 1.3.1. THEFTS

By the end of 2023, **65,901** cases registered at Police (representing **28.9%** of the total reported cases) were due to Theft as compared to **61,508** cases reported in 2022, giving a **7.1%** increase of Theft cases registered countrywide. Theft cases were mainly motivated by economic gains.

#### **COMPARISON OF THEFT CASES FROM 2019 TO 2023**

There has been a general increase in cases of Theft from **55,704** cases reported to Police in 2019 to **65,901** cases registered in 2023 as shown in the figure below;



#### FIGURE 8: COMPARISON OF THEFT CASES FROM 2019 TO 2023

20,000						
10,000						
÷.	YR. 2019	YR: 2020	YR. 2021	YR. 2022	YR. 2023	

By the end of 2023, out of the total Theft cases reported to Police, **32,559** cases were taken to Court, **1,539** cases were not proceeded with, while **22,805** cases are still under inquiry. **43,015** cases were submitted to DPP/RSA for perusal and legal guidance. Out of the **32,559** cases taken to Court, **11,828** cases secured convictions, **293** cases were acquitted, **4,275** cases were dismissed while **16,181** cases are still pending in Court.

ANNUAL CRIME REPORT 2023 • 35

**THE UGANDA POLICE FORCE** 

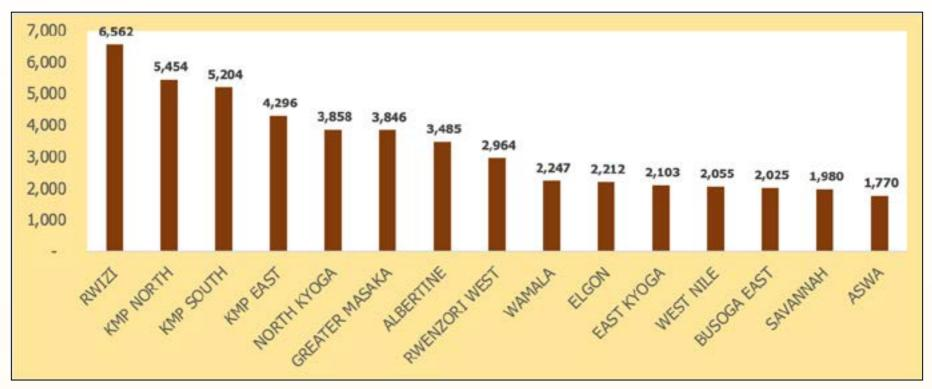
SANDA POLICE FORCE UGANDA POLICE FORCE UGANDA



## PROTECT & SERVE #ACR2023

#### a. Regional Performance

Rwizi registered the highest number of Theft cases (**6,562** cases), followed by KMP North with **5,454** cases and KMP South with **5,204** cases as shown in the figure below;



#### FIGURE 9: REGIONS WITH HIGHEST NUMBER OF THEFT CASES

#### b. District/Divisional Performance

The highest number of Theft cases were registered in Rwampara (**1,512** cases), followed by Katwe Division with **1,358** cases and Old Kampala Division with **1,213** cases as shown in the table below;

S/No.	Crime Categories	No. of Cases Reported							
<b>3/110</b> .		2023	2022	2021	2020	2019			
1	Rwampara	1,512	719	422	294	84			
2	Katwe	1,358	149	669	645	1,189			
4	Old Kampala	1,213	1,326	817	785	889			
3	Mukono	1,152	1,059	803	798	1,060			
5	Luwero	1,131	985	723	514	918			
6	Jinja Road	997	690	521	468	745			
7	Kawempe	983	850	659	607	701			
8	Ntungamo	967	787	542	490	639			
9	CPS Kampala	967	925	811	642	816			
10	Lira City East	901	491	506	405	1,123			
11	Kasangati	870	820	366	437	574			

#### TABLE 7: DISTRICT/DIVISIONS WITH HIGHEST NUMBER OF THEFT CASES

12	Isingiro	868	686	406	293	458
13	Kira Road	861	872	548	677	756
14	Kira Division	856	852	478	401	602
15	Kabalagala	854	750	459	478	778

INDA POLICE FORCE UGANDA P

THE UGANDA POLICE FORCE

ANNUAL CRIME REPORT 2023 • 36

IGANDA POLICE FORCE UGANDA POLICE FORCE UGANDA



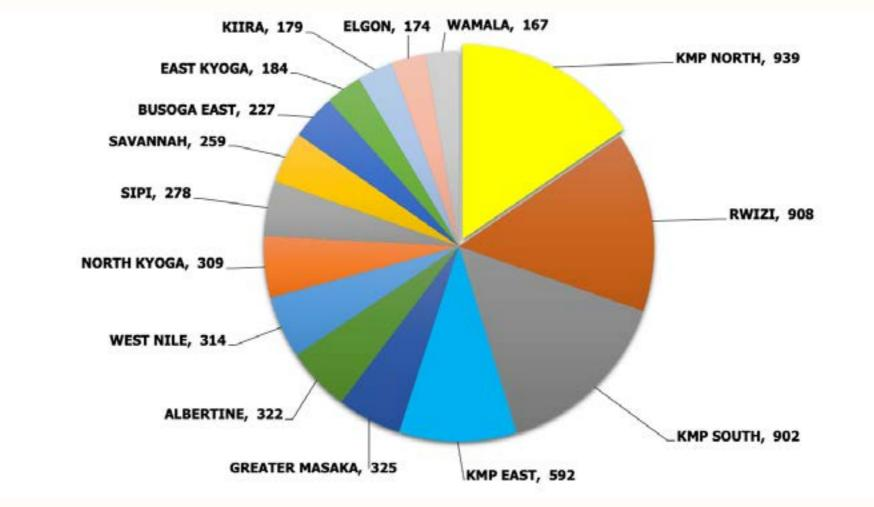


# **1.3.1.1. THEFT OF MOBILE PHONES**

A total of **7,407** cases of Mobile Phone Thefts were reported to Police in 2023 compared to **6,936** cases reported in 2022, giving a **6.8%** increase in Mobile Phone Thefts. Most of these cases occurred as a result of snatching from unsuspicious members of the public.

### a. Regional Performance

KMP North registered the highest number of Mobile Phone Thefts (**939** cases), followed by Rwizi with **908** cases, KMP South with **902** cases, KMP East with **592** cases and Greater Masaka with **325** cases as shown in the figure below;



### FIGURE 10: LEADING REGIONS IN THEFTS OF MOBILE PHONES

### b. District/Divisional Performance

Rwampara registered the highest number of Mobile Phone Thefts (**555** cases), followed by Old Kampala with **283** cases, Katwe with **248** cases, CPS Kampala with **201** cases and Kawempe with **179** cases as shown in the table below;

S/No.	Districts/Divisions	No. of Cases Reported					
		2023	2022	2021	2020		
1	Rwampara	555	254	14	03		
2	Old Kampala	283	268	148	144		
4	Katwe	248	243	119	118		
3	CPS Kampala	201	189	173	131		
5	Kawempe	179	169	144	103		
7	Luwero	177	94	69	37		
6	Kabalagala	158	127	92	79		
8	Nansana	155	149	77	77		

ANDA POLICE FORCE UGANDA P

ANNUAL CRIME REPORT 2023 • 37

THE UGANDA POLICE FORCE



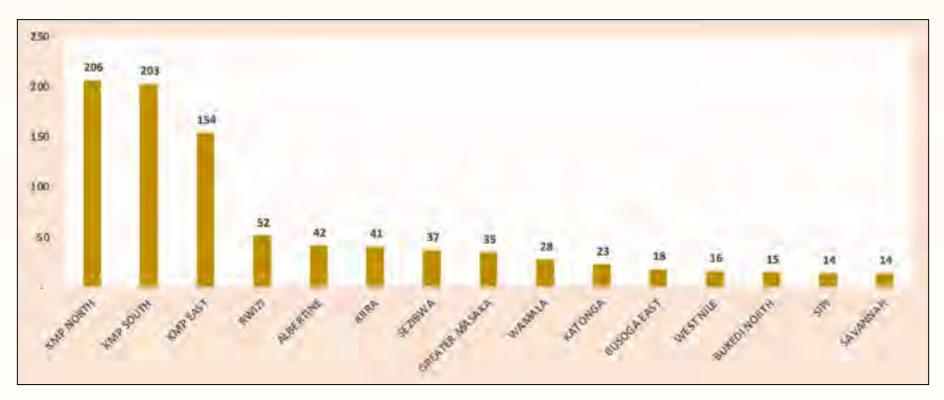
S/No.	Districts/Divisions	No. of Cases Reported					
		2023	2022	2021	2020		
9	Kira Road	150	138	79	141		
10	Mukono	147	160	27	78		
11	Jinja Road	147	148	96	74		
12	Jinja	137	62	49	71		
13	Bukwo	135	136	125	06		
14	Mbarara	134	116	92	87		
15	Arua	149	117	82	175		

# **1.3.1.2. THEFT OF MOTOR VEHICLES**

A total of **1,011** cases of Theft of Motor Vehicles were reported to Police in 2023 compared to **1,091** cases reported in 2022, giving a **7.3%** decrease in Theft of Motor Vehicles in the year. A total of **12,023** Motor Vehicles were reported stolen, out of which, **5,982** were recovered, **1,376** were found abandoned, while **4,665** were not recovered.

### a. Regional Performance

KMP North registered the highest number of Motor Vehicles Thefts (**206** cases), followed by KMP South with **203** cases, KMP East with **154** cases, Rwizi with **52** cases and Sezibwa with **41** cases as shown in the figure below;



### FIGURE 11: REGIONS WITH HIGHEST NUMBER OF THEFTS OF MOTOR VEHICLE

## **b.** District/Divisional Performance

The highest number of Thefts of Motor Vehicles were registered in Katwe Police Division with **70** cases, followed by Jinja Road Police Divisions with **58** cases, Kasangati with **43** cases, Old Kampala with **41** cases, Kawempe with **38** cases, CPS Kampala Police Division with **35** cases among others.

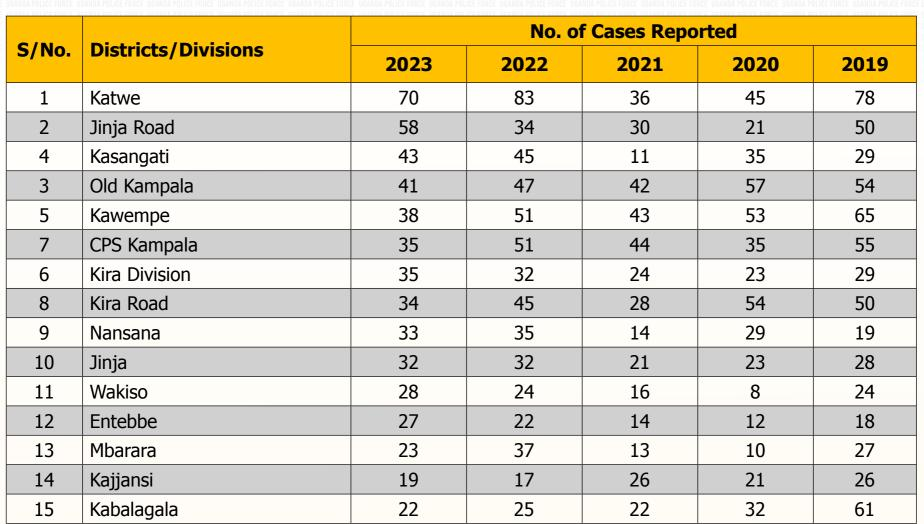
INANDA POLICE FORCE UGANDA POLICE FORCE UGANDA

THE UGANDA POLICE FORCE

ANNUAL CRIME REPORT 2023 • 38

PROTECT & SERVE #ACR2023





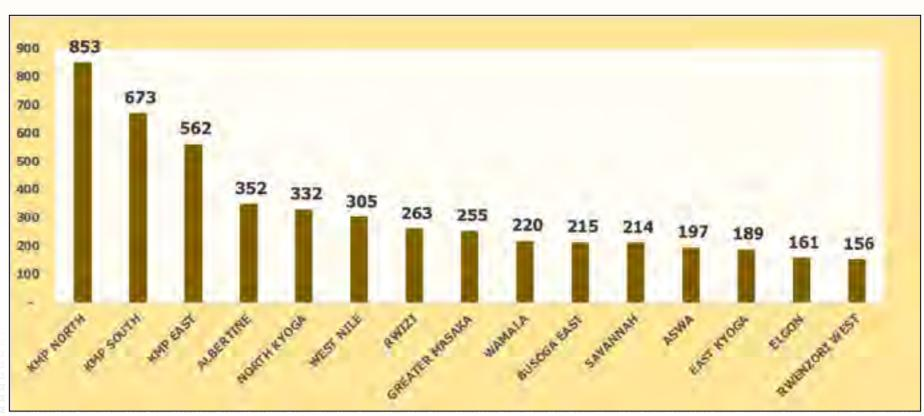
### TABLE 9: DISTRICT/DIVISION WITH HIGHEST NUMBER OF THEFTS OF MOTOR VEHICLES

# **1.3.1.3. THEFT OF MOTORCYCLES**

A total of **6,065** cases of Theft of Motorcycles were reported to Police in the period under review compared to **5,675** cases reported in 2022, giving an increase of **6.9%** Motorcycle Thefts in the whole year. A total of **6,962** Motorcycles were reported stolen, out of which, **3,363** were recovered, **786** were found abandoned, while **2,813** were not recovered.

### a. Regional Performance

KMP North registered the highest number of Motorcycle Thefts (**853** cases), followed by KMP South with **673** cases, KMP East with **562** cases, Albertine with **352** cases, North Kyoga with **332** cases and West Nile with **305** cases as shown in the figure below;



### FIGURE 12: REGIONS LEADING IN THEFT OF MOTORCYCLES

IGANDA POLICE FORCE UGANDA POL

**THE UGANDA POLICE FORCE** 

PROTECT & SERVE #ACR2023

ANNUAL CRIME REPORT 2023 • 39





Katwe Police Division registered the highest number of Motorcycle Thefts in 2023 (**220** cases), followed by Kawempe Police Division with **205** cases, Kira Road with **160** cases, Wakiso with **157** cases and Nansana Police Division with **154** cases.

S/No.	Districts/Divisions	No. of Cases Reported						
		2023	2022	2021	2020	2019		
1	Katwe	220	83	91	92	119		
2	Kawempe	205	51	131	102	76		
4	Kira Road	160	45	55	59	74		
3	Wakiso	157	24	83	52	42		
5	Nansana	154	35	118	126	50		
7	Old Kampala	147	47	149	84	85		
6	Mukono	143	35	99	93	83		
8	Arua	141	89	80	71	172		
9	Kabalagala	128	25	44	34	70		
10	Jinja Road	124	34	40	39	51		
11	Luwero	120	31	87	48	58		
12	Nsangi	117	35	73	55	57		
13	Kasangati	116	45	48	53	50		
14	Kira Division	113	32	55	26	51		
15	Lira City East	99	73	94	62	132		

## TABLE 10: DISTRICT/DIVISION LEADING IN THEFT OF MOTORCYCLES

# **1.3.1.4. CATTLE STEALING**

A total of **8,442** cases of Cattle Stealing were reported to the Police countrywide in the period under review compared to **7,975** cases reported in 2022, showing an increase of Cattle Thefts by **5.9%**.

# TABLE 11: CATTLE STEALING

S/No	Type of Cattle	No. Stolen	Recovered	Not Recovered
1	Cattle	5,813	3,739	3,838
2	Goat	6,438	2,877	4,010
3	Sheep	1,040	362	592
4	Donkey	36	18	21
5	Pig	1,207	608	674
	τοται	14 534	7 604	9 135

IVIAL			J,133
	-	•	-

### a. Regional Performance

Rwizi region registered the highest number of Cattle Stealing in 2023 (**946** cases), followed by East Kyoga with **612** cases, North Kyoga with **556** cases and Albertine with **575** cases as shown in the figure below;

GANDA POLICE FORCE UGANDA POLICE FORCE UGANDA

THE UGANDA POLICE FORCE

ANNUAL CRIME REPORT 2023 • 40





#### 1,000 RHRI CLST KYOOS NOST THE RUNK OR WEST WARNED WARNED SHARE BUSOS WEST HOLE BUSON STRIPLE NOROTO DE

# FIGURE 13: REGIONS LEADING IN CATTLE STEALING

## b. District/Divisional Performance

Kiruhura District registered the highest number of Cattle Stealing in 2023 (**181** cases), followed by Sembabule with **179** cases, Yumbe and Isingiro with **165** cases each, Nakasongola and Kazo with **163** cases each among others.

S/No.	Districts/Divisions		No. of Cases Reported							
		2023	2022	2021	2020	2019				
1	Kiruhura	181	202	137	195	387				
2	Sembabule	179	113	124	115	157				
3	Yumbe	165	127	152	108	148				
4	Isingiro	165	151	138	113	98				
5	Kazo	163	149	94	119	157				
6	Nakasongola	163	161	113	111	162				
7	Tororo	162	128	118	90	158				
8	Bukedea	134	83	58	53	57				
9	Kumi	128	120	67	69	82				
10	Ntungamo	126	162	112	101	97				
11	Kyenjojo	116	126	138	209	108				
12	Mubende	113	71	71	62	73				
13	Nakaseke	113	101	90	88	135				
14	Kagadi	112	119	110	101	115				
15	Gomba	98	106	150	173	116				

### TABLE 12: DISTRICT/DIVISION LEADING IN CATTLE STEALING

HIGH VALUE FORCE UGANDA POLICE FORCE UGANDA PO

ANNUAL CRIME REPORT 2023 • 41

THE UGANDA POLICE FORCE



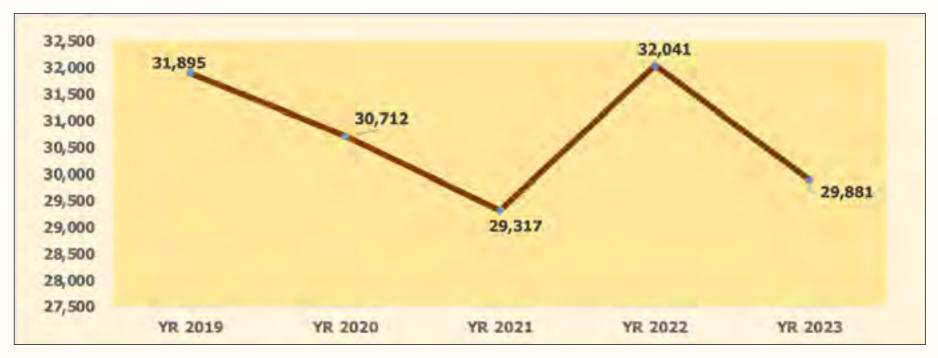


# 1.3.2. ASSAULT

By the end of 2023, **29,881** cases (representing a **13.1%** of the total reported cases in the year) were due to Assault as compared to **32,041** cases reported in 2022 giving **6.7%** decrease of Assault cases registered countrywide.

# **COMPARISON OF ASSAULT CASES REGISTERED FROM 2019 TO 2023**

There has been a general decrease in cases of Assault registered from **32,041** cases in 2022 to **29,881** cases in 2023 as shown in the figure below;



### FIGURE 14: COMPARISON OF ASSAULT CASES REGISTERED FROM 2019 TO 2023

By the end of 2023, out of the total cases of Assault (**29,881** cases) reported to Police, **7,861** cases were taken to Court, **7,059** were not proceeded with, while **14,961** cases are still under inquiry. **12,310** cases were submitted to DPP/RSA for perusal and legal guidance. Out of the **7,861** cases taken to Court, **2,578** cases secured convictions, **72** cases were acquitted, **864** cases were dismissed while **4,344** cases are still pending in Court.

S/No.	Categories of Assault	No. of Cases Reported					
		2023	2022	2021	2020	2019	
2	Aggravated Assault (General)	6,059	5,917	6,150	5,913	6,197	
3	Common Assault	23,822	26,124	23,167	24,799	25,698	
	Total	29,881	32,041	29,317	30,712	31,895	

# **TABLE 13: BREAKDOWN OF ASSAULT CASES**

# 1.3.2.4.1. COMMON ASSAULT

A total of **23,822** cases of Common Assault were reported to Police in 2023 compared to **26,124** cases reported in 2022, hence a decrease in Common Assault cases by **9.7%**. Cases of Assault are mainly associated with drugs and substance abuse, alcoholism, violence in homes, land wrangles and gambling among other reasons. By the end of 2023, **4,989** cases of Common Assault were taken to Court, out of which, **1,636** cases secured convictions, **49** case was acquitted, **550** cases were dismissed while **2,752** cases are still pending in Court.

a. Regional Performance

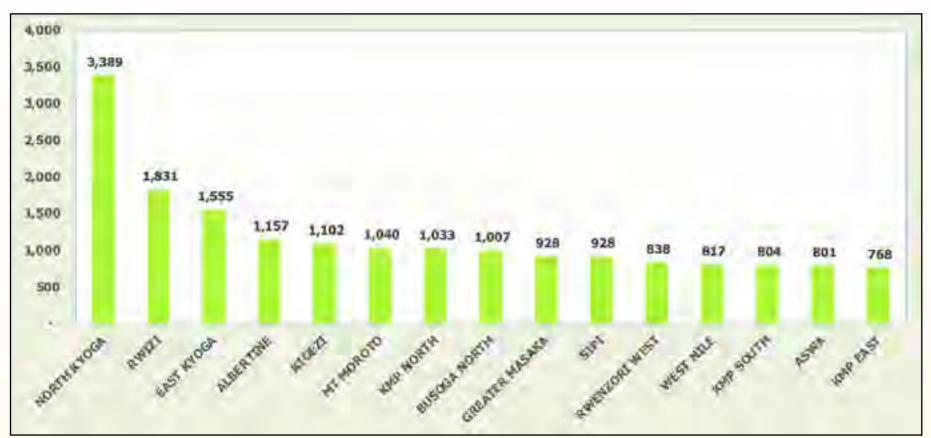
**THE UGANDA POLICE FORCE** 

ANNUAL CRIME REPORT 2023 • 42





North Kyoga registered the highest number of cases of Common Assault in 2023 with **3,389** cases, followed by Rwizi with **1,831** cases, East Kyoga with **1,555** cases and Albertine with **1,157** cases among other regions as shown in the figure below;



### FIGURE 15: REGIONS LEADING IN COMMON ASSAULT

## b. District/Divisional Performance

Lira City East Division registered the highest number of cases of Common Assault in 2023 (**613** cases), followed by Buyende with **525** cases, Alebatong with **521** cases and Rwampara with **514** cases as shown in the table below;

C/Ne	Districts (Divisions	No. of Cases Reported					
S/No.	Districts/Divisions	2023	2022	2021	2020	2019	
1	Lira City East	613	141	209	-	-	
2	Buyende	525	449	558	66	526	
3	Alebtong	521	623	297	206	108	
4	Rwampara	514	304	305	205	66	
5	Yumbe	511	289	214	181	111	
6	Otuke	435	470	455	474	413	
7	Lira	423	477	209	179	421	
8	Bukwo	392	572	179	155	236	
9	Ntungamo	361	310	289	394	318	
10	Kween	354	194	232	614	280	
11	Kapelebyong	350	78	320	309	377	
12	Арас	349	443	57	63	42	
13	Kabale	336	321	287	288	261	
14	Ngora	317	320	301	389	490	
15	Kakira	312	288	90	134	41	

## TABLE 14: DISTRICT/DIVISION WITH HIGHEST NUMBER OF COMMON ASSAULT

INTRA POLICE FORCE UGANDA POLICE FORCE UGANDA

THE UGANDA POLICE FORCE

ANNUAL CRIME REPORT 2023 • 43





# **1.3.3. DOMESTIC VIOLENCE**

A total of **14,681** cases of Domestic Violence were reported to Police in 2023 compared to **17,698** cases reported in 2022 thus giving a **17%** decrease in the volume of Domestic Violence registered countrywide.

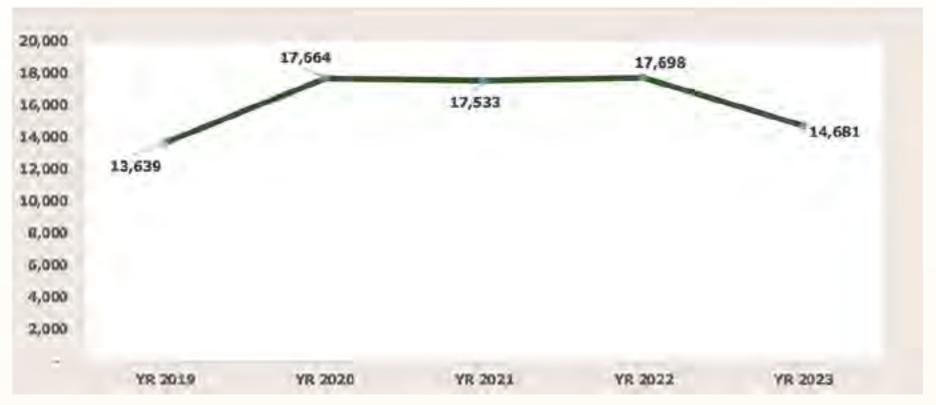


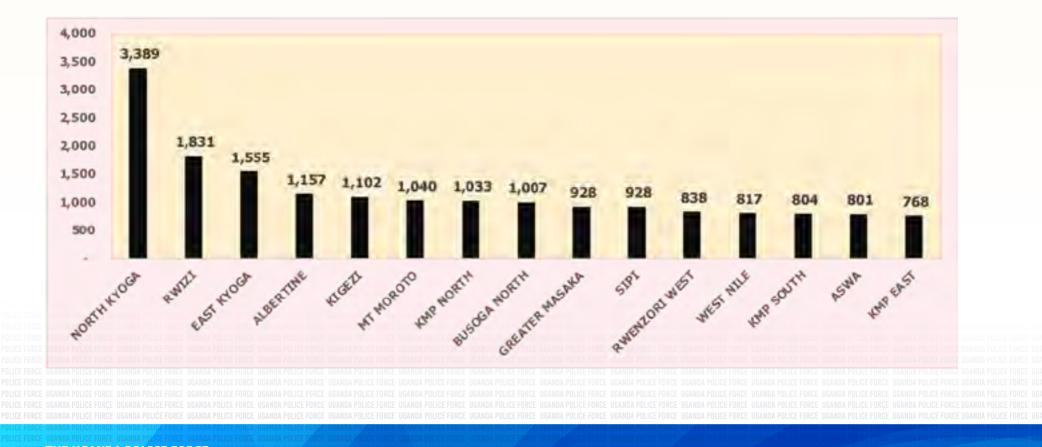
FIGURE 16: COMPARISON OF DOMESTIC VIOLENCE CASES FROM 2019 TO 2023

There has been a general decrease in cases of Domestic Violence registered countrywide from **17,698** cases in 2022 to **14,681** cases in 2023 as shown in the Figure above. Domestic Violence has mainly been caused by; Dispute over family property, Failure to provide for the family, Drug and Alcohol abuse, and Cases of infidelity.

By the end of 2023, **1,520** cases of Domestic Violence were taken to Court, out of which, **423** cases secured convictions, **25** case was acquitted, **183** cases were dismissed while **889** cases are still pending in Court. A total of **15,184** people were victims of Domestic Violence, of whom **3,243** were Male Adults, **10,792** were Female Adults and **505** were Male Juveniles while **644** were Female Juveniles.

# a. Regional Performance

North Kyoga Region registered the highest number of Domestic Violence in 2023 (**1,538** cases), followed Rwenzori West with **1,101** cases, Rwizi with **982** cases and Albertine with **944** cases as shown in the figure below;



# FIGURE 17: REGIONS LEADING IN DOMESTIC VIOLENCE

**THE UGANDA POLICE FORCE** 

44 ANNUAL CRIME REPORT 2023





Luwero Police Station registered the highest number of cases of Domestic Violence in 2023 (**534** cases), followed by Kamwenge with **492** cases, Omoro with **318** cases, Kwania with **307** cases, and Kikuube with **282** cases as shown in the table below;

S/No.	Districts/Divisions	No. of Cases Reported						
		2023	2022	2021	2020	2019		
1	Luwero	534	501	340	114	106		
2	Kamwenge	492	266	442	240	29		
3	Omoro	318	291	479	351	206		
4	Kwania	307	193	57	67	67		
5	Kikuube	282	341	42	47	205		
6	Nakasongola	235	148	82	97	61		
7	Lira City East	230	151	120	37	399		
8	Rwampara	226	104	111	129	7		
9	Mbale - Northern	224	49	110	5	218		
10	Ibanda	222	248	280	247	197		
11	Kween	215	171	120	289	129		
12	Amolatar	212	341	459	298	-		
13	Sembabule	206	270	230	193	364		
14	Tororo	201	294	159	563	306		
15	Amuria	201	181	243	271	375		

## TABLE 15: DISTRICT/DIVISION LEADING IN DOMESTIC VIOLENCE

# **1.3.4. HOMICIDES**

A total of **4,248** cases (representing a **1.9%** of the total reported cases in the year) reported to Police by the end of 2023 were due to homicides, compared to **4,043** cases reported in 2022, giving a **5.1%** increase in Homicide cases registered countrywide. By the end of 2023, out of the total Homicides reported to Police, **1,204** cases were taken to Court, **445** cases were not proceeded with while **2,599** cases are still under inquiry. A total of **4,366** persons were victims of Homicide, out of whom, **3,381** were Male Adults, **599** were Female Adults, **248** were Male Juveniles while **138** were Female Juveniles.

HARDY FOLCE FORCE UGANDA FOLCE F

ANNUAL CRIME REPORT 2023 • 45

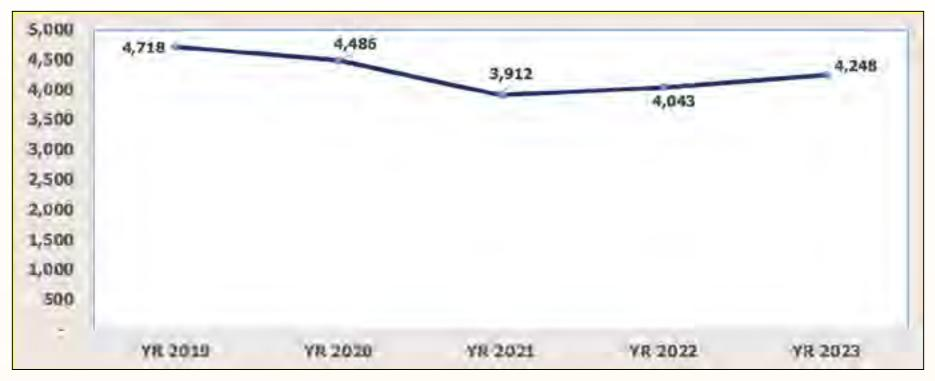
THE UGANDA POLICE FORCE





# **COMPARISON OF HOMICIDE (2019 - 2023)**

Generally, there has been a decreasing trend of Homicide cases registered from 2019 to 2023 as shown in the figure below;



### FIGURE 18: 2019 – 2023 TREND OF HOMICIDES

The motive behind such killings include; land wrangles, infidelity, people taking the law into their hands, family misunderstandings, crime of passion and business rivalry.

# DISTRIBUTION OF HOMICIDES BY CATEGORY FOR THE LAST TWO YEARS

In the last two years, Murders through Assault kept on leading with **1,095** cases registered in 2021, **1,085** cases in 2022 and 1142 cases in 2023, followed by Murder by Mob Action with **759** cases registered in 2021, **953** cases in 2022 and **1,039** cases registered in 2023 among others as shown in the figure below;



### FIGURE 19: COMPARISON OF HOMICIDE CASES FROM 2021 TO 2023





# **PERCENTAGE REPRESENTATION OF MURDER BY CATEGORY 2019 - 2023**

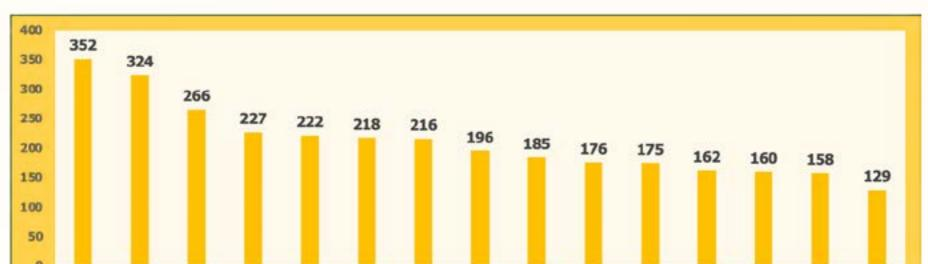
There was a **5%** general increase in the Murders registered by Police countrywide. This was attributed by a **5%** increase in Murder through Assualt, a **9%** increase in Murders by Mob Action and Strangulation, **4%** increase in Murder by Blunt Object, **8%** increase in Murder by Shooting, **15%** increase in Murder by Hacking, 16% increase in Murder by Sturing and a **17%** increase in Ritual Murders as shown in the table below;

S/No.	Crime Category	No. of Cases Reported			
		2021	2022	2023	%ge Change
1	Murder through Assault	1,095	1,085	1,142	5%
2	Murder by Mob Action	759	953	1,039	9%
4	Murder by Strangulation	373	379	414	9%
3	Murder by Blunt Object	393	342	356	4%
5	Murder as a Result of Agg. Domestic Violence	376	297	242	-19%
7	Murder by Shooting	303	279	300	8%
6	Murder by Hacking	206	231	266	15%
8	Murder by Stabbing	215	221	257	16%
9	Murder by Poisoning	89	117	110	-6%
10	Ritual Murders	46	72	84	17%
11	Murder by Arson	57	67	38	-43%
	TOTAL	3,912	4,043	4,248	5%

### TABLE 16: PERCENTAGE REPRESENTATION OF HOMICIDE CASES (2021-2023)

### a. Regional Performance

Rwizi Region registered the highest number of Homicide cases in 2023 (**352** cases), followed by Albertine with **324**, Rwenzori West with **266** cases, and Wamala region with **227** cases as shown in the figure below;



# FIGURE 20: REGIONS WITH THE HIGHEST NUMBER OF HOMICIDE CASES



## b. District/Divisional Performance

Luwero District registered the highest number of Homicide cases in 2023 (**90** cases), followed by Ntungamo Police station with **85** cases, Katwe with **72** cases, Kyenjojo Police station with **68** cases and Mubende with **64** cases among others as shown in the following table;



**THE UGANDA POLICE FORCE** 





S/No.	Districts/Divisions	No. of Cases Reported						
		2023	2022	2021	2020	2019		
1	Luwero	90	58	77	139	70		
2	Ntungamo	85	70	77	81	97		
3	Katwe	72	47	37	161	51		
4	Kyenjojo	68	65	60	68	62		
5	Mubende	64	46	60	57	79		
6	Jinja	61	38	15	73	75		
7	Mukono	60	74	37	182	27		
8	Isingiro	60	61	39	60	64		
9	Mityana	59	40	42	27	43		
10	Kasangati	55	37	29	31	31		
11	Kakumiro	53	58	46	44	41		
12	Masindi	49	34	33	46	54		
13	Kagadi	48	60	44	34	58		
14	Ibanda	48	32	39	33	35		
15	Kikuube	47	45	49	44	30		

## TABLE 17: DISTRICT/DIVISION WITH HIGHEST NUMBER OF HOMICIDE CASES

# 1.3.4.1. MURDER BY ASSAULT

A total of **1,142** cases of Murder as a result of Assault were reported to Police in 2023 compared to **1,085** cases reported in 2022, giving a **5.2%** increase in this crime category. A total of **1,129** persons were assaulted to death, of whom, **874** were Male Adults, **155** were Female Adults, **65** were Male Juveniles and **35** were Female Juveniles.

# a. Regional Performance

Rwizi region registered the highest number of cases of Murder by Assault in 2023 (**142** cases), followed by Albertine with **101** cases, Aswa with **91** cases and Rwenzori West with **82** cases as shown in the figure below;



### FIGURE 21: REGIONS LEADING IN MURDER BY ASSAULT

ANDA POLICE FORCE UGANDA P

**THE UGANDA POLICE FORCE** 

48 ANNUAL CRIME REPORT 2023





Ntungamo District registered the highest number of cases of Murder by Assault in 2023 (**53** cases), followed by Ibanda with **27** cases, Isingiro with **26** cases, Kanungu, Bundibugyo, Kyenjojo and Amuru with **19** cases each as shown in the table below;

TABLE 18: DISTRICT/DIVISION WITH HIGHEST NUMBER OF CASES OF MURDER BY ASSAULT FROM	
2021 - 2023	

C/No	Districts/Divisions	No. of Cases Reported				
S/No.	Districts/ Divisions	2023	2022	2021		
1	Ntungamo	53	43	42		
2	Ibanda	27	12	19		
3	Isingiro	26	15	19		
4	Bundibugyo	19	5	5		
5	Amuru	19	13	14		
6	Kanungu	19	6	5		
7	Kyenjojo	19	30	17		
8	Rukungiri	18	22	25		
9	Mubende	17	26	19		
10	Mukono	16	9	2		
11	Old Kampala	16	9	11		
12	Masindi	16	12	13		
13	Oyam	16	11	14		
14	Mpigi	16	07	12		
15	Kikuube	16	18	11		

# **1.3.4.2. MURDER AS A RESULT OF MOB ACTION**

By the end of 2023, a total of **1,039** cases of Murder by Mob Action were reported to Police compared to **953** cases reported in 2022, giving an increase of **9%** in this crime category. Victims of Mob Action were mainly suspected to have committed the following offences; Theft, Robbery, Murder, Witchcraft, Burglary thereby making suspects take law into their own hands.

### **TABLE 19: CAUSES OF MOB ACTION**

S/No.	Causes of lynching	No. of	No. of persons killed		
5/ NO.		cases	Male	Female	
1	Theft	634	607	42	
2	Robbery	81	54	1	
3	Murder	51	47	-	
4	Witchcraft	18	11	5	
5	Burglary	41	39	-	
6	Any other	214	228	26	
	Total	1,039	985	74	

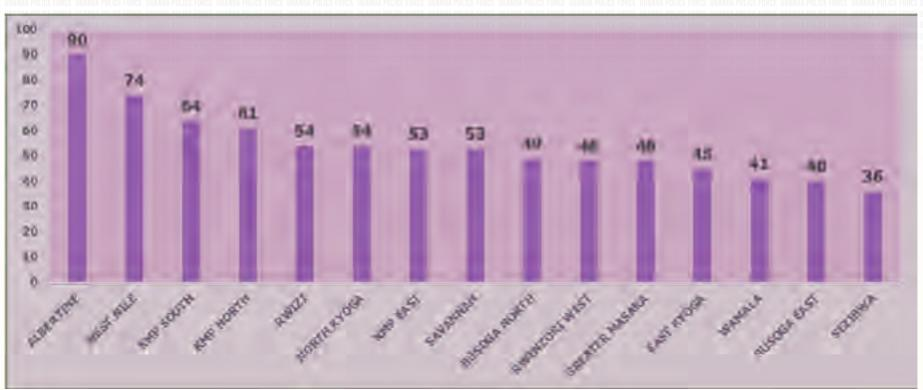
IANDA POLICE FORCE UGANDA POLICE FORCE UGANDA

ANNUAL CRIME REPORT 2023 • 49

THE UGANDA POLICE FORCE







### FIGURE 22: REGIONS LEADING IN MURDER BY MOB ACTION

### a. District/Divisional Performance

By the end of 2023, Luwero District registered the highest number of Murder by Mob Action (**35** cases), followed by Katwe Police Division with **28** cases, Jinja with **23** cases, Kaliro with **22** cases as shown in the table below;

### TABLE 20: DISTRICTS/DIVISIONS LEADING IN MURDER BY MOB ACTION

S/No.	Districts/Divisions		No. d	of Cases Repo	orted	
		2023	2022	2021	2020	2019
1	Luwero	35	18	21	12	19
2	Katwe	28	17	14	11	8
4	Jinja	23	13	10	8	11
3	Kaliro	22	6	7	4	9
5	Kawempe	21	8	15	5	4
7	Masindi	19	9	10	9	3
6	Kira Division	19	9	4	3	1
8	Lira City West	17	11	8	13	11
9	Kayunga	17	11	11	6	9
10	Mukono	17	28	14	5	4
11	Kakumiro	16	19	7	15	7
12	Kyenjojo	16	9	18	9	12
13	Kabalagala	15	12	7	6	6
14	Kamuli	15	17	16	8	10
15	Nsangi	14	15	6	7	7

IANDA POLICE FORCE UGANDA POLICE FORCE UGANDA

THE UGANDA POLICE FORCE

ANNUAL CRIME REPORT 2023 • 50





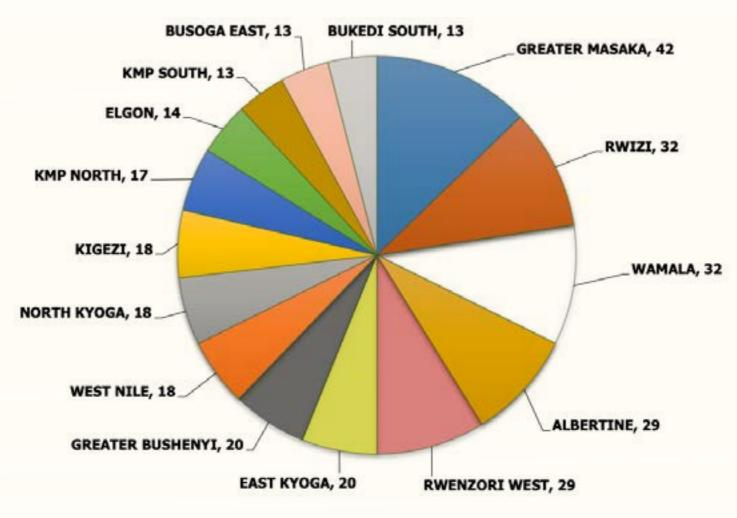
# **1.3.4.3. MURDER BY STRANGULATION**

A total of **414** cases of Murder as a result of Strangulation were reported to the Police countrywide in 2023 compared to **379** cases reported in 2022, giving a **9.2%** increase.

A total of **425** persons were strangled to death in 2023, of whom, **261** were Male Adults, **96** were Female Adults, **35** were Male Juveniles and **33** were Female Juveniles.

### a. Regional Performance

Greater Masaka Region registered the highest number of cases of Murder by Strangulation (**42** cases), followed by Rwizi and Wamala with **32** cases each, Albertine and Rwenzori West with **29** cases each as shown in the figure below;



### FIGURE 23: REGIONS LEADING IN MURDER BY STRANGULATION

### b. District/Divisional Performance

Kyegegwa and Kyankwanzi Police Stations registered the highest number of cases of Murder by Strangulation in 2023 (**13** cases each), followed by Sheema and Mbarara Rural with **12** cases each, Wakiso and Sembabule District with **11** cases each among others as shown in the table below;

### TABLE 21: DISTRICT/DIVISION WITH HIGHEST NUMBER OF CASES OF MURDER BY STRANGULATION

S/No.	Districts/Divisions	No. of Cases Reported			
		2023	2022	2021	
1	Kyegegwa	13	9	11	
2	Kyankwanzi	13	7	5	
3	Sheema	12	6	2	
4	Mbarara Rural	12	7	19	

ANDA POLICE FORCE UGANDA P

ANNUAL CRIME REPORT 2023  $\bullet~51$ 

THE UGANDA POLICE FORCE



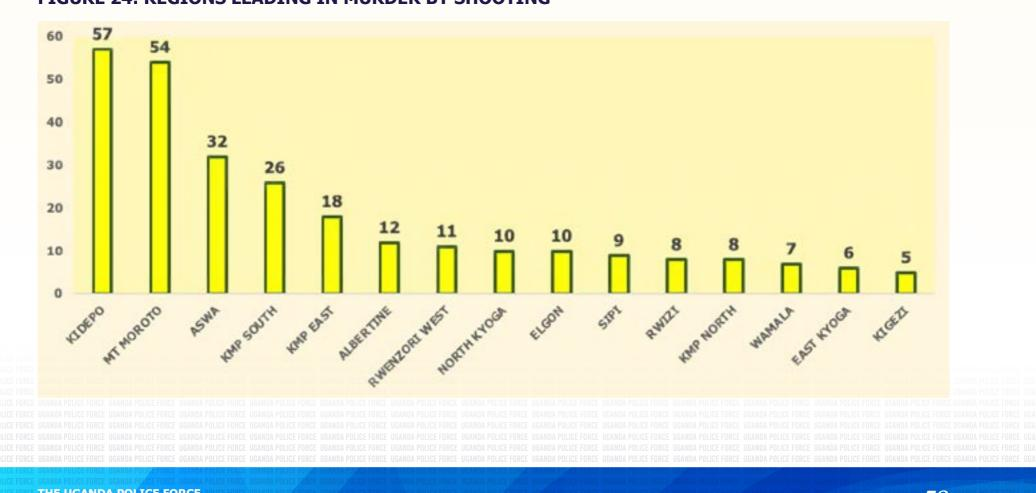
S/No.	Districts/Divisions	Districts/Divisions No. of Cases			
		2023	2022	2021	
5	Sembabule	11	9	2	
6	Wakiso	11	5	2	
7	Lwengo	9	8	13	
8	Bugiri	9	3	1	
9	Busia	8	2	-	
10	Kyotera	8	2	-	
11	Adjumani	8	1	2	
12	Kasanda	7	8	1	
13	Kakumiro	7	6	7	
14	Luwero	7	2	7	
15	Katwe	7	15	2	

# **1.3.4.4. MURDER BY SHOOTING**

A total of **300** cases of Murder by Shooting were reported to the Police countrywide in 2023 compared to **279** cases reported in 2022, giving a 7.5% increase in the reported cases in this category countrywide. Out of the total cases reported, 57 cases were taken to Court, 73 cases were not proceeded with while 170 cases are still under inquiry. A total of 330 persons were shot dead, of whom 298 were Male Adults, 25 were Female Adults **06** Male Juveniles while **01** was a Female Juvenile. By the end of 2023, **81** cases of Murder by Shooting were still pending in Court awaiting trial.

# a. Regional Performance

Kidepo Region registered the highest number of cases of Murder by Shooting in 2023 (57 cases), followed by Mt. Moroto with 54 cases, Aswa with 32 cases, KMP South with 26 cases and KMP East with 18 cases as shown in the figure below;



### FIGURE 24: REGIONS LEADING IN MURDER BY SHOOTING

**THE UGANDA POLICE FORCE** 

52 ANNUAL CRIME REPORT 2023

**PROTECT & SERVE** 





Murder by Shooting were registered highest in Kaabong District with **25** cases, followed by Nakapiripiriti with **23** cases, Kotido with **14** cases, Agago with **12** cases, Moroto, Katwe and Napak with **11** cases each among others as shown in the table below;

S/No.	Districts/Divisions	No. of Cases Reported					
		2023	2022	2021	2020	2019	
1	Kaabong	25	14	22	12	6	
2	Nakapiripirit	23	5	3	-	2	
3	Kotido	14	39	32	19	5	
4	Agago	12	14	-	-	-	
5	Katwe	11	2	3	2	8	
6	Moroto	11	7	15	14	5	
7	Napak	11	29	28	12	3	
8	Karenga	10	8	6	5	1	
9	Mukono	8	3	2	2	4	
10	Abim	8	11	5	6	10	
11	Kitgum	8	2	1	4	-	
12	Masindi	7	3	4	-	2	
13	Bukwo	7		2	1	2	
14	Nabilatuk	7	4	19	4	5	
15	Lamwo	5	3	-	-	-	

# TABLE 22: DISTRICT/DIVISION WITH HIGHEST NUMBER OF CASES OF MURDER BY SHOOTING

# **1.3.4.5. MURDER AS A RESULT OF DOMESTIC VIOLENCE**

A total of **242** cases of Murder as a result of Domestic Violence were reported to the Police countrywide in 2023 compared to **301** cases reported in 2022, giving a **19.6%** decrease. Out of the total cases reported to Police, **122** cases were taken to Court, **16** cases were not proceeded with while **104** cases are still under inquiry. Out of the **122** cases taken to Court, **08** cases secured conviction, **03** cases were dismissed while **111** cases are still pending in Court. A total of **249** persons were killed as a result of Aggravated Domestic Violence of whom **95** were Male Adults, **113** were Female Adults, **27** were Male Juveniles and **14** were Female Juveniles.

## a. Regional Performance

North Kyoga Region registered the highest number of cases of Murder as a result of Domestic Violence in 2023 (**30** cases), followed by Aswa and Rwizi with **28** cases each, Wamala with **19** cases as shown in the figure bellow;

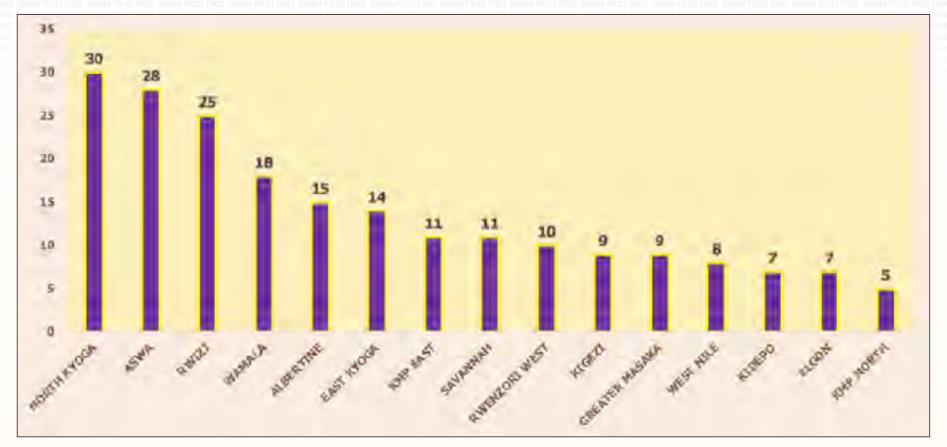
USANDA POLICE FORCE UGANDA POLICE FORCE UGANDA

ANNUAL CRIME REPORT 2023 • 53

**THE UGANDA POLICE FORCE** 



UGANDA POLICE FORCE UGANDA PO



PROTECT & SERVE #ACR2023

### FIGURE 25: REGIONS LEADING IN MURDER BY DOMESTIC VIOLENCE

### b. District/Divisional Performance

Murder as a result of Domestic Violence was registered highest in Ntungamo District in 2023 (**15** cases), followed by Mityana with **11** cases, Pader and Apac with **10** cases, Oyam and Nakaseke with **09** cases each among others as shown in the table below;

	Districts (Divisions		No. of Cases Reported				
S/No	Districts/Divisions	2023	2022	2021	2020	2019	
1	Ntungamo	15	13	13	14	7	
2	Mityana	11	1	4	3	2	
3	Арас	10	6	3	4	4	
4	Pader	10	14	7	3	5	
5	Nakaseke	9	4	-	-	-	
6	Oyam	9	7	12	7	10	
7	Abim	5	5	3	2	2	
8	Nagalama	5	-	-	-	-	
9	Kamwenge	5	8	4	5	11	
10	Isingiro	5	4	7	7	5	
11	Kikuube	4	4	6	8	3	
12	Mukono	4	3	2	27	-	
13	Wakiso	4	1	1	35	-	
14	Ayivu - West	4	-	-	-	-	
15	Kitgum	DLICE FOR E UGANDA POLICE FORCE UGANDA P DLICE FOR E UGANDA POLIC <b>3</b> RCE UGANDA P DLICE FOR E UGANDA POLIC <b>3</b> RCE UGANDA P	6	12	E FORCE UGANDA POLICE FORCE UGAN E FORCE UGANDA <b>T</b> utte Force Ugan E Force Uganda folite Force Ugan	POLICE FORCE 2 IOA POLICE FO	
	GANDA POLICE FORCE UGANDA				EFORCE DOARDA FOLICE FURCE UGAN E FORCE UGANDA POLICE FORCE UGAN E FORCE UGANDA POLICE FORCE UGAN E FORCE UGANDA POLICE FORCE UGAN	UN POLICE FORCE UGANDA POLICE F Da Police Force Uganda Police F	
THE UGANDA POLICE FORCE UGANDA							

# TABLE 23: DISTRICT/DIVISIONS LEADING IN MURDER BY DOMESTIC VIOLENCE





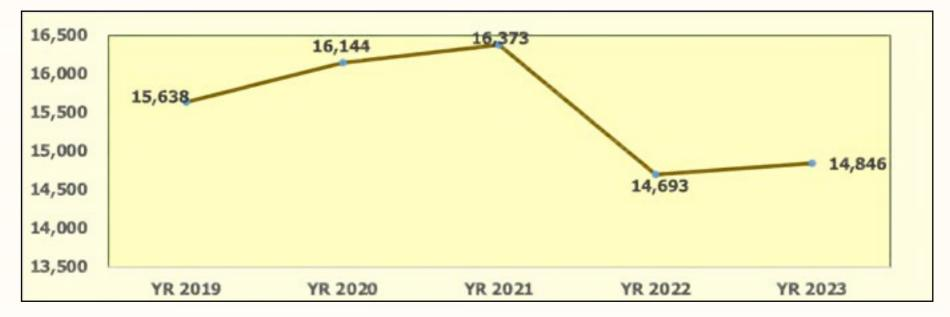
# 1.3.5. SEX-RELATED CRIMES

In 2023, a total of **14,846** Sex-related cases representing **6.5%** of the overall registered crimes in this category countrywide were reported to the Police compared to **14,693** cases reported in 2022 giving a inccrease by **1.4%**.

By the end of 2023, out of **14,846** Sex-related crimes reported to Police **6,395** cases were taken to Court, **2,790** cases were not proceeded with while **5,661** cases are still under inquiry. Out of the total cases taken to Court, **1,015** cases secured convictions, **45** cases were acquitted, **463** cases were dismissed while **4,872** cases are still pending in Court. Out of **15,309** persons that were victims of Sex-related crimes, **13,087** were Female Juveniles, **312** were Male Juveniles, **223** were Male Adults while **1,687** were Female Adults.

# **COMPARISON OF SEX-RELATED CASES FROM 2019 TO 2023**

There has been a slight decrease in cases of Sex-related offences from **14,693** cases in 2022 to **14,846** cases in 2023 as shown in the figure below;



### FIGURE 26: COMPARISON OF SEX-RELATED CASES FROM 2019 TO 2023

# **1.3.5.1. DEFILEMENT IN GENERAL**

A total of **12,771** cases of Defilement were reported to Police in 2023, compared to **12,580** cases reported in 2022, giving an increase by **1.5%** in Defilement cases registered countrywide. Of the cases Defilement reported in 2022, **8,925** cases were Defilement while **3,846** cases were Aggravated Defilement.

Out of the Defilement cases reported in 2023, **5,564** cases were taken to Court, **2,402** cases were not proceeded with while **4,805** cases are still under inquiry. Out of the cases taken to Court, **940** cases secured convictions, **38** cases were acquitted, **414** cases were dismissed and **4,172** cases are still pending in Court. A total of **5,671** suspects of Defilement were arrested and charged to Court, out of whom, **982** were convicted, **56** were acquitted, **400** discharged while **4,233** were still awaiting trial.

## a. Victims of Defilement

A total of **13,144** victims were defiled in 2023, of whom, **12,818** were Female Juveniles and **326** were Male Juveniles.

### **TABLE 24: VICTIMS OF DEFILEMENT BY AGE GROUP**

Age Group	0-8 Years	9-14 Years	15-17 Years
No. of Victims in 2023	1,627	2,837	8,307

ANNUAL CRIME REPORT 2023 • 55

**THE UGANDA POLICE FORCE** 



# The category of 15 – 17 years were mainly victims of Defilement as they were taken advantage of, and others defiled in the process of doing domestic chores like collecting water and firewood especially in the rural areas. In total, **383** children were defiled by suspects who are HIV positive, followed by **97** children defiled by biological parents and **90** children defiled by their guardians as shown in the table below;

# **TABLE 25: CATEGORY OF VICTIMS OF DEFILEMENT**

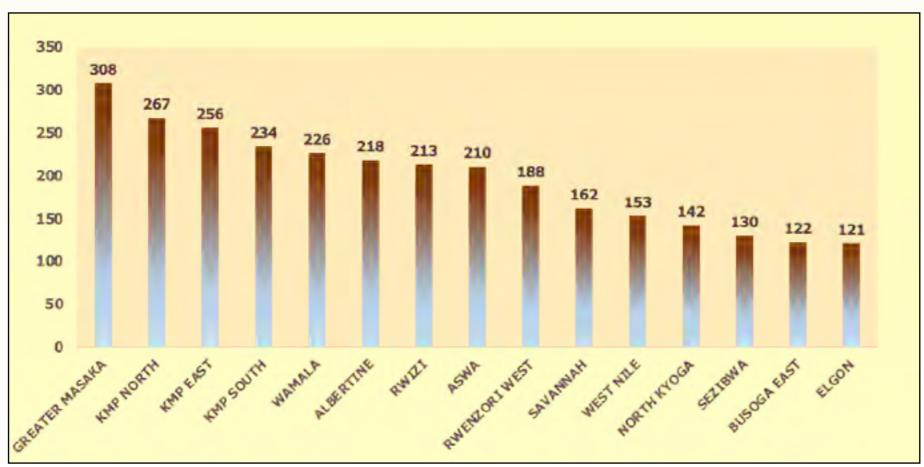
S/no.	Category of Victims	No. of Victims
1	Defiled by Persons who are HIV positive	383
2	Defiled by Guardians	90
3	Defiled by Parents	97
4	Children with Disability	131
5	Defiled by Teachers (Pupils)	142
6	Defiled by Teachers (Students)	69

# **1.3.5.1.1. AGGRAVATED DEFILEMENT**

By the end of 2023, a total of **3,846** cases of Aggravated Defilement were reported to Police compared to **3,620** cases reported in 2022, giving a **6.2%** increase.

# a. Regional Performance

Greater Masaka Region registered the highest number of cases of Aggravated Defilement (**308** cases), followed by KMP North with **267** cases, KMP East with **256** cases, KMP South with **234** cases as shown in the figure below;



### FIGURE 27: REGION LEADING IN AGGRAVATED DEFILEMENT

Regions that registered the lowest number of Aggravated Defilement cases in 2023 included Kidepo with **19** cases followed by Mt. Moroto with **24** cases, Bukedi North with **36** cases, Sipi with **41** cases and Busoga North with **58** cases.

USANDA POLICE FORCE UGANDA POLICE FORCE UGANDA

THE UGANDA POLICE FORCE

56 ANNUAL CRIME REPORT 2023

PROTECT & SERVE #ACR2023





Mukono Police Division registered the highest number of Aggravated Defilement cases in 2023 (**111** cases), followed by Luwero District with **99** cases, Katwe with **91** cases, Mpigi with **75** cases and Mubende with **64** cases as shown in table below;

S/No.	Districts/Divisions	No. of Cases Reported			
		2023	2022	2021	
1	Mukono	111	66	100	
2	Luwero	99	68	76	
3	Katwe	91	83	70	
4	Mpigi	75	46	62	
5	Mubende	64	47	74	
6	Yumbe	63	54	18	
7	Nagalama	61	48	46	
8	Old Kampala	55	38	31	
9	Mityana	49	51	62	
10	Kasanda	48	41	38	
11	Wakiso	46	48	40	
12	Kalungu	45	15	25	
13	Masindi	44	26	34	
14	Nansana	43	53	59	
15	Entebbe	41	30	24	

## TABLE 26: DISTRICT/DIVISION LEADING IN AGGRAVATED DEFILEMENT

# 1.3.5.1.2. DEFILEMENT

In 2023, a total of **8,925** cases of Defilement were reported to Police compared to **8,960** cases reported in 2022, giving a **0.3%** decrease in the Defilement cases registered in the whole year.

### a. Regional Performance

North Kyoga Region registered the highest number of cases of Defilement in 2023 (**825** cases), followed by East Kyoga with **725** cases, Elgon with **699** cases, Albertine with **499** cases, Aswa with **467** cases and KMP North

with **419** cases as shown in the figure below;

INDER POLICE FORCE UGANDA POLICE FORCE UGANDA

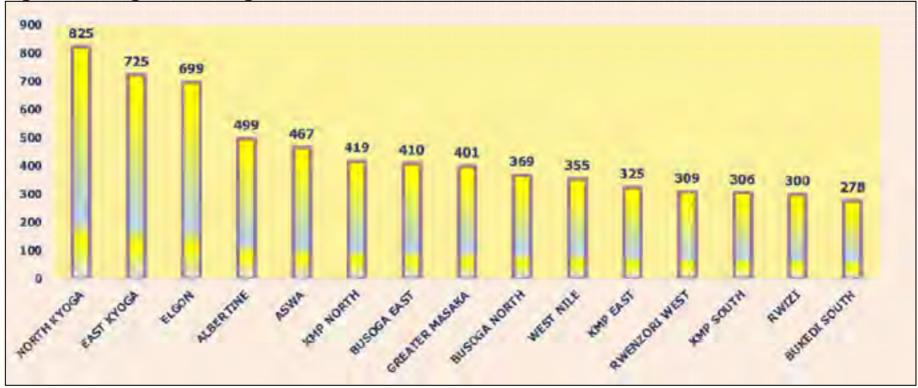
ANNUAL CRIME REPORT 2023 • 57

**THE UGANDA POLICE FORCE** 



PROTECT & SERVE #ACR2023

Figure 23: Regions leading in Defilement



Tororo District registered the highest number of Defilement cases in 2023 (**159** cases), followed by Kiryandongo District with **150** cases, Buyende with **149** cases and Lira City East with **134** cases as shown in the table below;


S/No	Districts/Divisions	No. of Cases Reported				
5/110		2023	2022	2021	2020	2019
1	Tororo	159	126	144	188	190
2	Kiryandongo	150	151	132	185	92
3	Buyende	149	125	196	207	160
4	Lira City East	134	31	141	134	197
5	Bududa	133	142	129	163	143
6	Oyam	132	109	135	119	119
7	Luwero	121	98	136	174	166
8	Namisindwa	119	73	58	73	104
9	Sironko	114	115	112	119	86
10	Kapchorwa	113	99	74	50	137
11	Kamuli	106	174	254	236	274
12	Bukwo	106	63	100	77	52
13	Bugiri	105	94	84	104	134
14	Kawempe	105	83	99	66	110
15	Арас	105	86	43	81	84

# 1.3.5.2. RAPE

A total of **1,577** cases of Rape were reported to Police in 2023 compared to **1,623** cases reported in 2022, giving a decrease of **2.8%**. By the end of 2023, **625** cases of Rape were taken to Court, out of which **30** cases secured convictions, **04** cases were acquitted, **17** were dismissed while **574** cases are still pending in Court. A total of **1,395** Female Adults and **171** Female Juveniles were victims of Rape. **661** suspects of Rape were charged in Court, **31** were convicted, while **610** are still awaiting trial.

THE UGANDA POLICE FORCE

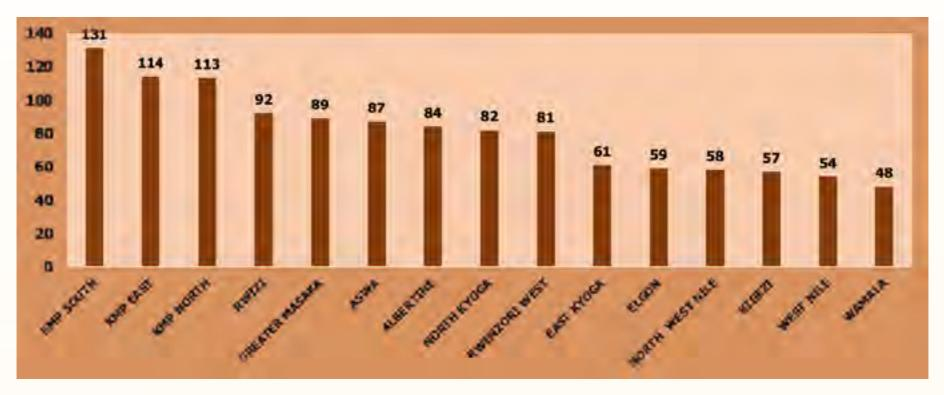
ANNUAL CRIME REPORT 2023 • 58





# a. Regional Performance

KMP South registered the highest number of cases of Rape in 2023 (**140** cases), followed by KMP North with **127** cases, KMP East with **114** cases, Rwizi with **98** cases, Greater Masaka with **93** cases and North Kyoga with **92** cases as shown in Figure 28;



### FIGURE 28: REGIONS LEADING IN RAPE

### b. District/Divisional Performance

Katwe Police Division registered the highest number of Rape cases in 2023 (**52** cases), followed by Yumbe with **34** cases, Kira Division with **29** cases, Tororo with **28** cases, and Mukono with **27** cases as shown in the table below;

S/No	Districts/Divisions	No. of Cases Reported						
S/No		2023	2022	2021	2020	2019		
1	Katwe	52	35	28	23	12		
2	Yumbe	34	16	8	8	15		
3	Kawempe	26	42	38	35	23		
4	Old Kampala	26	20	16	29	18		
5	Tororo	28	32	32	30	24		
6	Kira Road	29	22	27	18	19		
7	Mukono	27	27	41	28	20		

# TABLE 28: DISTRICT/DIVISION LEADING IN RAPE

	8	Nagalama	21	11	3	11	18
	9	Entebbe	22	10	12	14	11
	10	Kira Division	22	33	19	15	29
	11	Kanungu	20	12	6	9	6
	12	Lira City West	18	7	-	-	-
RCE I	13	Kasangati	18	19	12	20	17
IRCE IRCE IRCE	14	Kabalagala	21	28	15	17	22
IRCE U IRCE U IRCE U	GANDA POLICE FORCE GANDA P <b>115</b> FORCE GANDA POLICE FORCE	Kamwenge	iganda police force uganda police Iganda police i 20 uganda police i Iganda police i 20 uganda police i	orce uga <b>13</b> olice for orce ug <b>13</b> olice for	ce uganda police force uganda pol ce uganda polic <b>2</b> drce uganda pol ce uganda polic <b>2</b> drce uganda pol	CE FORCE UGANDA POLICE FORCE UGAN CE FORCE UGANI <mark>ti it</mark> lice force ugan CE FORCE Uganda folice force ugan	DA POLICE FORCE UGANDA POLICE FORCE U Da Police Force <b>15</b> 10a police force u Da Police Force userida police force u

ANNUAL CRIME REPORT 2023 • 59

THE UGANDA POLICE FORCE





# **1.3.5.3. OTHER SEX-RELATED OFFENCES**

The highest offence registered under this category was Indecent Assault with **299** cases, followed by unnatural offences with **160** cases and incest with **39** cases, as shown in the table below;

S/No.	Offences	No. of Cases Reported					
		2023	2022	2021	2020	2019	
1	Indecent Assault	299	355	338	354	340	
2	Incest	39	52	33	58	54	
3	Unnatural Offences	160	83	80	79	103	
	TOTAL	498	490	451	491	497	

## **TABLE 29: COMPARISON OF OTHER SEX-RELATED OFFENCES**

# **1.3.6. BREAKINGS**

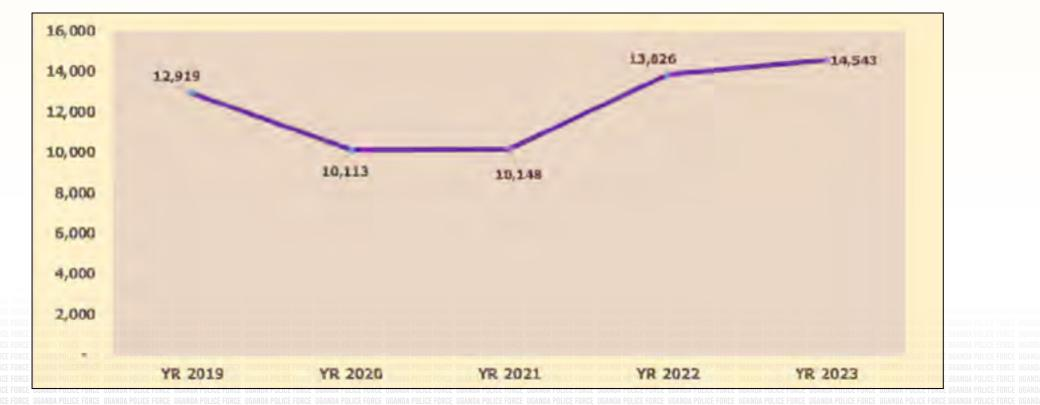
A total of **14,543** cases of Breakings were reported to Police in 2023, representing **6.4%** of all the crimes reported countrywide, compared to **13,826** cases reported in 2022, giving a **5.2%** increase in this crime category. Burglary was registered the highest in this category with **6,619** cases, followed by House Breakings with **3,329** cases and Shop Breakings with **2,303** cases as shown in the table below;

### **TABLE 30: BREAKINGS OFFENCES REPORTED**

S/No.	Offences	No. of Cases Reported					
		2023	2022	2021	2020	2019	
1	Burglaries	6,619	6,570	4,822	4,991	6,381	
2	House Breakings	3,329	3,174	2,129	2,041	3,156	
3	Shop Breakings	2,303	1,990	1,607	1,431	1,672	
4	Office Breakings	417	348	285	359	432	
5	Other Breakings (garage ,etc )	1,875	1,744	1,305	1,291	1,278	
	TOTAL	14,543	13,826	10,148	10,113	12,919	

By the end of 2023, out of the total cases of Breakings reported to Police, **7,846** cases were taken to Court, **2,109** were not proceeded with, while **4,588** cases are still under inquiry. Out of the total cases taken to Court, **2,347** cases secured convictions, **86** cases were acquitted, **1,092** cases were dismissed while **4,321** cases are still pending in Court.

### FIGURE 29: COMPARISON OF CASES OF BREAKINGS FROM 2019 TO 2023



**THE UGANDA POLICE FORCE** 

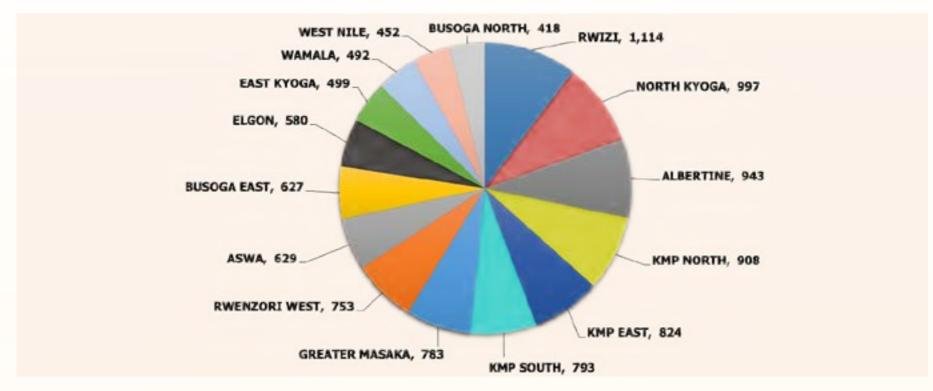
ANNUAL CRIME REPORT 2023 • 60





# a. Regional Performance

Rwizi Region registered the highest number of cases of Breakings with **1,114** cases, followed by North Kyoga with **977** cases, Albertine with **943** cases, KMP North with **908** cases, KMP East with **824**, KMP South with **793** cases and Greater Masaka with **783** cases as shown in the figure below;



### **FIGURE 30: REGIONS LEADING IN BREAKINGS**

# b. District/Divisional Performance

Tororo District registered the highest number of cases of Breakings in 2023 (**244** cases), followed by Isingiro with **229** cases, Katwe with **227** cases, Mukono with **226** cases, Ntungamo with **221** cases as shown in the table below;

### TABLE 31: DISTRICT/DIVISION LEADING IN BREAKINGS

	Districts (Divisions		No. of	Cases Repo	orted	
S/No	Districts/Divisions	2023	2022	2021	2020	2019
1	Tororo	244	239	117	150	182
2	Isingiro	229	184	114	114	136
3	Katwe	227	187	157	89	28
4	Mukono	226	229	177	185	239
5	Ntungamo	221	163	119	156	187
6	Luwero	218	180	98	83	187
7	Kapchorwa	192	107	57	97	110
8	Lira City West	183	144	133	98	289
9	Kira Division	179	159	98	120	123
10	Kasangati	171	150	93	120	177
11	Jinja	168	132	89	105	138
12	Lira City East	168	96	-	-	-
13	Мауиде	168	99	72	76	91
14	Iganga	167	178	126	159	129
15	Oyam	165	117	71	53	62

ANDA POLICE FORCE UGANDA P

ANNUAL CRIME REPORT 2023 • 61

THE UGANDA POLICE FORCE





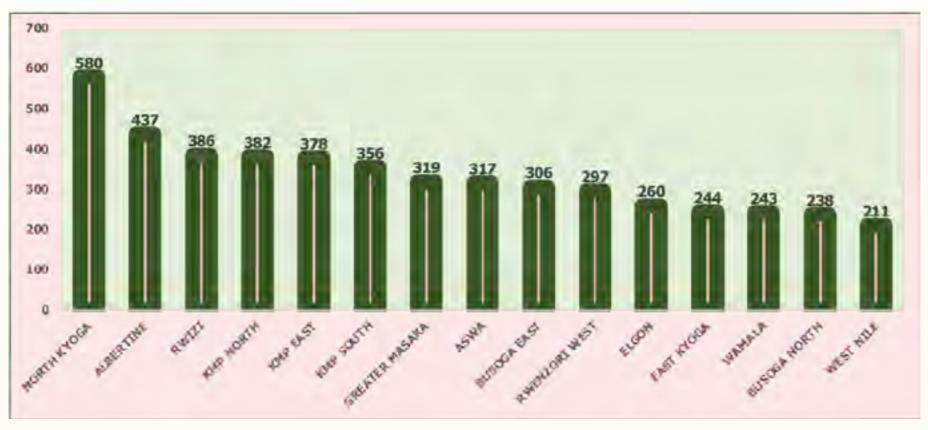
# 1.3.6.1. BURGLARIES

A total of **6,619** cases of Burglaries were reported to Police in 2023 compared to **6,570** cases in 2022, giving a **0.7%** increase in this crime category.

## a. Regional Performance

North Kyoga Region registered the highest number of cases of Burglaries in 2023 (**580** cases) followed by Albertine with **437** cases, Rwizi with **386** cases, KMP North with **382** and KMP East with **378** cases as shown in the figure below;





# b. District/Divisional Performance

Lira City West District registered the highest number of Burglaries in 2023 (**113** cases), followed by Kamuli District with **111** cases, Kapchorwa with **109** cases, Tororo with **104** cases, Luwero **103** cases, Lira City East and Jinja District with **98** cases each as shown in the table below;

S/No	Offences	No. of Cases Reported					
		2023	2022	2021	2020	2019	
1	Lira City West	113	87	-	-	-	
2	Kamuli	111	144	113	118	137	
3	Kapchorwa	109	61	32	50	58	
4	Tororo	104	111	46	80	102	
5	Luwero	103	89	45	35	104	
6	Jinja	98	79	49	55	51	
7	Lira City East	98	42	77	59	189	
8	Kira Division	93	79	31	55	56	
9	Katwe	92	77	56	47	98	
10	Mukono	89	80	85	83	100	
GANDA POLICE FORCE UG Ganda po <b>1:1</b> force ug Ganda police force ug	Oyam	89	62	42	24	37	

# TABLE 32: DISTRICT/DIVISION LEADING IN BURGLARY

UGANDA POLICE FORCE UGANDA POLICE FORCE UGANDA FOLICE FORCE UGANDA POLICE FORCE UGANDA

THE UGANDA POLICE FORCE

ANNUAL CRIME REPORT 2023 62



S/No	Offences	No. of Cases Reported					
		2023	2022	2021	2020	2019	
12	Kiryandongo	88	145	93	76	62	
13	Мауиде	83	52	36	47	58	
14	Isingiro	79	67	39	38	50	
15	Kasangati	76	67	48	60	66	

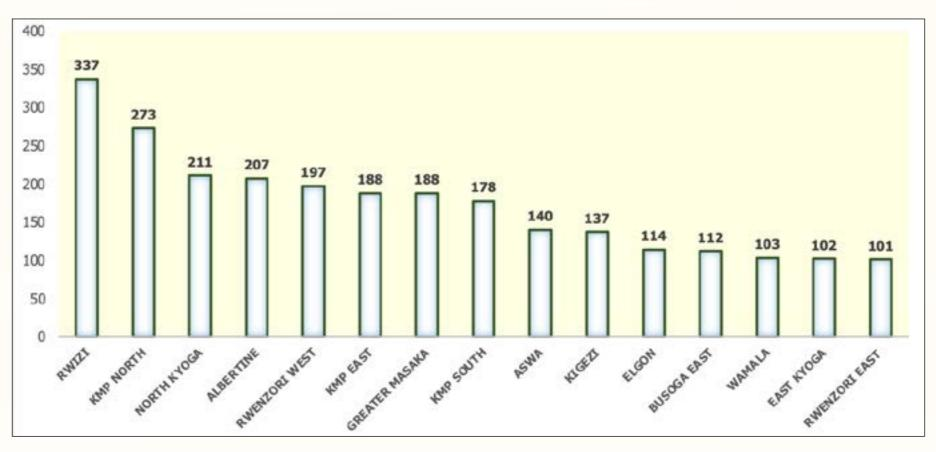
# **1.3.6.2. HOUSE BREAKINGS**

A total of **3,329** cases of House Breakings were reported to Police in 2023 compared to **3,174** cases in 2022, giving a **4.9%** increase in this crime category.

# a. Regional Performance

Rwizi Region registered the highest number of cases of House Breakings in 2023 (**337** cases), followed by KMP North with **273** cases, North Kyoga with **211** cases and Albertine with **207** cases as shown in the figure below;





# b. District/Divisional Performance

Ntungamo District registered the highest number of cases of House Breakings in 2023 (**79** cases), followed by Isingiro district with **71** cases, Mukono and Kasangati with **62** cases each, Wakiso with **61** cases among others as shown in the table below;

### TABLE 33: DISTRICT/DIVISION LEADING IN HOUSE BREAKINGS

S/No.	Districts/ Divisions		No. of Ca	ases Repo	eported		
5/110.	DISTRICTS/ DIVISIONS	2023	2022	2021	2020	2019	
1	Ntungamo	79	52	27	40	62	
2	Isingiro	71	46	37	26	35	
3	Mukono	62	71	38	40	71	
4	Kasangati	62	45	21	33	65	

ANNUAL CRIME REPORT 2023 • 63

**THE UGANDA POLICE FORCE** 

PROTECT & SERVE #ACR2023



S/No	Districts / Divisions	No. of Cases Reported							
S/No.	Districts/ Divisions	2023	2022	2021	2020	2019			
5	Wakiso	61	72	24	25	26			
6	Rwampara	59	20	11	11	6			
7	Luwero	59	48	29	19	44			
8	Katwe	55	52	46	7	48			
9	Nansana	49	47	31	18	28			
10	Kapchorwa	47	33	19	30	38			
11	Kyenjojo	46	46	20	34	67			
12	Kawempe	45	31	35	15	31			
13	Rukungiri	42	37	17	45	56			
14	Oyam	39	26	10	14	10			
15	Nagalama	39	32	19	11	14			

# **1.3.7. ECONOMIC CRIMES**

A total of **12,924** cases of Economic crimes were reported to Police in 2023 compared to **13,207** cases in 2022, giving a **2.1%** decrease in this crime category. Obtaining by False Pretence registered the highest number of cases in this crime category in 2023 (**10,709** cases), followed by forgeries with **868** cases and counterfeiting with **262** cases as shown in the table below;

**TABLE 34: BREAKDOWN OF ECONOMIC CRIMES** 

S/No	Offences	No. of Cases Reported				
		2023	2022	2021	2020	2019
1	Embezzlement	101	128	169	143	194
2	Causing Financial loss	49	55	50	32	62
3	Abuse of office	42	61	66	77	109
4	Counterfeiting	262	388	271	238	394
5	Forgeries & Uttering of Documents	868	804	747	629	911
6	Issuing False Cheques	135	185	186	190	320
7	Bank and Other Corporate Frauds	43	82	102	63	33
8	Obtaining By False Pretences	10,709	10,652	8,634	8,069	10,598
9	Cyber (Computer) crimes	245	286	258	253	248

By the end of 2023, out of the total cases of Economic Crimes reported to Police, **3,544** cases were taken to Court, **2,729** cases were not proceeded with, while **6,619** cases are still under inquiry. Out of the total cases taken to Court, **1,132** cases secured convictions, **43** cases were acquitted, **400** cases were dismissed while **1**,

# 969 cases are still pending in Court.

THE UGANDA POLICE FORCE

64 ANNUAL CRIME REPORT 2023

PROTECT & SERVE #ACR2023





# **COMPARISON OF CASES OF ECONOMIC CRIMES FROM 2019 TO 2023**

There has been a partial distribution of cases of Economic Crimes reported to Police from **13,328** cases in 2019 to **12,924** cases in 2023 as shown in the figure below;

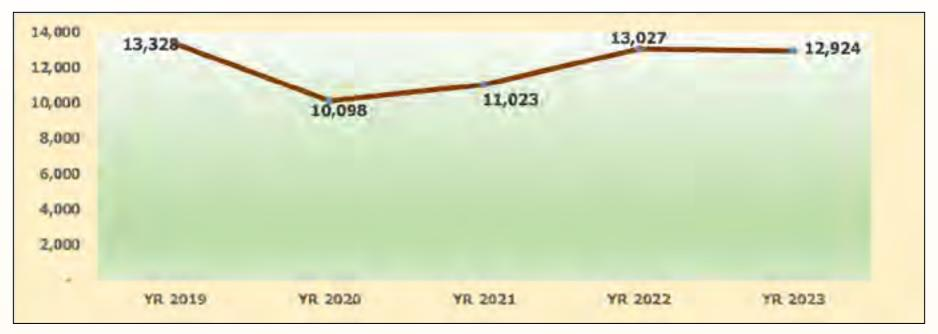
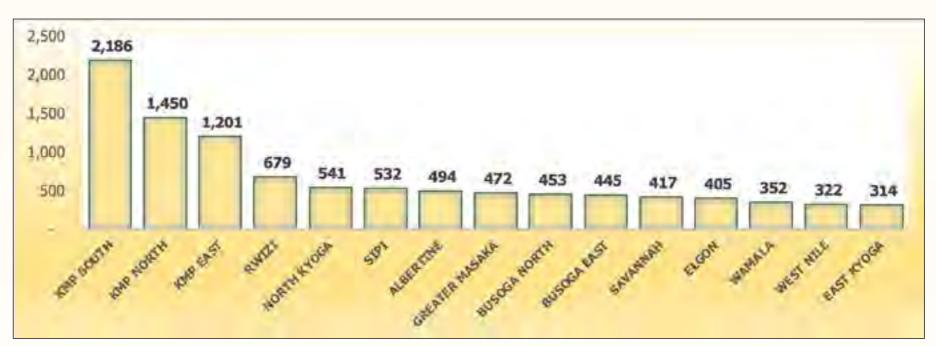


FIGURE 33: COMPARISON OF CASES OF ECONOMIC CRIMES FROM 2019 TO 2023

### a. Regional Performance

KMP South region registered the highest number of cases of Economic crimes in 2023 (**2,186** cases), followed by KMP North with **1,450** cases, KMP East with **1,201** cases, Rwizi with **679** cases, North Kyoga with **541** cases, Sipi with **532** cases and Albertine with **494** cases as shown in the figure below;



### FIGURE 34: REGIONS LEADING IN ECONOMIC CRIMES

### b. District/Divisional Performance

CPS Kampala Police Division registered the highest number of Economic crimes in 2023 (**798** cases), followed by Katwe Police Division with **492** cases, Jinja Road Police Division **371** cases, Mukono **318** cases, Luwero Police Division with **299** cases and Old Kampala with **293** cases as shown in the following table.

### TABLE 35: DISTRICTS/DIVISIONS LEADING IN ECONOMIC CRIMES

Districts/Divisions	No. of Cases Reported						
	2023	2022	2021	2020	2019		
CPS Kampala	798	832	582	472	708		
Katwe	492	372	216	161	287		
Jinja Road	371	238	219	197	280		
Mukono	318	188	179	182	239		

ANDA POLICE FORCE UGANDA P

ANNUAL CRIME REPORT 2023 • 65

THE UGANDA POLICE FORCE



Districts (Divisions	No. of Cases Reported						
Districts/Divisions	2023	2022	2021	2020	2019		
Luweero	299	256	222	139	232		
Old Kampala	293	407	281	248	282		
Wakiso	268	190	147	136	180		
Kabalagala	268	232	146	130	206		
Kira Road	233	210	127	160	170		
Kawempe	233	184	238	135	180		
Kapchorwa	220	169	140	232	203		
Kamuli	209	363	281	214	325		
Kasangati	208	242	144	163	196		
Jinja	206	184	146	131	192		
Bukwo	206	211	77	65	89		

# **1.3.8. CHILD-RELATED OFFENCES**

In 2023, **4.7%** of the reported cases were as a result of Child-related Offences with **10,741** cases where children/juveniles were direct targets/victims of crime, compared to **13,489** cases reported in 2022 thus giving **20.4%** decrease in the registered crimes in this crime category countrywide.

### **TABLE 36: CHILD-RELATED OFFENCES**

Categories of Child-related Crimes	No. of Cases Reported					
	2023	2022	2021	2020	2019	
Child Neglect	4,730	6,505	4,961	4,785	6,202	
Child Desertion	1,918	2,126	1,728	1,970	2,261	
Child Stealing	232	245	213	222	236	
Child Trafficking	510	532	317	98	77	
Child Abduction/Kidnap	159	205	291	382	401	
Child Disappearing/ Missing	2,208	2,530	-	-	-	
Child Abuse/Torture	866	1,240	1,073	1,287	1,302	
Infanticide	37	47	42	85	49	
Abortion	81	59	56	396	68	
Total	10,741	13,489	8,681	9,225	10,596	

By the end of 2023, out of the total cases of Child-related Offences reported to Police, **1,008** cases were taken to Court, **4,758** were not proceeded with, while **4,975** cases are still under inquiry. Out of the total cases taken to Court, **220** cases secured convictions, **08** cases were acquitted, **72** cases were dismissed while **708** cases are still pending in Court.

ANDA POLICE FORCE UGANDA P

THE UGANDA POLICE FORCE



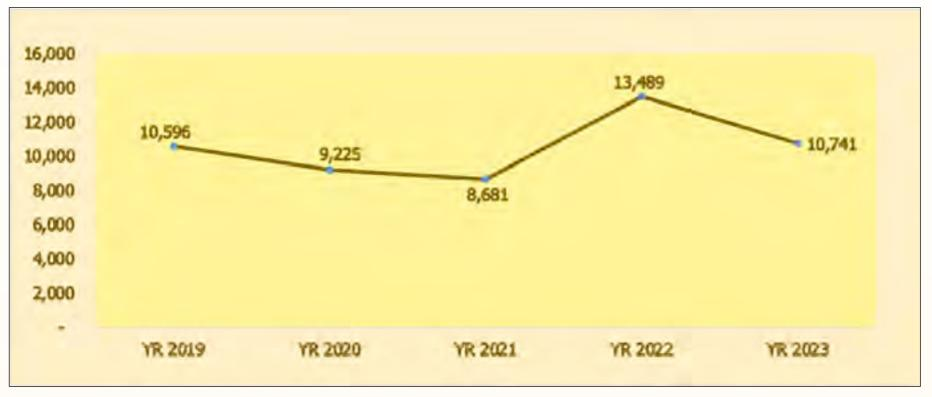
PROTECT & SERVE #ACR2023





# **COMPARISON OF CASES OF CHILD-RELATED OFFENCES FROM 2019 TO 2023**

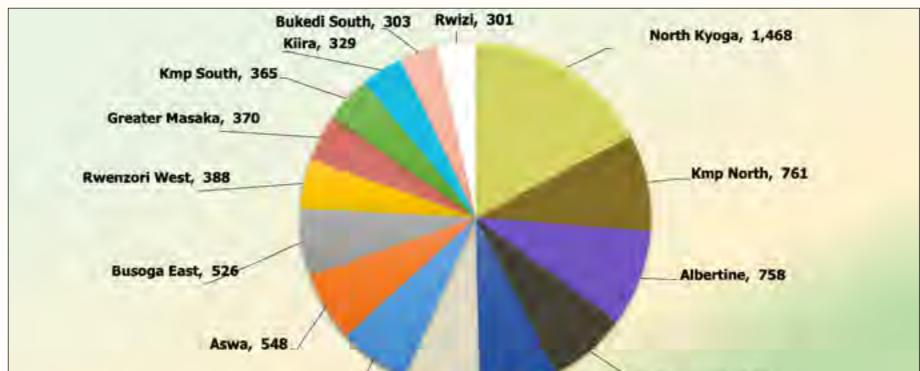
There decrease in cases of Child-related offences reported to Police from **13,489** cases in 2022 to **10,741** cases in 2023 as shown in the figure below;



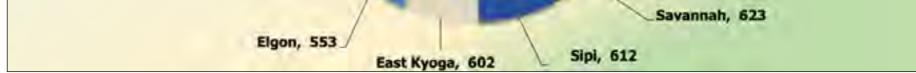


### c. Regional Performance

North Kyoga region registered the highest number of cases of Child-related offences in 2023 (**1,468** cases) followed by KMP North with **761** cases, Albertine with **758** cases, Savannah with **623** cases and Sipi with **612** cases as shown in the figure below;



### **TABLE 38: REGIONS LEADING IN CHILD-RELATED OFFENCES**



INDER POLICE FORCE UGANDA POLICE FORCE UGANDA

ANNUAL CRIME REPORT 2023 • 67

**THE UGANDA POLICE FORCE** 





Lira City East Police Division registered the highest number of cases of Child-related offences in 2023 (**431** cases), followed by Luwero District with **384** cases, Kween with **266** cases, Jinja with **260** cases and Katwe Police Division with **216** cases as shown in the table below;

S/No.	Districts (Divisions	No. of Cases Reported					
	Districts/Divisions	2023	2022	2021	2020	2019	
1	Lira City East	431	230	56	42	254	
2	Luwero	384	432	194	104	143	
4	Kween	266	286	84	96	45	
3	Jinja	260	309	123	175	205	
5	Katwe	216	373	175	313	478	
7	Mayuge	200	157	57	22	21	
6	Yumbe	192	96	86	38	55	
8	Kapchorwa	184	245	43	30	63	
9	Nakasongola	177	113	57	47	60	
10	Amolatar	176	216	249	125	-	
11	Busia	176	326	225	83	83	
12	Kikuube	173	185	19	9	245	
13	Nansana	170	117	36	12	15	
14	Арас	169	95	14	8	20	
15	Mbale Nothern Division	166	39	63	5	221	

# TABLE 39: DISTRICT/DIVISION WITH HIGHEST NUMBER OF CASES OF CHILD-RELATED OFFENCES

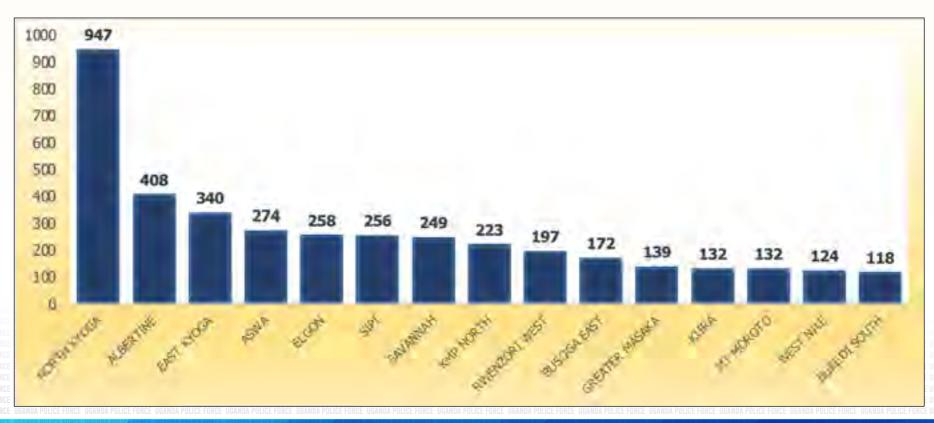
# **1.3.8.1.** CHILD NEGLECT

A total of **4,730** cases of Child Neglect were reported to Police in 2023 compared to **6,505** cases in 2022 thus giving a **27.3%** decrease in this reported crime category.

# a. Regional Performance

North Kyoga registered the highest number of cases of Child Neglect in 2023 (**947** cases), followed by Albertine with **408** cases and East Kyoga with **340** cases, Aswa with **274** cases among others as shown in the figure below;

# FIGURE 35: REGIONS LEADING IN CHILD NEGLECT



**THE UGANDA POLICE FORCE** 







Lira City East Division registered the highest number of Child Neglect cases in 2023 (**324** cases), followed by Kween with **138** cases, Luwero Police station with **137** cases and Amolatar with **134** cases among others as shown in the table below;

S/No.	Districts/Divisions	No. of Cases Reported						
		2023	2022	2021	2020	2019		
1	Lira City East	324	158	-	-	-		
2	Kween	138	205	21	96	45		
4	Luwero	137	155	77	48	44		
3	Amolatar	134	175	252	125	-		
5	Kwania	104	80	21	21	46		
7	Jinja	101	160	93	175	205		
6	Kamwenge	92	53	73	35	3		
8	Omoro	89	137	97	84	124		
9	Nakasongola	87	72	31	47	60		
10	Kikuube	87	126	14	9	245		
11	Lira	86	156	44	42	254		
12	Amuria	84	70	63	66	46		
13	Kagadi	76	107	46	143	3		
14	Mbale Northern	73	6	19	5	221		
15	Мауиде	71	59	28	22	21		

## TABLE 40: DISTRICTS/DIVISIONS LEADING IN CHILD NEGLECT

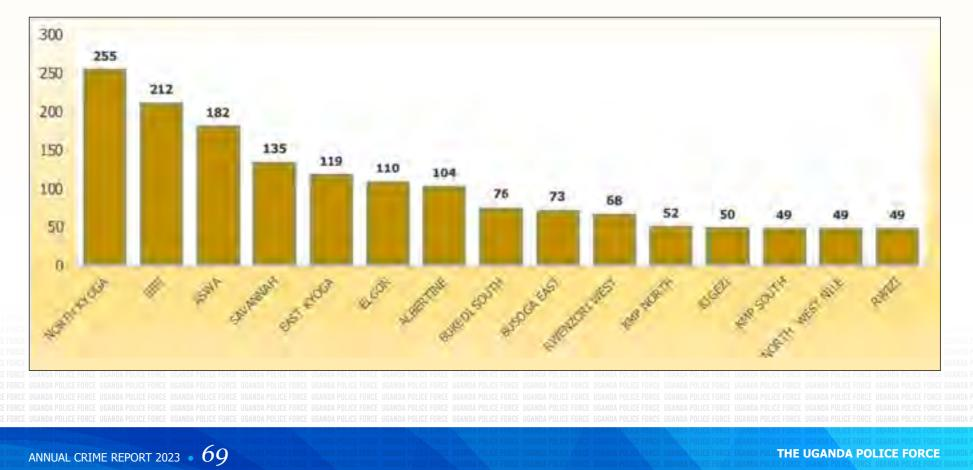
# **1.3.8.2. CHILD DESERTION**

A total of **1,918** cases of Child Desertion were reported to the Police countrywide in 2023 compared to **2,126** cases reported in 2022, giving a **9.8%** decrease in this crime category.

# a. Regional Performance

North Kyoga registered the highest number of cases of Child Desertion in 2023 (**255** cases), followed by Sipi with **212** cases, Aswa with **182** cases and Savannah with **135** cases as shown in the figure below;









Kween District registered the highest number of Child Desertion cases in 2023 (**84** cases) followed by Bukwo with **81** cases, Luwero with **77** cases, Lira City East Police Division with **65** cases, Omoro with **59** cases, Busia with **49** cases as shown in the table below;

Districts/Divisions	No. of Cases Reported								
	2023	2022	2021	2020	2019				
Kween	84	57	18	76	35				
Bukwo	81	40	20	12	22				
Luwero	77	91	37	15	40				
Lira City East	65	23	8	4	82				
Omoro	59	84	90	74	110				
Yumbe	49	18	8	23	27				
Busia	49	98	92	101	81				
Nakasongola	48	23	19	10	17				
Kapchorwa	47	69	23	52	36				
Kabale	45	28	28	31	49				
Mbale - Northern	44	7	15	-	117				
Gulu East	37	17	12	74	101				
Арас	36	17	1	-	11				
Katwe	34	28	29	30	77				
Kikuube	33	28	4	7	32				

### TABLE 41: DISTRICTS/DIVISIONS LEADING IN CHILD DESERTION

# **1.3.8.3. CHILD ABUSE AND TORTURE**

A total of **866** cases of Child Abuse and Torture were reported to the Police countrywide in 2023 compared to **1,240** cases in 2022, giving a **30%** decrease in this crime category.

# a. Regional Performance

North Kyoga region registered the highest number of cases of Child Abuse and Torture in 2023 (**104** cases), followed by Albertine with **90** cases, Savannah with **87** cases and KMP North with **64** cases as shown in the figure below;



### FIGURE 37: REGIONS LEADING IN CHILD ABUSE AND TORTURE





Luwero Police Station registered the highest number of Child Abuse and Torture in 2023 (**43** cases) followed by Dokolo with **34** cases, Apac with **30** cases and Katwe with **29** cases as shown in the following table;

S/No.	Districts (Divisions		No. of	f Cases Repo	rted	
	Districts/Divisions	2023	2022	2021	2020	2019
1	Luwero	45	51	35	28	40
2	Dokolo	34	13	5	9	35
4	Nakasongola	31	12	20	17	17
3	Kikuube	30	26	2	3	32
5	Katwe	29	115	12	150	77
7	Mayuge	29	18	7	15	3
6	Арас	26	4	-	1	11
8	Jinja	26	18	17	6	51
9	Kaliro	20	4	8	8	3
10	Kyenjojo	19	5	6	5	6
11	Kawempe	18	20	9	12	-
12	Bugweri	16	12	16	9	17
13	Lira	15	11	6	5	47
14	Kakumiro	14	-	-	-	-
15	Busia	13	9	85	47	40

# TABLE 42: DISTRICTS/DIVISIONS LEADING IN CHILD ABUSE AND TORTURE

# **1.3.9. OTHER CRIMES IN GENERAL**

In 2023, **26.6%** of the reported cases countrywide reported were Other Penal Code Offences by nature with **60,562** cases, compared to **63,369** cases reported in 2022, thus giving a 4.4% decrease in this reported crime category.

**TABLE 43: OTHER CRIMES IN GENERAL** 

S/No.	Categories Of Other Crimes in General	No. of Cases Reported						
		2023	2022	2021	2020	2019		
1	Domestic Violence	14,681	17,698	17,533	17,664	13,639		

2	Other Penal Code Offences (Not Categorised)	12,834	12,996	13,727	15,256	11,819
3	Threatening Violence	10,591	10,345	10,408	10,844	11,592
4	Criminal Tresspass	8,436	8,418	7,636	7,505	7,920
5	Malicious Damage to Property	8,043	7,838	6,980	7,370	7,541
6	Arson (General)	1,792	1,747	1,803	1,614	1,614
7	Escapes from Lawful Custody	1,072	988	751	813	1,329

UIA POLICE FORCE UGANDA PO

ANNUAL CRIME REPORT 2023 • 71

THE UGANDA POLICE FORCE



S/No.	Categories Of Other Crimes in General	No. of Cases Reported					
		2023	2022	2021	2020	2019	
8	Missing/Disappearance of persons	1,067	1,053	-	-	-	
9	Att. Killing( other than shooting)	859	766	760	822	1,042	
10	Human Trafficking	496	668	362	113	207	
11	Abduction/Kidnap	219	242	321	335	424	
12	Att. Suicide	165	235	204	195	223	
13	Malicious Damage to School/Gvt Property	121	149	77	248	184	
14	Att. Killing (by shooting)	97	96	96	68	109	
16	Examination Leakage and Stealing	57	27	40	4	27	
17	Rescues from Lawful Custody	26	39	16	27	49	
18	Piracy	25	64	3	30	17	
	Total	60,562	63,369	60,717	62,908	57,736	

Out of the total cases of other crimes in General reported to Police in 2023, **17,824** cases were taken to Court, **16,082** were not proceeded with, while **26,675** cases are still under inquiry. Of the total cases taken to Court, **5,476** cases secured convictions, **214** cases were acquitted, **2,271** cases were dismissed, while **9,863** cases are still pending in Court.

# **COMPARISON OF OTHER CRIMES IN GENERAL FROM 2019 TO 2023**

There has been a general decrease in Other Crimes in General from **63,369** cases reported in 2022 to **60,562** cases in 2023 as shown in the figure below;

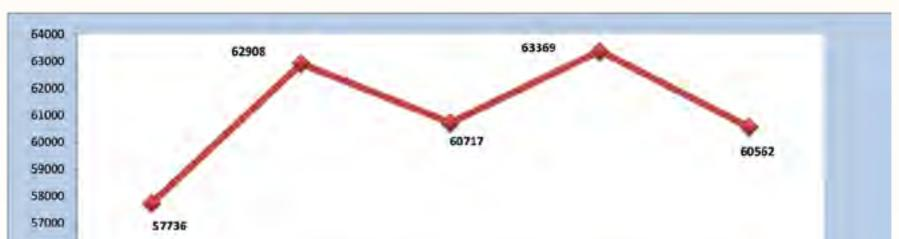


FIGURE 38: COMPARISON OF CASES OF OTHER CRIMES IN GENERAL FROM 2019 TO 2023



### a. Regional Performance

North Kyoga region registered the highest number of cases of Other Crimes in General in 2022 (**4,954** cases) followed by Rwizi with **4,193** cases, KMP South with **3,436** cases, KMP North with **3,393** cases, Albertine with **3,329** cases, and Greater Masaka with **3,151** cases as shown in the figure below;

THE UGANDA POLICE FORCE

72 ANNUAL CRIME REPORT 2023

PROTECT & SERVE #ACR2023





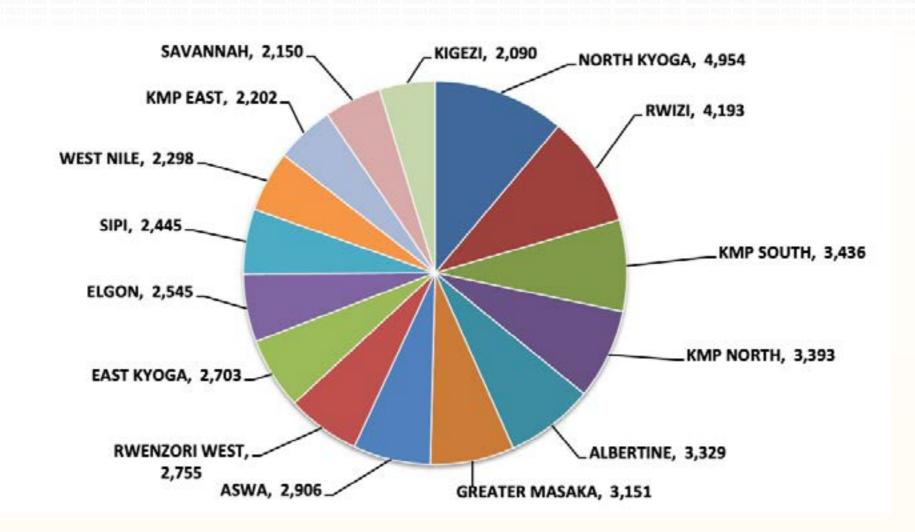


FIGURE 39: REGIONS LEADING IN OTHER CRIMES IN GENERAL

#### b. District/Divisional Performance

Luwero Police Station registered the highest number of cases of Other Crimes in General in 2023 (**1,311** cases), followed by Katwe Police Division with **956** cases, Bukwo with **892 cases**, Kapchorwa with **850** cases, Lira City East with **842** cases, Rwampara with **799** cases and Kween with **733** cases as shown in the table below;

C/Ne	Categories Of Other Crimes in	No. of Cases Reported						
S/No.	General	2023	2022	2021	2020	2019		
1	Luwero	1,311	1,261	973	607	622		
2	Katwe	956	814	539	841	864		
4	Bukwo	862	786	374	405	351		
3	Kapchorwa	850	735	592	1,242	898		
5	Lira City East	842	377	514	377	1,124		
7	Rwampara	799	463	605	424	126		
6	Kween	733	424	359	1,061	533		
8	Ntungamo	713	704	752	733	766		
9	Kamwenge	708	476	634	436	276		
10	Mpigi	685	723	966	1,015	536		
11	Kasangati	679	689	694	498	566		
12	Yumbe	670	295	430	363	385		
13	Tororo	664	757	530	1,140	965		
14	Buyende	655	517	418	514	322		
15	Jinja	628	557	585	541	661		

TABLE 44: DISTRICT/DIVISION WITH HIGHEST NUMBER OF OTHER CRIMES IN GENERAL

GANDA POLICE FORCE UGANDA POLICE FORCE UGANDA

ANNUAL CRIME REPORT 2023 • 73

THE UGANDA POLICE FORCE



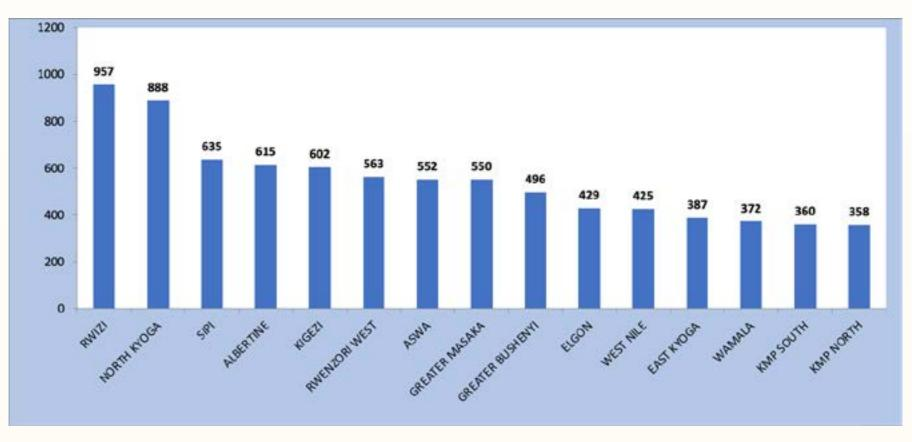


## **1.3.9.1. THREATENING VIOLENCE**

By the end of 2023 a total of **10,591** cases of Threatening Violence were reported to the Police countrywide compared to **10,345** cases reported in 2022, giving a **2.4%** increase in this crime category.

#### a. Regional Performance

Rwizi Region registered the highest number of cases of Threatening Violence cases in 2023 (**957** cases), followed by North Kyoga with **888** cases, Sipi with **635** cases and Albertine with **615** cases as shown in the figure below;



#### FIGURE 40: REGIONS LEADING IN THREATENING VIOLENCE

#### b. District/Divisional Performance

Kapchorwa District registered the highest number of cases of Threatening Violence in 2023 (**232** cases), followed by Bukwo with **228** cases, Rwampara with **226** cases, Rukungiri with **189** cases and Ntungamo with **188** cases as shown in the table below;

S/No.	District/Division		No. of Cases Reported						
		2023	2022	2021	2020	2019			
1	Kapchorwa	232	188	188	402	332			
2	Bukwo	228	279	279	79	81			
4	Rwampara	226	144	144	102	41			
3	Rukungiri	189	156	156	298	228			
5	Ntungamo	188	210	210	204	225			
7	Kween	175	75	75	260	144			
6	Lira City East	174	39	39	54	218			
8	Yumbe	167	46	46	-	71			
9	Isingiro	157	148	148	130	173			
10	Bushenyi	151	145	145	166	190			
11	Ibanda	142	100	100	72	76			
12	Luwero	125	132	101	92	145			

## TABLE 45: DISTRICT/DIVISION LEADING IN THREATENING VIOLENCE

FORCE THE UGANDA POLICE FORCE

ANNUAL CRIME REPORT 2023 • 74



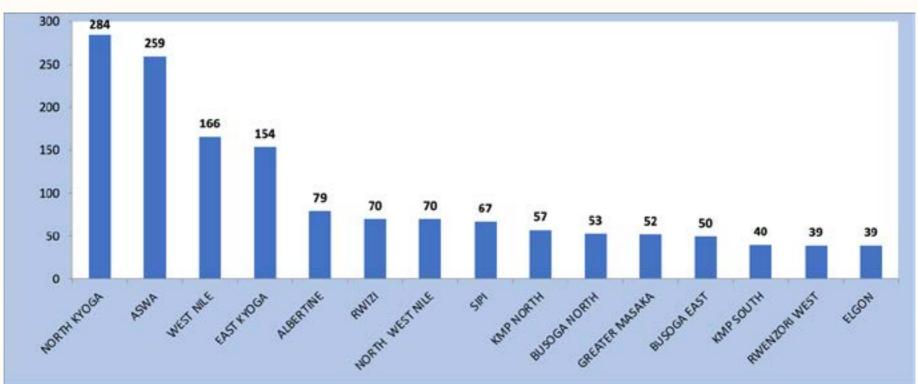


## 1.3.9.2. ARSON

By the end of 2023, a total of **1,792** cases of Arson were reported to the Police countrywide compared to **1,747** cases reported in 2022 thus giving **2.6%** increase in this crime category.

#### a. Regional Performance

North Kyoga Region registered the highest number of Arson cases in 2023 (**284** cases), followed by Aswa with **259** cases, West Nile with **166** cases, East Kyoga with **154** cases, and Albertine with **79** cases as shown in the figure below;



#### FIGURE 41: REGIONS LEADING IN ARSON

#### **b.** District/Divisional Performance

Oyam District registered highest number of Arson cases in 2023 (**57** cases), followed by Lira City East with **48** cases, Omoro with **47** cases, Nwoya with **42** cases as shown in the table below;

#### TABLE 46: DISTRICTS WITH HIGHEST NUMBER OF ARSON CASES

S/No.	District/Division		No. of	f Cases Repo	rted	
		2022	2022	2024	2020	2010

	2023	2022	2021	2020	2019
Oyam	57	44	55	37	39
Lira City East	48	8	21	12	26
Omoro	47	38	46	34	37
Nwoya	42	57	33	38	28
Zombo	40	29	27	25	26
Kitgum	33	31	41	31	43
Kapchorwa	30	13	13	15	15
Dokolo	30	34	33	30	48
	Lira City East Omoro Nwoya Zombo Kitgum Kapchorwa	Oyam57Lira City East48Omoro47Nwoya42Zombo40Kitgum33Kapchorwa30	Oyam5744Lira City East488Omoro4738Nwoya4257Zombo4029Kitgum3331Kapchorwa3013	Oyam       57       44       55         Lira City East       48       8       21         Omoro       47       38       46         Nwoya       42       57       33         Zombo       40       29       27         Kitgum       33       31       41         Kapchorwa       30       13       13	Oyam57445537Lira City East4882112Omoro47384634Nwoya42573338Zombo40292725Kitgum33314131Kapchorwa30131315

DA POLICE FORCE UGANDA POL

ANNUAL CRIME REPORT 2023 • 75

THE UGANDA POLICE FORCE

PROTECT & SERVE #ACR2023



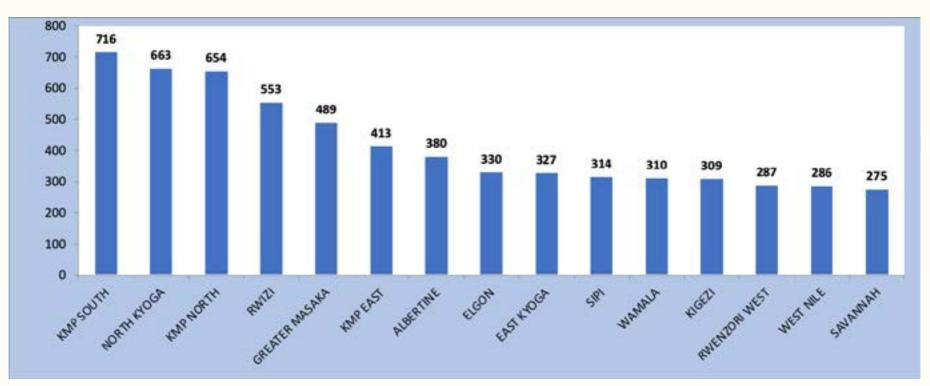
S/No.	District/Division	No. of Cases Reported						
		2023	2022	2021	2020	2019		
9	Nebbi	30	17	22	24	36		
10	Gulu Central	30	25	-	33	60		
11	Pakwach	29	14	24	32	18		
12	Amuru	29	16	35	30	27		
13	Yumbe	28	16	-	19	23		
14	Арас	28	29	29	26	22		
15	Kole	28	26	37	27	20		
16	Adjumani	28	18	15	16	20		

## **1.3.9.3. CRIMINAL TRESPASS**

A total of **8,436** cases of Criminal Trespass were reported to the Police countrywide in 2023 compared to **8,418** cases reported in 2022, giving a **0.2%** increase in this crime category. These crimes are mainly experienced in Land-related cases, residences and office disputes.

#### a. Regional Performance

Criminal trespass was reported highest in KMP South in 2023 with **716** cases, followed by North Kyoga with **663** cases, KMP North with **654** cases, and Rwizi with **553** cases as shown in the figure below;



#### FIGURE 42: REGIONS LEADING IN CRIMINAL TRESPASS

## b. District/Divisional Performance

Kapchorwa Police Station registered the highest number of cases of Criminal Trespass cases in 2023 (**232** cases), followed by Bukwo Police Station with **228** cases, Rwampara with **226** cases and Rukungiri Police Station with **189** cases among others as shown in the table below;

ANDA POLICE FORCE UGANDA P

THE UGANDA POLICE FORCE

ANNUAL CRIME REPORT 2023 • 76

PROTECT & SERVE





S/No	District (Division		No. o	<mark>f Cases Re</mark>	ported	
S/No.	District/Division	2023	2022	2021	2020	2019
1	Kapchorwa	232	97	75	147	93
2	Bukwo	228	142	81	48	55
3	Rwampara	226	59	71	46	10
4	Rukungiri	189	56	82	169	124
5	Ntungamo	188	108	105	104	103
6	Kween	175	69	57	146	64
7	Lira City East	174	44	57	52	149
8	Yumbe	167	25	26	27	33
9	Isingiro	157	45	44	62	60
10	Bushenyi	151	34	37	40	60
11	Ibanda	142	68	37	42	47
12	Luwero	125	191	192	124	104
13	Alebtong	121	85	32	67	42
14	Mitooma	119	26	27	44	42
15	Kagadi	117	34	33	41	46

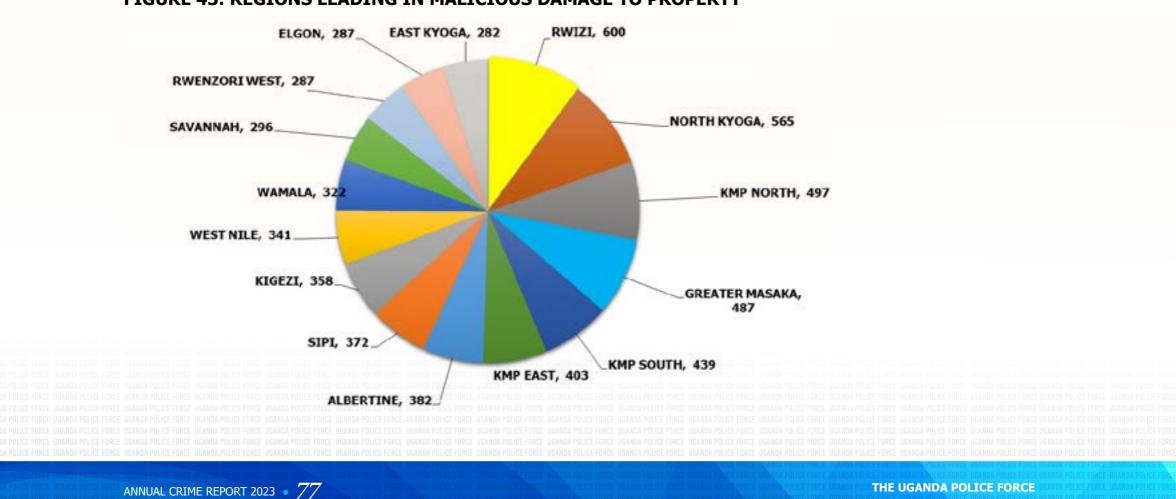
#### **TABLE 47: DISTRICTS/DIVISIONS LEADING IN CRIMINAL TRESPASS**

## **1.3.9.4. MALICIOUS DAMAGE TO PROPERTY**

In 2023, **3.5%** of the reported crimes was a result of Malicious Damage to Property. A total of **8,043** cases of Malicious Damage to Property were reported to the Police countrywide compared to **7,838** cases reported in 2022, giving a **2.6%** increase. These cases are mainly associated with land wrangles, Breakings, Burglaries, Attempted Robberies and cases of Assault.

#### a. Regional Performance

Malicious Damage to Property was mainly committed in Rwizi with **600** cases, followed by North Kyoga with **565** cases, KMP North with **497** cases, Greater Masaka with **487** cases and KMP South with **439** cases as shown in the figure below;



#### FIGURE 43: REGIONS LEADING IN MALICIOUS DAMAGE TO PROPERTY





#### b. District/Divisional Performance

Luwero District registered the highest number of cases of Malicious Damage to Property in 2023 (**206** cases), followed by Mpigi with **183** cases, Kapchorwa with **153** cases, Ntungamo with **137** cases, Mukono with **140** cases, and Wakiso with **123** cases as shown in the table below;

C/No	District (Division		No. of	F Cases Rep	orted	
S/No.	District/Division	2023	2022	2021	2020	2019
1	Luwero	206	172	146	103	100
2	Mpigi	183	169	208	232	147
4	Kapchorwa	153	99	100	216	187
3	Ntungamo	137	136	132	137	126
5	Mukono	140	96	91	152	140
7	Wakiso	123	116	81	89	111
6	Entebbe	117	122	75	74	87
8	Bukwo	116	89	53	27	30
9	Yumbe	111	24	59	48	46
10	Rwampara	109	60	115	67	16
11	Mityana	109	103	79	98	83
12	Buikwe	108	89	64	54	57
13	Kasangati	104	122	81	121	89
14	Isingiro	101	84	93	98	94
15	Lira City East	97	49	61	50	91

#### TABLE 48: DISTRICTS/DIVISIONS LEADING IN MALICIOUS DAMAGE TO PROPERTY

## **1.3.10. ROBBERIES**

A total of **7,772** cases of Robberies were reported to the Police countrywide in 2023 compared to **6,854** cases reported in 2022, giving a **13.3%** increase in this crime category. Cases of Robberies where lethal weapons were not used were **4,745** cases while cases of Aggravated Robberies where lethal weapons like firearms, knives hammer and machetes were used were **3,027** cases.

By the end of 2023, out of the total cases of Robberies reported to Police, **2,704** cases were taken to Court, **1,178** were not proceeded with, while **3,890** cases are still under inquiry. Out of the total cases taken to Court, **456** cases secured convictions, **22** cases were acquitted, **285** cases were dismissed, while, **1,941** cases are still pending in Court.

ANDA POLICE FORCE UGANDA P

**THE UGANDA POLICE FORCE** 

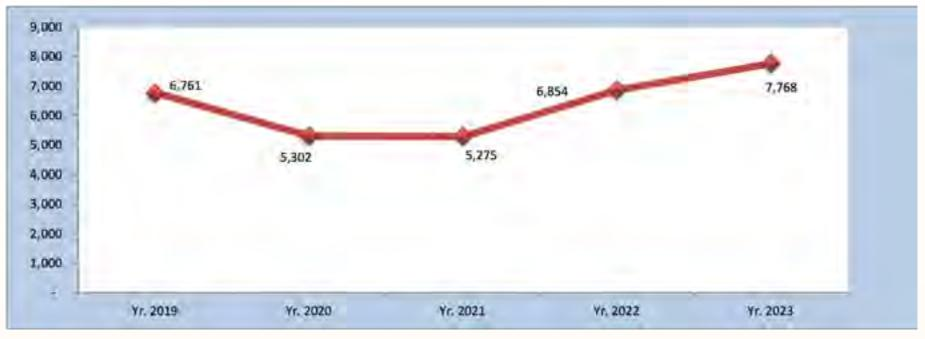
ANNUAL CRIME REPORT 2023 • 78





## **COMPARISON OF CASES OF ROBBERIES FROM 2019 TO 2023**

There has been a general increase in cases of Robberies from 6,761 cases reported to the Police since 2019 to **7,768** cases reported in 2023 as shown in the figure below;

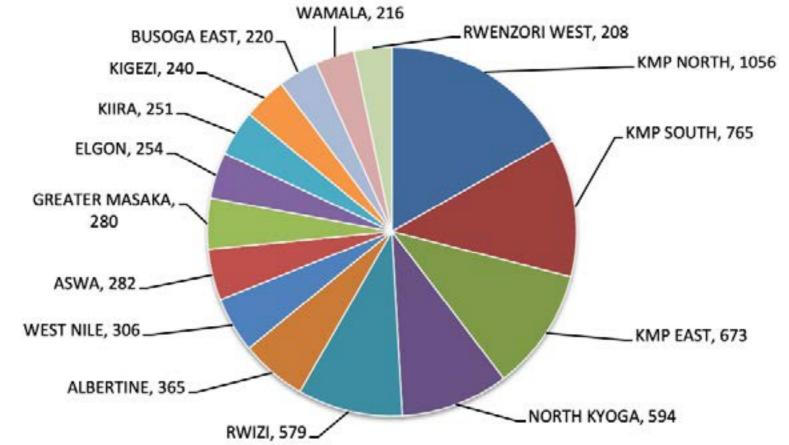


#### FIGURE 44: COMPARISON OF CASES OF ROBBERIES FROM 2019 TO 2023

#### **Regional Performance** a.

KMP North registered the highest number of Robberies in 2022 (1056 cases), followed by KMP North with 765 cases, KMP South with 673 cases, North Kyoga with 594 cases and Rwizi with 579 cases as shown in the figure below;

#### **FIGURE 45: REGIONS LEADING IN ROBBERIES IN 2023**



#### **District/Divisional Performance** b.

Katwe Division registered the highest number of Robberies in 2023 (263 cases), followed by Kira Division with 237 cases, Kawempe with 228 cases, Kasangati Division with 198 cases, Old Kampala with 179 cases, Jinja with **170** cases, Lira City East with **167** cases and Wakiso with **166** cases as shown in the table below;



**THE UGANDA POLICE FORCE** 





### TABLE 49: DISTRICTS/DIVISIONS LEADING IN ROBBERIES

District (Division		No. of	Cases Repo	rted	
District/Division	2023	2022	2021	2020	2019
Katwe Division	263	169	80	87	174
Kira Division	237	147	97	99	170
Kawempe	228	193	201	124	132
Kasangati	198	176	91	153	155
Old Kampala	179	220	141	150	120
Jinja	170	110	78	70	89
Wakiso	166	90	79	65	82
Lira City East	167	44	77	66	211
Kabalagala	160	173	81	85	132
Nansana	152	121	94	92	56
Jinja Road	140	106	63	76	91
Mbarara Central	133	132	142	158	209
Kira Road	124	104	93	147	138
Luwero	119	93	81	75	119
Wandegeya	115	85	55	52	72

## **1.3.10.1.AGGRAVATED ROBBERY (GENERAL)**

In 2023, a total of **2,978** cases of Aggravated Robbery were reported to the Police countrywide compared to **2,516** cases reported in 2022, giving a **18.4%** decrease in this crime category.

S/No	Cases involving Weapons	No. of Cases Reported				
S/No.	Cases involving weapons	2023	2022	2021		
1	Cases where firearms were used	217	182	254		
2	Cases where other weapons were used	2,762	2,334	1,702		
	Total	2,979	2,516	1,956		

#### **TABLE 50: CATEGORY OF AGGRAVATED ROBBERY**

## **1.3.10.2.AGGRAVATED ROBBERY OF CASH**

A total of **551** cases of Robbery of Cash were reported to the Police in 2023 compared to **443** cases reported in 2022, giving a **24%** increase in this crime category.

#### TABLE 51: COMPARISON OF CASES OF AGGRAVATED ROBBERY OF CASH BETWEEN 2021 AND 2022

Year	No. of Cases	Amount Lost (Ugx.)	Amount Recovered (Ugx)
2023	551	7,290,757,003	102,765,000
2022	443	5,724,538,000	275,746,000
2021	436	6,436,458,000	450,107,000

FORCE THE UGANDA POLICE FORCE

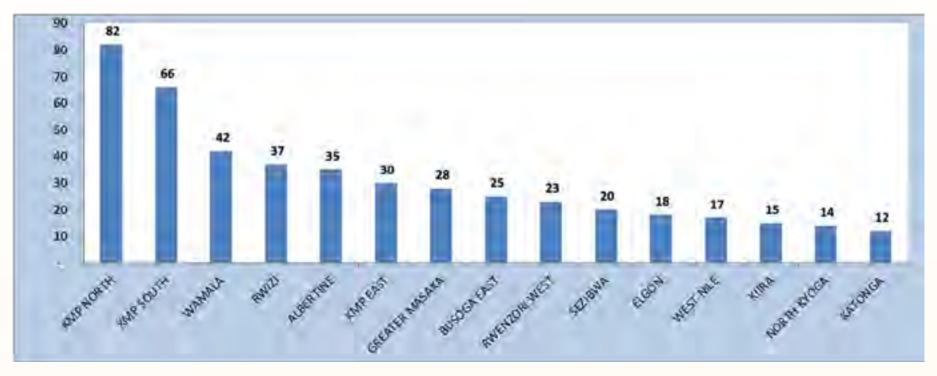
ANNUAL CRIME REPORT 2023 • 80





### a. Regional Performance

KMP Noth registered the highest number of cases of Aggravated Robbery of cash in 2023 (**82** cases), followed by KMP South with **66** cases, Wamala with **42** cases, Rwizi with **42** cases 37 cases and Albertine with **35** cases as shown in the figure below;



#### FIGURE 46: REGIONS LEADING IN AGGRAVATED ROBBERY OF CASH

#### b. District/Divisional Performance

Katwe Division registered the highest number of cases of Aggravated Robbery of cash in 2023 (**32** cases), followed by Kasangati with **28** cases, Kasanda with **20** cases and Nansana with **17** cases among others as shown in the table below;

S/No.	District/Division	No. of Cases Reported				
		2023	2022	2021	2020	
1	Katwe	32	12	4	3	
2	Kasangati	28	11	15	3	
3	Kasanda	20	5	14	2	
4	Nansana	17	8	3	19	
5	Mukono	11	9	3	5	
6	Ibanda	11	3	13	4	
7	Bushenyi	11	3	3	7	
8	Buikwe	11	10	3	8	
9	Mayuge	11	10	6	3	
10	Kyotera	10	8	1	2	
11	Kira Division	10	4	3	5	
12	Mbarara	10	15	13	14	
13	Mityana	9	14	24	5	
14	Kisoro	8	12	3	1	
15	Wakiso	8	7	2	2	
16	Kawempe	8	17	27	18	

#### TABLE 52: DISTRICTS/DIVISIONS LEADING IN AGGRAVATED ROBBERY OF CASH

INDA POLICE FORCE UGANDA P

ANNUAL CRIME REPORT 2023 • 81

THE UGANDA POLICE FORCE






## **1.3.10.3.AGGRAVATED ROBBERY OF MOTOR VEHICLES**

A total of **50** cases of Aggravated Robbery of Motor Vehicles were registered at Police in the period under review compared to **81** cases reported in 2022 giving an overall decrease in this crime category by **31** cases. By the end of 2023, a total of **09** cases were taken to Court and are all still pending in Court, **05** cases were not proceeded with while **36** cases are still under investigations. A total of **122** Motor Vehicles were recovered, **24** were found abandoned whereas **79** motor vehicles were not recovered. The recovered motor vehicles include motor vehicles that were reported robbed in the preceding years.

#### a. Regional Performance

KMP North region registered the highest number of Aggravated Robbery of Motor Vehicles in 2023 (**14** cases), followed by Kiira with **07** cases, Greater Bushenyi and KMP South with **05** cases each, Savannah with **04** cases as shown in the figure below;



#### FIGURE 47: REGIONS LEADING IN AGGRAVATED ROBBERY OF MOTOR VEHICLES

#### b. District/Divisional Performance

Most of the Motor Vehicle robberies were registered in the divisions/districts cases, Wakiso with **05** cases, followed by of Jinja and Entebbe with **05** cases each, Kawempe, Kasangati and Old Kampala with **03** cases each, among others as shown in the table below;

C/No	District (Division		No. of Cases Reported							
S/No.	District/Division	2023	2022	2021	2020	2019				
1	Wakiso	5	1	6	-	6				
2	Jinja	4	1	1	-	-				
3	Entebbe	4	2	2	2	3				
4	Kawempe	3	1	2	3	2				

#### TABLE 53: DISTRICT/DIVISION LEADING IN AGGRAVATED ROBBERY OF MOTOR VEHICLES

5	Kasangati	3	6	2	-	3
6	Old Kampala	3	4	1	4	-
7	Mitooma	2	-	-	-	-
8	Nakasongola	2	-	-	-	-
9	Kyenjojo	2	1	-	-	-

LANDA POLICE FORCE UGANNA POLICE FORCE UGANNA POLICE FORCE UGANNA POLICE FORCE UGANDA POLICE FORCE UGANDA

THE UGANDA POLICE FORCE







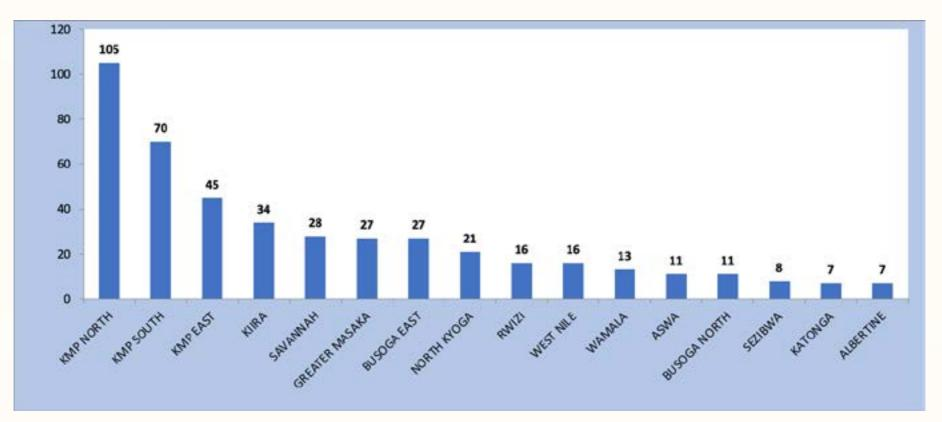
## **1.3.10.4.AGGRAVATED ROBBERY OF MOTORCYCLES**

In the period under review, a total of **481** cases of Aggravated Robbery of Motorcycles were reported to the Police in 2023 compared to **412** cases reported in 2022 giving a **16.7**% increase of the reported cases in this crime category.

A total of **95** cases were taken to Court, **03** secured a conviction, **07** cases were dismissed while **75** are still pending in Court. **72** cases were not proceeded with while **314** cases are still under inquiry. A total of **791** Motorcycle were reported robbed, out of which, **395** were recovered, **132** were found abandoned, while **264** were not recovered.

#### a. Regional Performance

KMP registered the highest number of cases of Aggravated Robbery of Motorcycles in 2023 (**105** cases), followed by KMP South with **70** cases, KMP East with 45 cases, Kiira with **34** cases, Savannah with **28** cases, Greater Masaka with **27** cases and Busoga East with **27** cases as shown in the figure below;



#### FIGURE 48: REGIONS LEADING IN AGGRAVATED ROBBERY OF MOTORCYCLES

#### b. District/Divisional Performance

Kasangati Division registered the highest number of cases of Aggravated Robbery of Motorcycles in 2023 (**34** cases), followed by Katwe with **32** cases, Nansana Police Division with **27** cases among others as shown in the table below;

#### TABLE 54: DISTRICT/DIVISION LEADING IN ROBBERY OF MOTORCYCLES

S/No	District/Division	No. of Cases Reported							
		2023	2022	2021	2020	2019			
1	Kasangati	34	27	5	6	6			
2	Katwe	32	14	4	8	19			
3	Nansana	27	7	3	7	3			
4	Luwero	24	12	11	17	25			
E Iganda poli <b>5</b> force uga Iganda poli <b>5</b> force uga	Wakiso	18	IANDA POLICE FI <b>z</b> e uganda poli Ianda police fizce uganda poli	e force usa 6 olice force i	18	23			

ANNUAL CRIME REPORT 2023 • 83

**THE UGANDA POLICE FORCE** 



S/No	District/Division		No. of	Cases Repo	rted	
		2023	2022	2021	2020	2019
6	Nsangi	18	12	5	9	11
7	Buwenge	16	5			3
8	Kira Division	15	2	7	2	13
9	Mukono	14	3	5	3	10
10	Jinja	12	6	1	1	6
11	Kawempe	11	9	6	3	2
12	Nagalama	9	17	5	4	-
13	Lira City East	9	3	2	3	14
14	Old Kampala	8	14	9	16	11
15	Kyotera	8	11	6	-	3
16	Мауиде	8	2	4	6	7
17	Bugiri	8	-	1	1	1

PROTECT & SERVE #ACR2023

## 1.3.11. CATTLE RUSTLING

A total of **48** cases of Cattle Rustling were registered by Police in 2023 compared to **56** cases registered in 2022. These cases of Cattle Rustling took place in the Districts of Kotido with **03** cases, Napak with **01** case, Nabilatuk with **02** cases, Karenga with **03** cases, Kabong with **03** cases, Amudat and Moroto with 02 cases each, Kitgum with **06 and** Nakapiripirit with **14** case.

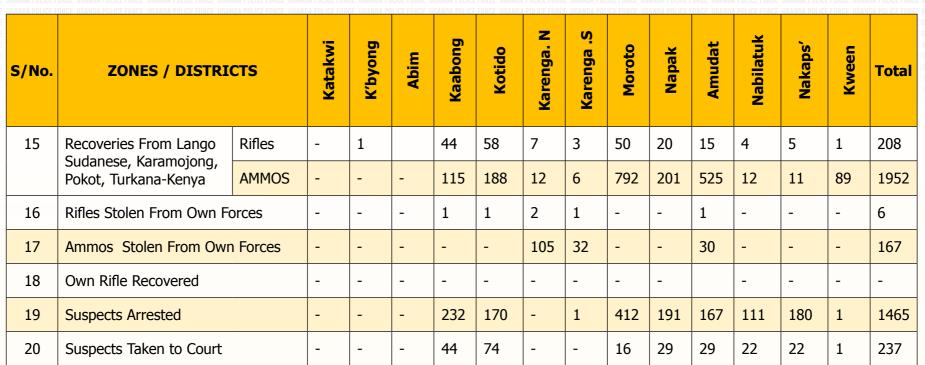
## **1.3.11.1.ANTI-STOCK THEFT UNIT (ASTU) OPERATIONS**

In 2023, **9,558** cattle was stolen out of which **5,683** were recovered as shown in the table below;

S/No.	ZONES / DISTRICTS	Katakwi	K'byong	Abim	Kaabong	Kotido	Karenga. N	Karenga .S	Moroto	Napak	Amudat	Nabilatuk	Nakaps'	Kween	Total
1	No. Incidences	121	30	44	65	43	17	11	32	35	27	19	31	37	512
2	No. Cattle Stolen	375	194	232	836	1490	523	940	395	355	195	1522	2109	392	9558
3	No. Cattle Recovered	192	104	160	336	619	431	628	167	189	115	1287	1303	152	5683
4	No. Cattle un-Recovered	183	90	72	500	871	92	312	228	166	80	235	806	240	3875
5	No. Goats/Sheep/Pigs Stolen	76	11	38	429	130	78	-	524	254	40	218	115	26	1939
6	No. Goats/Sheep Recovered	75	10	12	215	-	45	-	385	194	38	134	40	7	1155
7	No. of Goats/Sheep Un-Recovered	1	1	26	214	130	33	-	139	60	2	84	75	19	784
8	Warriors P.O.A	5	8	7	24	17	2	4	14	13	8	2	10	2	116
9	Security Personnel Killed	-	-	-		3	4	-	1	-	-	-	2	2	12
10	Security Personnel Injured	-	-	-	1	-	-	1	2	1	-	-	-	1	6
11	Civilian Killed	-	-	1	11	5	2	2	4	3	1	1	3	-	35
12	Civilian Injured	-	1		8	6	-	1	7	3	2	2	1	3	34
13	Civilian Abducted	A POLICE FOR La <u>Po</u> lice for La Police for	E <u>U</u> ganda Po E <u>U</u> ganda Po E Uganda Po	1 1 1 1 1 1 1 1 1 1 1 1 1 1 1 1 1 1 1	IANDA POLICE Ganda Police Ganda Police	FO <u>R</u> CE UGAND/ Force Ugand/	Po <u>l</u> ice forc Police forc	U <u>s</u> anda pol Uganda pol	CE <u>F</u> orce ug Ceforce ug	1	OR <u>c</u> e ugand. Orce ugand.	P <u>ol</u> ice force Police force	UG <u>a</u> nda polici Uganda polici	2	4
14	Civilian Released	-	-	1	-	-	-	-	-	-	-	-	-	2	3
RCE UGANDA POLICE RCE UGANDA POLICE RCE UGANDA POLICE RCE UGANDA POLICE RCE UGANDA POLICE	TURCE UGANDA POLICE FUNCE UGANDA PULICE FUNCE UGANDA POLICE FUNCE UGAN Force uganda police force uganda police force uganda police force ugan force uganda police force uganda police force uganda police force ugan force uganda police force uganda police force uganda police force ugan force uganda police force uganda police force uganda police force ugan	DA POLICE FOR Da Police for Da Police for Da Police for Da Police for	CE UGANDA PO Ce Uganda po Ce Uganda po Ce Uganda po Ce Uganda po	DEICE FORCE U DLICE FORCE U DLICE FORCE U DLICE FORCE U DLICE FORCE U	GANDA POLICE Ganda Police Ganda Police Ganda Police Ganda Police	FORCE UGAND/ FORCE UGAND/ FORCE UGAND/ FORCE UGAND/ FORCE UGAND/	A POLICE FORC A Police forc A Police forc A Police forc A Police forc	E OGANDA POL E UGANDA POL E UGANDA POL E UGANDA POL E UGANDA POL	ICE FURCE UG ICE FORCE UG ICE FORCE UG ICE FORCE UG ICE FORCE UG	ANDA POLICE I ANDA POLICE I ANDA POLICE I ANDA POLICE I ANDA POLICE I	FORCE UGAND Force Ugand Force Ugand Force Ugand Force Ugand	A POLICE FORCE A Police Force A Police Force A Police Force A Police Force	UGANDA POLICI Uganda polici Uganda polici Uganda polici Uganda polici	FORCE UGAN Force Ugan Force Ugan Force Ugan Force Ugan	DA PULICE FORCE Da Police Force Da Police Force Da Police Force D <del>a Police Force</del>
RCE UGANDA POLICE RCE <b>The Ug</b> / RCE Uganda Police RCE Uganda Police	FORCE UGANDA POLICE FORCE UGANDA POLICE FORCE UGANDA POLICE FORCE UGAN INDA POLICE FORCE Police force uganda police force ugan Force Ugana police force uganda police force uganda police force ugan Force Uganda Police force uganda police force uganda police force ugan	DA POLICE FOR Da Police for Da Police for Da Police for	CE UGANDA PO Ce uganda po Ce uganda po Ce uganda po	DLICE FORCE U DLICE FORCE U DLICE FORCE U DLICE FORCE U	GANDA POLICE Ganda Police Ganda Police Ganda <b>Police</b>	FORCE UGAND. Force Ugand. Force Ugand. Force Ugand.	A POLICE FORC N Police Forc N Police Forc N Police Forc	E UGANDA POL E UGANDA POL E UGANDA POL E UGANDA POL	ICE FORCE UG ICE FORCE UG ICE FORCE UG ICE FORCE UG	ANDA POLICE I Anda police I Anda police Anda <b>police</b> I	FORCE USALIO FORCE ANI FORCE USAND	NUAL CRI	ME REPO	RT 2023	• 84

#### **TABLE 55: NOTABLE ACHIEVEMENTS BY ASTU**





## 1.3.12. NARCOTICS

In 2023, a total of **2,113** cases of Narcotics/Drugs were reported to the Police countrywide compared to **2,797** cases reported in 2022 giving a **24.5%** decrease in this crime category. Out of the total reported, **1,371** cases were taken to Court, **246** were not proceeded with while **496** cases are still under inquiry.

#### **TABLE 56: BREAKDOWN OF CASES OF NARCOTICS/DRUGS**

S/No	Offences	No. of Cases Reported						
S/No.	Onences	2023	2022	2021	2020	2019		
1	Heroin	8	12	13	1	20		
2	Cocaine	11	6	2	-	3		
3	Herbal Cannabis	403	862	438	462	852		
4	Cannabis (plants destroyed) cases	109	100	-	-	-		
5	Other Narcotics(general)	1,582	1,817	1,215	1,251	1,875		
	Total	2,113	2,797	1,668	1,714	2,750		

Out of the **1,371** cases taken to Court, **574** cases secured convictions, **56** cases were acquitted, **207** cases were dismissed while **534** cases are still pending in Court. A total of **3,719** suspects were arrested and charged before Courts of law of whom **3,575** were Male Adults, **80** were Female Adults while **64** were Male Juveniles.

HARD POLICE FORCE UGANDA P

ANNUAL CRIME REPORT 2023 • 85

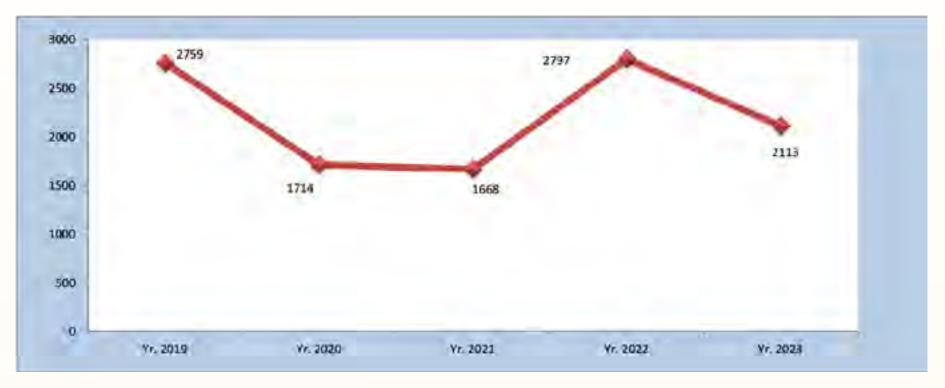
**THE UGANDA POLICE FORCE** 

PROTECT & SERVE #ACR2023



## **COMPARISON OF CASES OF NARCOTICS REGISTERED BETWEEN 2019 AND 2023**

There has been a general decrease in cases of Narcotics from **2,797** cases registered in 2022 to **2,113** cases registered in 2023 as shown in the figure below;





#### a. Regional Performance

KMP North registered the highest number of cases of Narcotics in 2022 (**437** cases), followed by KMP South with **287** cases, KMP East with **127** cases, Rwizi with **124** cases, West Nile with **118** cases, Busoga East with **87** cases and Bukedi South with **84** cases.



#### FIGURE 50: REGIONS LEADING IN NARCOTICS/DRUGS



#### **b.** District/Divisional Performance

Nansana Division registered the highest number of cases of Narcotics/Drugs in 2023 (**126** cases), followed by Katwe Division with **102** cases, Old Kampala Division with 96 cases, Kawempe Division with **87** cases, Busia with **55** cases and Wakiso with **46** cases as shown in the following table;

IGANDA POLICE FORCE UGANDA POLICE FORCE UGANDA

**THE UGANDA POLICE FORCE** 



PROTECT & SERVE #ACR2023





S/No.	District/Division		No. of Ca	ses Repor	ted	
		2023	2022	2021	2020	2019
1	Nansana	126	87	-	18	40
2	Katwe	102	126	36	34	120
3	Old Kampala	96	150	33	21	41
4	Kawempe	87	163	52	31	39
5	Kira Division	61	22	20	6	58
6	Jinja	57	88	59	44	52
7	Busia	55	35	10	8	14
8	Wandegeya	53	62	45	19	38
9	Arual Rural	50	99	34	35	49
10	Kabalagala	48	59	24	34	51
11	Iganga	48	37	15	13	28
12	Wakiso	46	54	16	17	40
13	Kajjansi	44	31	19	32	49
14	Lira City West	39	16	15	5	9
15	Entebbe	35	9	7	6	13

#### TABLE 57: DISTRICT/DIVISION LEADING IN NARCOTICS/DRUGS

The Districts/Divisions of Buvuma, Rukiga, Kiruhura, Kitagwenda, Kamwenge, Ntoroko, Fortpotal, East, Arua West, Madi Okolo, Adjumani, Gulu Rural, Gulu Central, Lira Rural, Lira City East, Alebtong, Abim, Kotido, Karenga, Soroti Central, Mbale Industrial Division, Manafwa, Butebo and Kaliro registered the least number of cases of Narcotics/Drugs in 2023.

#### c. Narcotic seizures at Entebbe International Airport in 2023

In 2023, a total of **20** (twenty) cases of assorted Narcotic Drugs were reported at Entebbe International Airport. Out of these, **16** cases were taken to Court, **02** cases are still under inquiry while **02** cases were not proceeded with. From the **17** cases taken to court, **14** cases secured convictions while **02** cases are still pending in court.

In the year 2023, a total of **51,875.07** grams of Narcotic Drugs were seized compared to **45,139.48** grams in 2022, an indication of increment in seizures.

#### TABLE 58: ASSORTED NARCOTICS DRUGS SEIZED AT ENTEBBE INTERNATIONAL AIRPORT IN 2023

S/NO.	DRUG TYPE	QUANTITY IN GRAMS
1	Cocaine	26,532.9
2	Heroine	9,150.08
3	Methamphetamine	2004.08
4	Canabis Sativa	14,000
TOTAL		51,875.07

ISANDA POLICE FORCE UGANDA POLICE FORCE UGANDA

ANNUAL CRIME REPORT 2023 • 87

**THE UGANDA POLICE FORCE** 





#### FIGURE 51: CONCEALMENT OF DRUGS BY TRAFFICKERS



## **1.3.13. ELECTORAL/POLITICAL AND MEDIA OFFENCES**

A total of **125** cases of Political/Electoral and Media Offences were reported to Police in 2023 compared to **140** cases reported in 2022 giving a **10.7%** decrease in the cases registered in this category. Out of the total reported in 2023, **45** cases were taken to Court, **33** were not proceeded with while **47** cases are still under inquiry. Out of the cases taken to Court, **06** cases secured convictions and **09** cases were dismissed while **30** cases are pending in Court.

S/No.	Offences	No. of Cases Reported					
		2023	2022	2021	2020	2019	
1	Incitement to Violence	110	127	225	339	152	
2	Promoting Sectariasm	1	5	4	11	2	
3	Election Offences	12	7	556	681	14	

#### TABLE 59: BREAKDOWN OF ELECTORAL/POLITICAL OFFENCES

Total		125	140	797	1,033	169	
4	Ireason	2	1	12	2	1	

FORCE UGANDA POLICE FORCE

THE UGANDA POLICE FORCE



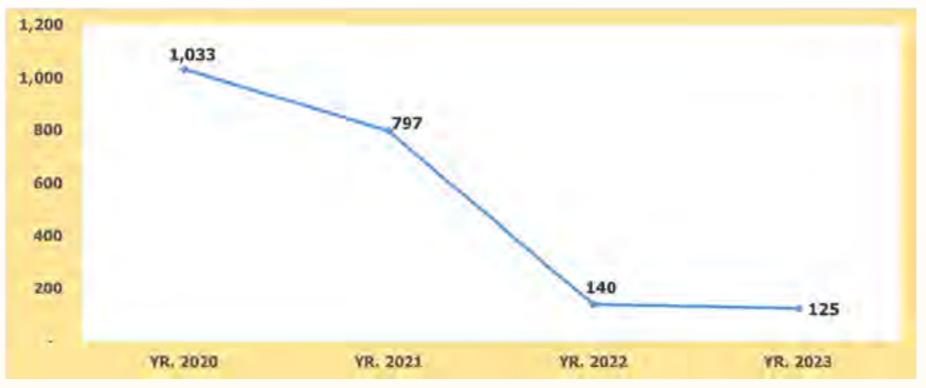




## **COMPARISON OF ELECTORAL/POLITICAL AND MEDIA OFFENCES FROM 2020 TO** 2023

There has been a general decrease Electoral/Political and Media Offences from **10,33** cases in 2020 to **125** cases in 2023 as shown in the figure below;



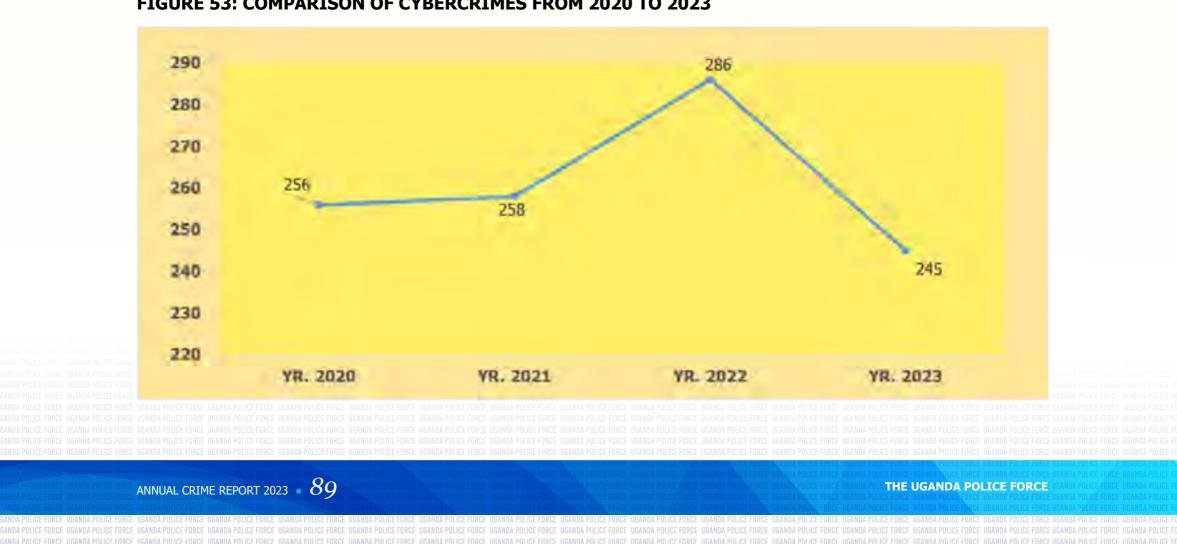


## 1.3.14. CYBERCRIMES

A total of **245** cases of Cybercrimes were reported to the Police countrywide in the period under review compared to **286** cases reported in 2022, giving a **14.3%** decrease in this crime category. By the end of the year, **61** cases were taken to Court, **51** cases were not proceeded with while **133** cases are still under inquiry. Out of the total cases taken to Court, 14 cases secured convictions, 01 case was acquitted, 02 cases were dismissed while 44 cases are pending in Court. Cybercrimes led to a loss of Ugx. 1,543,292,161 in 2023, out of which Ugx. 377,441,465 was recovered.

## **COMPARISON OF CYBERCRIMES FROM 2020 TO 2023**

There has been a general increase in cases of Cybercrimes from **256** cases reported to the Police in 2020 to **286** cases reported in 2022 as shown in the figure below;



#### FIGURE 53: COMPARISON OF CYBERCRIMES FROM 2020 TO 2023





## 1.3.15. LAND FRAUD CASES

In 2023, a total of **271** cases of Land-related crimes were reported to Land Protection Unit (LPU) compared to **561** cases reported in 2022, giving a **51.7%** decrease in the crimes reported in this category. By the end of 2023, a total of **24** cases were taken to Court and all are still pending while **247** cases are still under inquiry. **45** cases were sent to DPP/RSA for legal guidance.

## COMPARISON OF CASES OF LAND FRAUD FROM 2020 TO 2023

There has been a general decrease in cases of Land Fraud cases from **561** cases reported in 2022 compared to **271** cases reported in 2023 as shown in the figure below;



#### FIGURE 54: COMPARISON OF CASES OF LAND FRAUD CASES FROM 2020 TO 2022

The most committed offences in this category are Fraudulent Procuration of Certificate of Title and Obtaining Registration by False Pretences, Criminal Trespass, Obtaining Money by False Pretences and Forgery as shown in the following table;

S/NO	CASE CATEGORY	CASES OPENED	REFERALS FROM OTHER STATIONS	TOTAL
1	Criminal Trespass	19	54	73
2	Malicious Damage	2	20	22
	Forgery	14	8	22
4	F/P/C/O/TITLE & O/R/B/F/P	40	3	43
5	O/M/B/F/P.	5	8	13
6	Fraud On Sale	19	2	21
7	Forcible Entry	3	2	5
8	Intermeddling	15	5	20
9	Concealment Of Title Deed	5	4	9
10	Theft	2	4	6
11	Threatening Violence	3	8	11
12	Stealing Cattle	-	2	2
13	Assault	-	9	9
14	Obstruction	-	1	1
15	Attempted murder	-	1	1
16	Aggravated robbery	-	1	1
17	Murder	LICE FORCE, UGANDA POLICE FORCE, UGANDA POLICE FORCE, UGANDA POL LICE FORCE, UGANDA POLICE FORCE, UGANDA POLICE FORCE, UGANDA PO	ICE FORCE UGANDA POLICE FORCE <b>1</b> ANDA POLICE FORCE UGANDA POLI LEE FORCE UGANDA POLICE FORCE USANDA POLICE FORCE UGANDA POLI	C FORCE UGA <b>1</b> A POLIC
18	Arson	-	11	11
	GRAND TOTAL	127	144	271

## TABLE 60: BREAKDOWN OF LAND-RELATED CASES REPORTED AT LAND PROTECTION UNIT (LPU)

**THE UGANDA POLICE FORCE** 

ANNUAL CRIME REPORT 2023 • 90





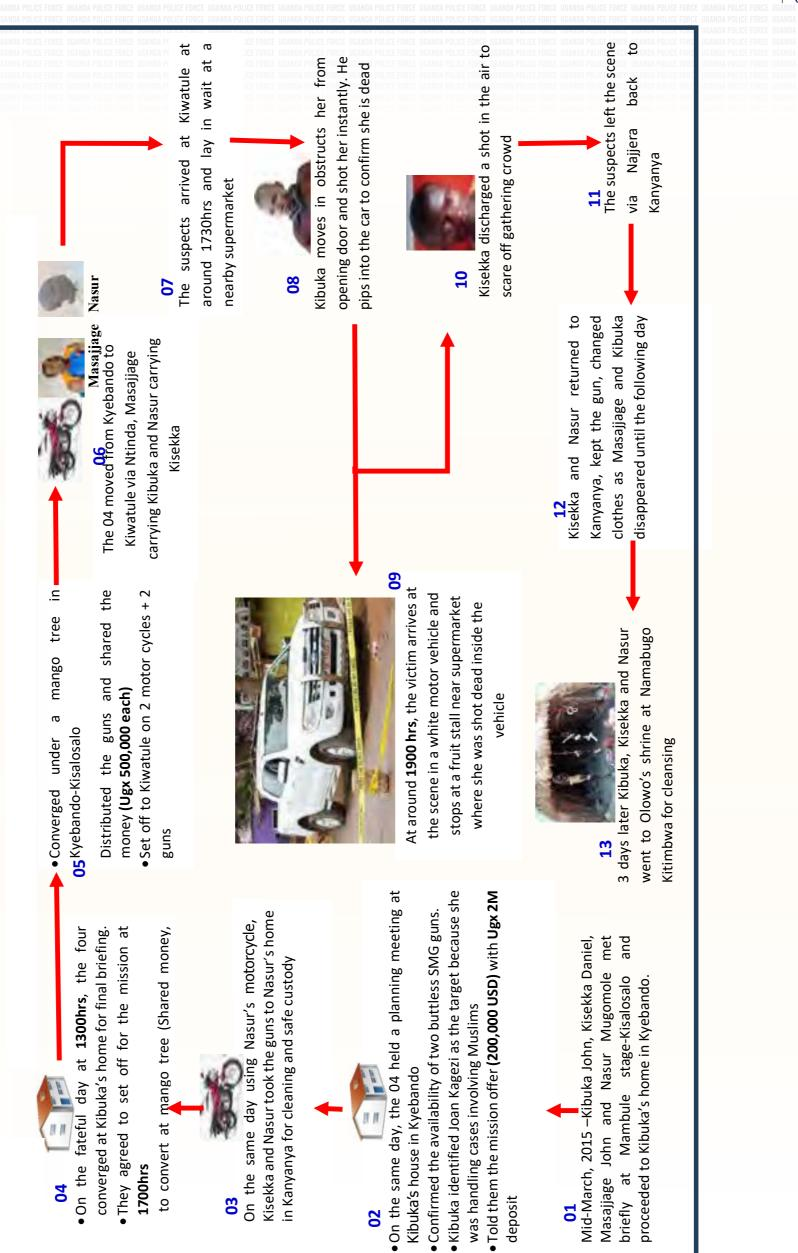
# NOTABLE CRIMINAL SYNDICATES





OPERATIO

2.3.1.



PROTECT & SERVE #ACR2023

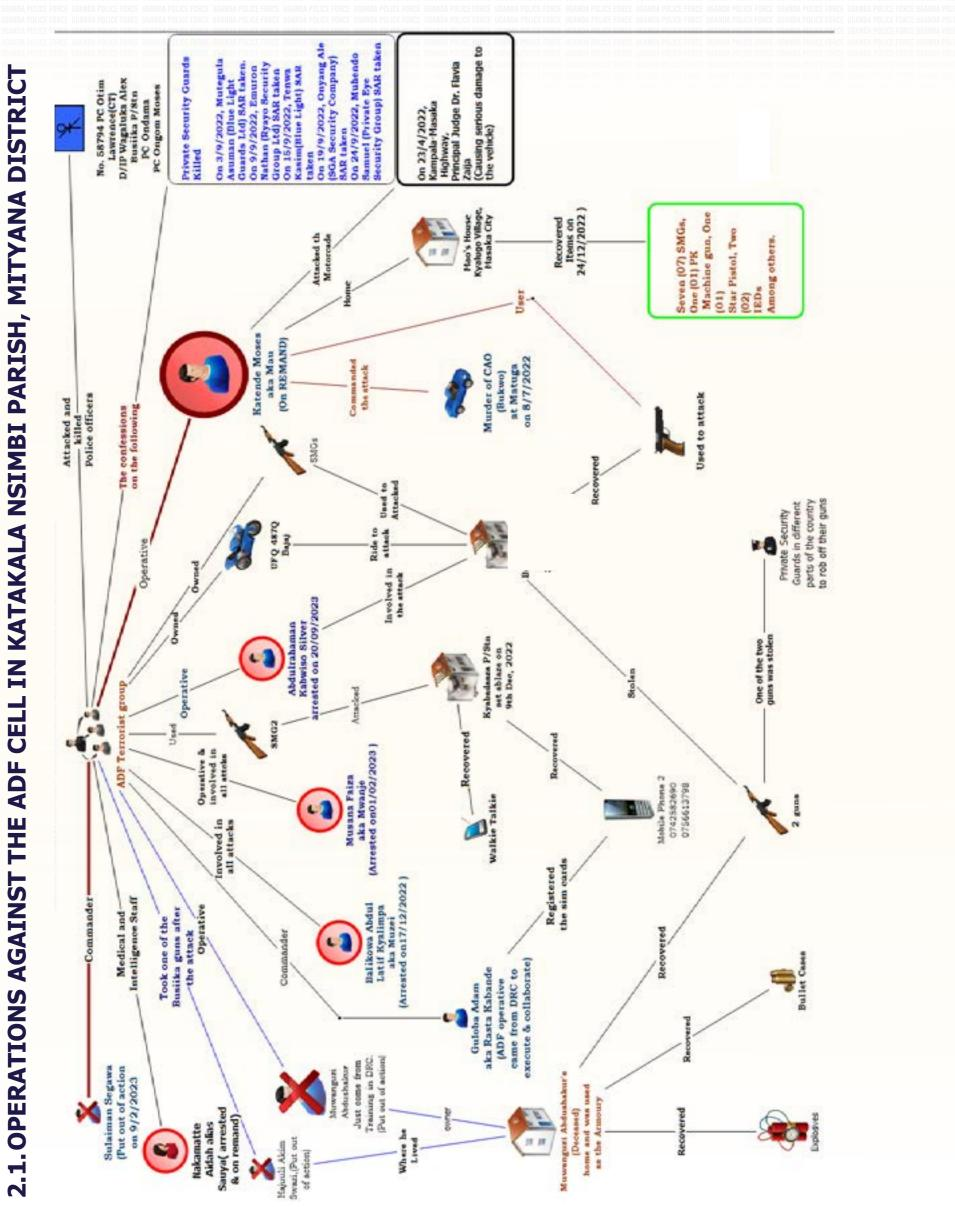


Masajjage John and Nasur Mugomole met Mid-March, 2015 –Kibuka John, Kisekka Daniel, in Kanyanya for cleaning and safe custody was handling cases involving Muslims On the fateful day Kibuka's house in Kyeband On the same day us Confirmed the availability They agreed to set at Mambule 11 11 to convert at **1700hrs 4** deposit briefly 8 <mark>6</mark> 02

THE UGANDA POLICE FORCE

92 ANNUAL CRIME REPORT 2023

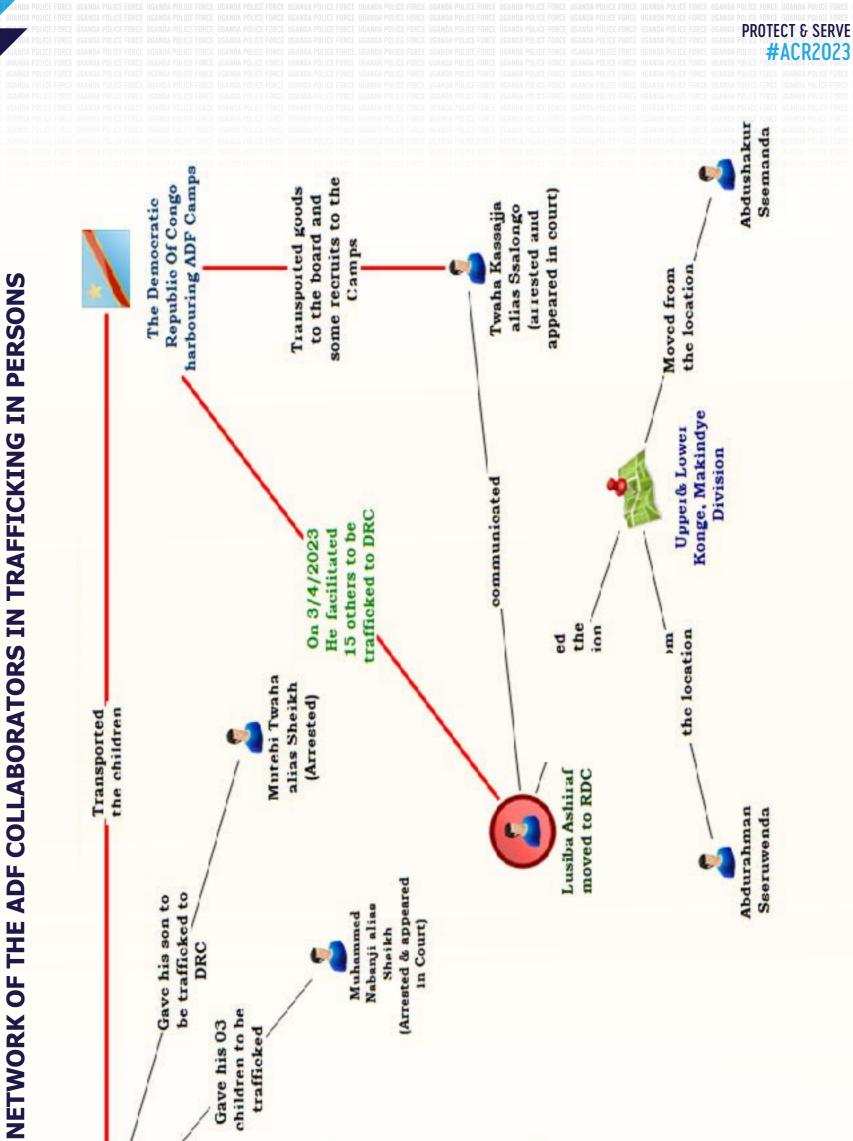




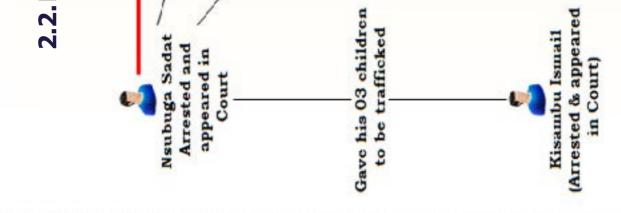
ANNUAL CRIME REPORT 2023 • 93

THE UGANDA POLICE FORCE

PROTECT & SERVE #ACR2023







ANDA POLICE FORCE UGANDA P

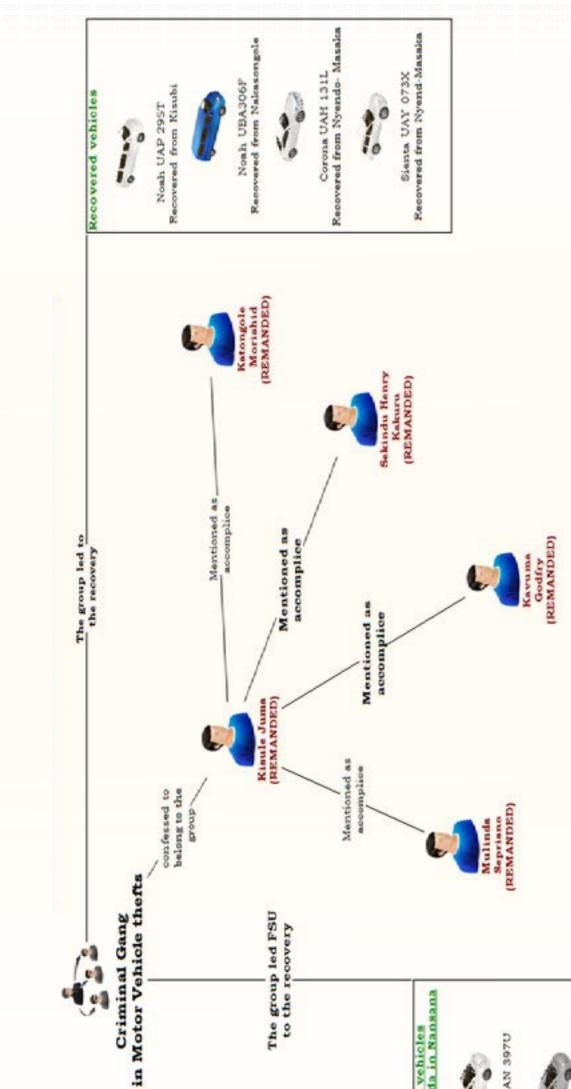
THE UGANDA POLICE FORCE

94 ANNUAL CRIME REPORT 2023



ANALYSIS OF MOTOR VEHICLE THEFT OPERATIONS LEADING TO RECOVERIES





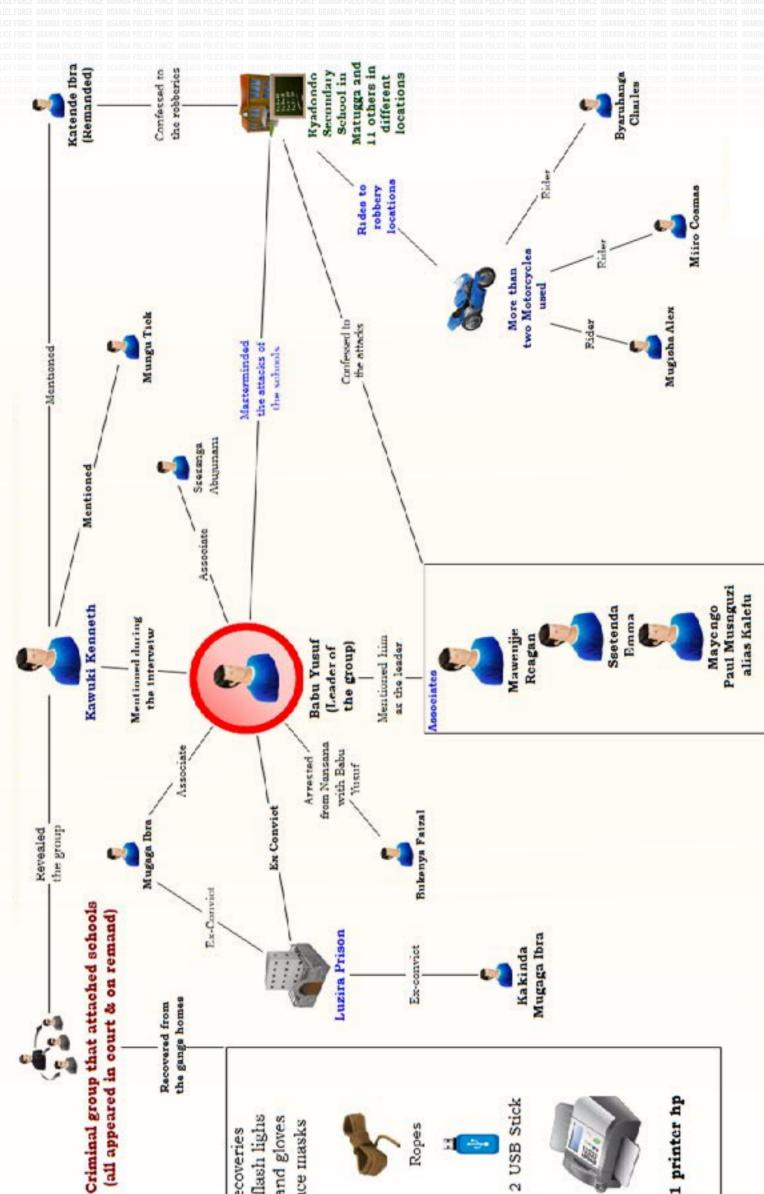


INDA POLICE FORCE UGANDA P

THE UGANDA POLICE FORCE



ATIONS ON THE 11 SCHOOLS ATTACKED IN THE COUNTRY





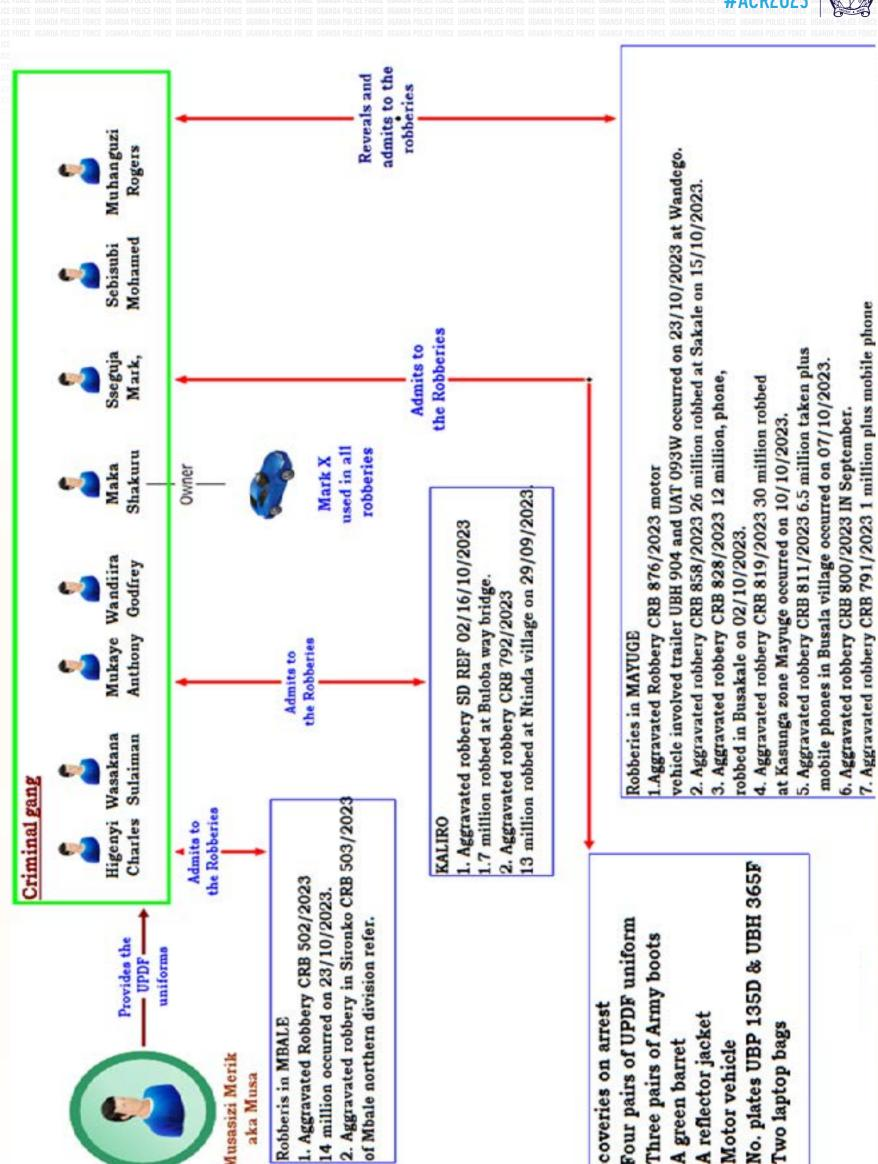




THE UGANDA POLICE FORCE

ANNUAL CRIME REPORT 2023 96











Two laptop bags Motor vehicle Three pa A green Recoverie 1. Four pa ы. ġ. ė

ANNUAL CRIME REPORT 2023 • 97

**THE UGANDA POLICE FORCE** 











## **3.1.NATURE OF ROAD TRAFFIC CRASHES FOR THE PERIOD JANUARY – DECEMBER 2023**

The number of reported incidents of road crashes increased by **16%**, from **20,394** in 2022 to **23,608** in 2023. Out of the total crashes reported in 2023, **4,179** were fatal, **12,487** serious and **6,942** were minor crashes as shown in the table below;

S/No	Nature of Crashes	2022	2023	% Change
1	Fatal	3,901	4,179	7.1%
2	Serious	10,776	12,487	15.8%
3	Minor	5,717	6,942	21.4%
	Total	20,394	23,608	16.0%

#### TABLE 61: COMPARISON OF NATURE OF ROAD TRAFFIC CRASHES 2022-2023

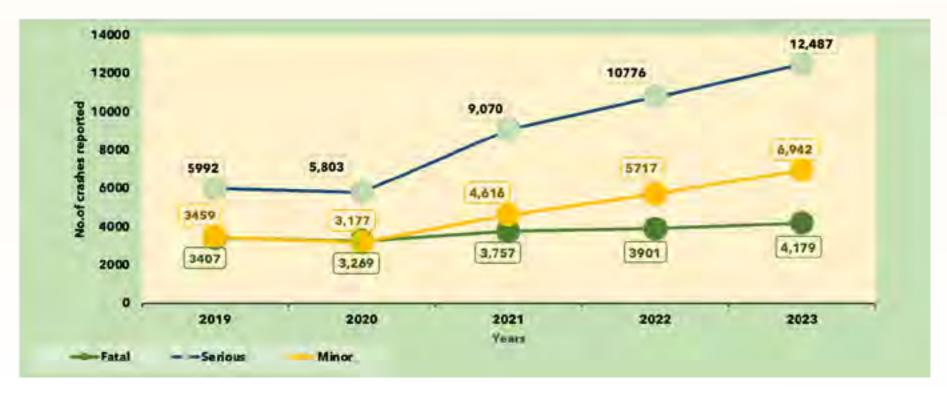
## 3.1.1. VICTIMS/CASUALTIES OF ROAD CRASHES (JANUARY – DECEMBER 2023)

There were **24,728** casualties from road crashes in 2023 compared to **21,473** in 2022, giving a **15%** increase in the number of casualties.

#### TABLE 62: COMPARISON OF ROAD TRAFFIC CRASH CASUALTIES 2019-2023

Victim	2019	2020	2021	2022	2023
Killed	3,880	3,663	4,159	4,534	4,806
Seriously injured	9,635	8,370	12,589	15,227	16,736
Slightly injured	1,175	979	1,287	1,712	3,186
Total	14,690	13,012	18,035	21,473	24,728

#### FIGURE 55: TREND OF ANNUAL ROAD TRAFFIC CRASHES FROM 2019 TO 2023



INDER POLICE FORCE UGANDA POLICE FORCE UGANDA

ANNUAL CRIME REPORT 2023 • 99

**THE UGANDA POLICE FORCE** 





## **DISTRIBUTION OF ROAD TRAFFIC CRASHES BY POLICE REGION**

Most traffic road crashes were registered in Kampala Metropolitan Area, with KMP East having the highest with **3,751** crashes followed by KMP North with **3,216**, while KMP South had **2,894** and Rwizi **1,192** crashes, among others as illustrated below;

#### TABLE 63: DISTRIBUTION OF ROAD TRAFFIC CRASHES BY POLICE REGION

S/No.	Region	Fatal	Serious	Minor	Total
1	Kampala Metropolitan East	301	1712	1738	3,751
2	Kampala Metropolitan North	333	1708	1175	3,216
3	Kampala Metropolitan South	319	1519	1056	2,894
4	Rwizi	zi 283 620 289		1,192	
5	West Nile	143	675	132	950
6	Albertine	310	383	120	813
7	Greater Masaka	229	341	212	782
8	Elgon	106	503	161	770
9	Savannah	171	364	202	737
10	Wamala	247	356	96	699
11	Busoga East	173	335	166	674
12	Bukedi South	93	402	177	672
13	Sezibwa	107	352	213	672
14	North Kyoga	162	374	109	645
15	Aswa West	103	347	177	627
16	Rwenzori West	175	302	117	594
17	Katonga	154	269	147	570
18	East Kyoga	136	325	92	553
19	Kigezi	126	247	119	492
20	Kiira	64	235	91	390
21	Bukedi North	89	181	40	310
22	North Westnile	40	190	54	284
23	Greater Bushenyi	66	141	65	272
24	Busoga North	74	117	22	213
25	Sipi	39	132	40	211
26	Aswa East	61	110	34	205
27	Rwenzori East	45	115	43	203
28	Kidepo	11	81	39	131
29	Mt. Moroto	19	51	16	86
	Total	4,179	12,487	6,942	23,608

IGANDA POLICE FORCE UGANDA POLICE FORCE UGANDA

THE UGANDA POLICE FORCE

ANNUAL CRIME REPORT 2023  $\bullet$  100

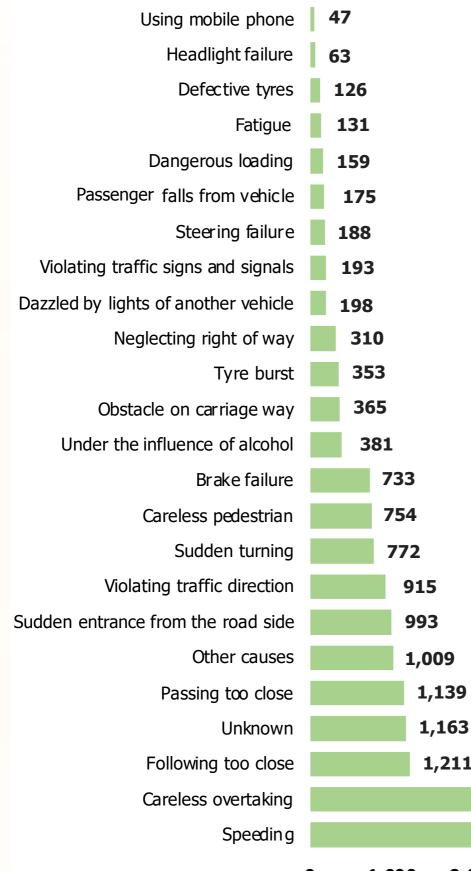




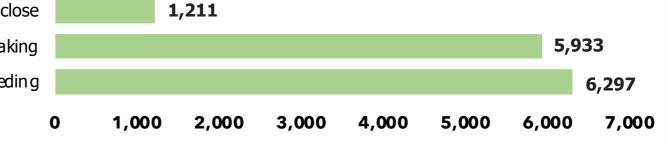
## 3.1.2. CAUSES OF CRASHES

In the year 2023, speeding and careless overtaking were the leading causes of road crashes, accounting for (**50%**) of total crashes registered.

#### FIGURE 56: MAIN CAUSES OF CRASHES







INTERVICE TOTAL TITLE TOTAL TOTAL

ANNUAL CRIME REPORT 2023 • 101

THE UGANDA POLICE FORCE





A total of **37,449** vehicles were involved in crashes out of which motorcycles were the most involved with **13,386** followed by motor cars with **10,398** and light omnibus with **2,663** as illustrated below;

#### TABLE 64: COMPARISON OF CLASS OF VEHICLES INVOLVED IN CRASHES JAN-DECEMBER 2023

S/No	Class of Vehicles	Fatal	Serious	Minor	Total
1	Motorcycles	2,498	9,668	1,220	13,386
2	Motor cars	808	4221	5369	10,398
3	Light Omnibus	325	1360	978	2,663
4	Light goods vehicles	370	923	750	2,043
5	Medium goods vehicles	361	681	762	1,804
6	Unknown	666	607	267	1,540
7	Trailers & Semi-Trailers	175	397	539	1,111
8	Dual-purpose vehicles	123	535	658	1,316
9	Heavy goods vehicles	206	377	529	1,112
10	Pedal cycles	135	381	38	554
11	Heavy Omnibus	69	150	152	371
12	Medium Omnibus	56	146	133	335
13	Fuel Truck	45	58	96	199
14	Tractors	49	124	27	200
15	Engineering plant	23	43	42	108
16	Tri-cycles	36	176	52	264
17	Pedestrian-controlled vehicles	17	16	12	45
	TOTAL	5,962	19,863	11,624	37,449

# 3.1.3. COMMON TRAFFIC & ROAD SAFETY OFFENCES AND NUMBER OF OFFENDERS HANDLED

A total of **528,025** traffic offenders were arrested for various offences compared to **456,993** offenders in 2022, giving a **15.5%** increase in the number of Traffic & Road Safety offenders.

Among the leading offences, driving a motor vehicle in a dangerous mechanical condition had the highest number of offenders with **99,068** followed by Obstruction on a road by loading or offloading with **95,676** offenders, Riding without a Valid Driver's Permit with **77,430** offenders, Careless Driving had **39,293** while Riding without a Crash Helmet had **37,160** offenders as illustrated below;

#### TABLE 65: TRAFFIC & ROAD SAFETY OFFENCES AND NUMBER OF OFFENDERS HANDLED (2022-2023)



	Offense			
S/No. Offence		2022	2023	
1	Driving a motor vehicle in a dangerous mechanical condition	92,029	99,068	
2	Obstruction on a road by loading or off loading	20,063	95,676	
3	Riding without a valid driver's permit	78,693	77,430	
4	Careless driving	39,447	39,293	
5	Riding without a crash helmet	41,224	37,160	
6	Driving without a valid driving permit	39,532	35,632	
7	Using or permitting use on road a m/v, trailer or engineering plant without any insurance law for that use	31,041	26,154	
	1 2 3 4 5 6	<ul> <li>Driving a motor vehicle in a dangerous mechanical condition</li> <li>Obstruction on a road by loading or off loading</li> <li>Riding without a valid driver's permit</li> <li>Careless driving</li> <li>Riding without a crash helmet</li> <li>Driving without a valid driving permit</li> <li>Using or permitting use on road a m/v, trailer or engineering plant</li> </ul>	20221Driving a motor vehicle in a dangerous mechanical condition92,0292Obstruction on a road by loading or off loading20,0633Riding without a valid driver's permit78,6934Careless driving39,4475Riding without a crash helmet41,2246Driving without a valid driving permit39,5327Using or permitting use on road a m/v, trailer or engineering plant31,041	

ANDA POLICE FORCE UGANDA P

THE UGANDA POLICE FORCE

ANNUAL CRIME REPORT 2023 • 102



		No. of Offe	nders
S/No.	Offence	2022	2023
8	Using a m/v for carriage of goods or passengers when not licensed to do so	23,808	25,048
9	Speeding	20,416	19,630
10	Using a hand-held mobile phone	11,325	18,436
11	Driving without warning signs or reflectors	16,161	12,162
12	Breach of operator's license	9,058	9,322
13	Interference with safe driving	6,954	8,113
14	Carrying more than one passenger on a motor vehicle	7,522	6,983
15	Dangerous loading	8,906	6,691
16	Using or permitting use on road a m/v whose registration plate is obscured	4,699	4,849
17	Passenger not wearing a safety belt	3,571	2,454
18	Permitting driving without a valid driving permit	1,161	2,003
19	Driving under the influence of alcohol	1,026	1,000
20	Permitting a person not enrolled as a student in a driving school to drive	124	752
21	Failing to give right of way to emergency m/v	117	81
22	Using a m/v for instructing learner driver without a valid certificate of fitness	78	59
23	Driving a public service vehicle without a valid badge	24	18
24	Failure to pay the prescribed penalty within 28 days	8	9
25	Failing to stop at a railway crossing	6	2
	Total	456,993	528,025

## **3.1.4. MONTHLY CRASHES AND FATALITIES (JANUARY – DECEMBER 2023)**

Most crashes were recorded December with **2,131** crashes followed by July with **2,099** crashes, whereas January recorded the least number with **1,787** crashes. Fatalities were highest in the month of July with **457** and lowest in November with **332** as shown in the table below;



#### FIGURE 57: MONTHLY COMPARISON OF CRASHES AND FATALITIES

DANDA POLICE FORCE UGANDA POLICE FORCE UGANDA

ANNUAL CRIME REPORT 2023 • 103

THE UGANDA POLICE FORCE

PROTECT & SERVE #ACR2023





## **3.1.5. OWNERSHIP OF VEHICLES INVOLVED IN CRASHES**

Majority of the vehicles involved in crashes were privately owned and these were **20,210** vehicles accounting for **87%** of all crashes followed by foreign registered vehicles with **846**, while vehicles from the Central Government were **255**. The ownership of **1,254** vehicles involved in traffic crashes was unknown.

S/No.	Ownership of vehicles	No. of Vehicles	Percentage
1	Private	20,210	82
2	Unknown	1,254	5.5
3	Foreign-Registered	846	6
4	Central Government	255	1.8
5	NGO	147	1.2
6	Unregistered	143	1
7	Local Government	92	0.7
8	Police	91	0.6
9	Army	76	0.5
10	Diplomatic	38	0.3
11	Parastatals	37	0.3
12	Prison	11	0.1
	Total	23,200	100

#### TABLE 66: OWNERSHIP OF VEHICLES INVOLVED IN CRASHES (JANUARY - DECEMBER, 2023)

#### TABLE 67: OWNERSHIP OF MOTORCYCLES INVOLVED IN CRASHES (JANUARY - DECEMBER, 2023)

S/No.	Ownership of vehicles	No. of Vehicles	Percentage
1	Private	12,057	88.6
2	Unknown	668	5.7
3	Foreign-Registered	263	2.04
4	Unregistered	169	1.6
5	Police	78	0.5
6	Central Government	50	0.4
7	Local Government	46	0.5
8	NGO	34	0.35
9	Army	7	0.1
10	Prison	7	0.1
11	Diplomatic	5	0.08
12	Parastatals	2	0.03
	Total	13,386	100

OLICE FORCE THE UGANDA POLICE FORCE

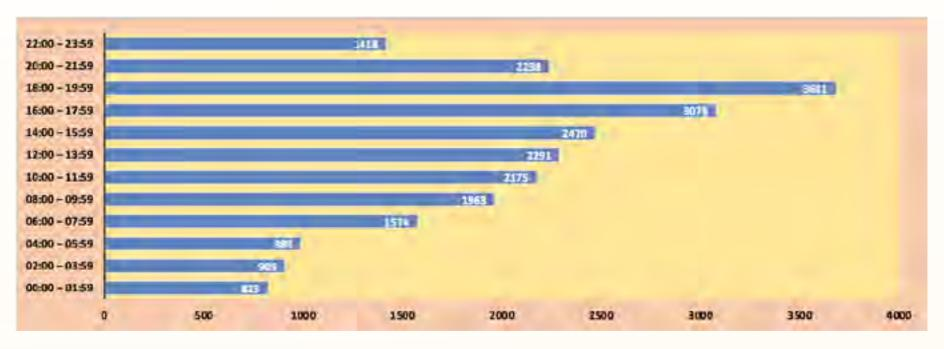
ANNUAL CRIME REPORT 2023 • 104





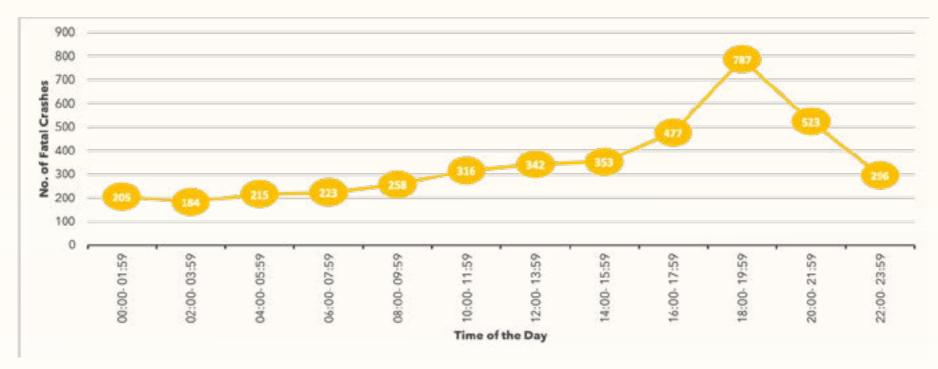
## 3.1.6. TIME OF CRASHES

A higher number of crashes occurred between 18:00hrs and 19:59hrs in 2023 and these were **3,681**. Relatedly, fatal crashes were also highest between 18:00hrs and 19:59hrs (**787 fatalities**).



#### FIGURE 58: CRASHES BY TIME OF DAY

#### FIGURE 59: FATAL CRASHES BY TIME OF DAY



## 3.1.7. ACCIDENT VICTIMS BY ROAD USER CATEGORY

There was a **6%** increase in the total number of persons that died as a result of road crashes from **4,534** in 2022 to **4,806** in 2023. The increase was majorly in the following categories; Motorcyclists, Passengers on motorcycles, Drivers, Pedestrians, Passengers in heavy omnibuses and Drivers.

#### TABLE 68: COMPARISON OF FATALITIES BY ROAD USER GROUP FROM 2019-2023

S/No.	Road User Category	2019	2020	2021	2022	2023
1	Pedestrians	1,485	1,258	1,384	1,579	1,675
2	Motorcyclist	1,064	1,146	1,390	1,404	1,520
3	Passenger on Motorcycle	422	409	528	552	614
4	Passengers in other vehicles	462	380	384	461	324
5	Driver	194	182	200	198	232


ANNUAL CRIME REPORT 2023 • 105

**THE UGANDA POLICE FORCE** 

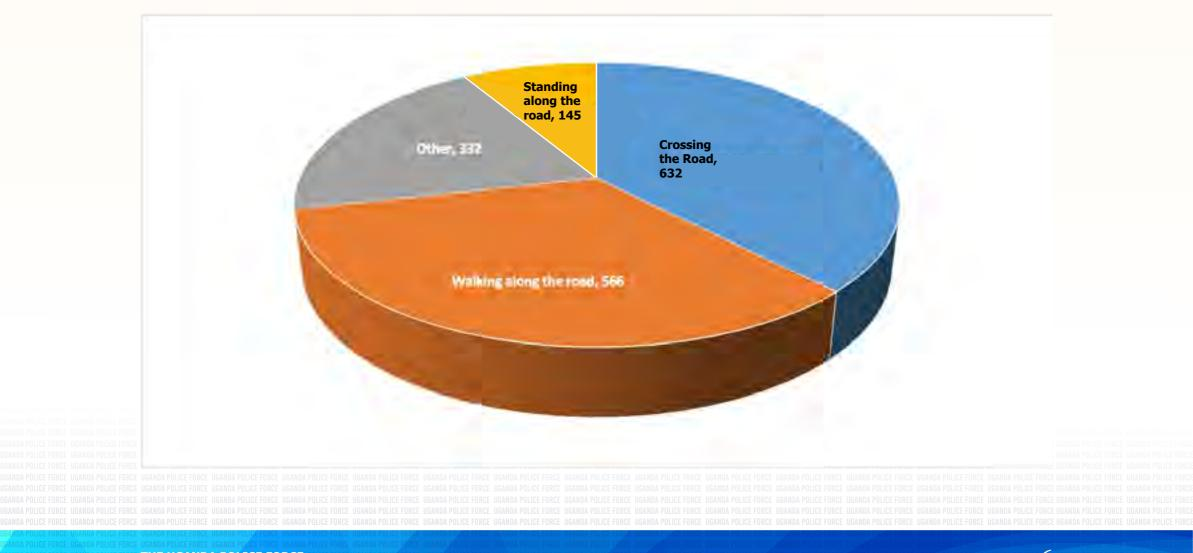


ANDA PULICE FURCE UGI Anda Police Force IIGI	ANDA PULICE FURCE. UGANDA PULICE FURCE. UGANDA PULICE FURCE. UGANDA PULICE FURCE. UGANDA PULICE FUR Anda police force. Uganda police force. Uganda police force. Uganda police force. Uganda police for	RCE UGANDA PULICE FURCE UGANDA PUL RCE UGANDA POLICE FORCE UGANDA POL	ICE FURCE UGANDA POLICE FURCE UI	GANDA POLICE FORCE UGANDA P Ganda Police Force uganda p	OLICE FORCE UGANDA POLICE	FORCE UGANDA POLICE FORC
S/No.	Road User Category	2019	2020	2021	2022	2023
6	Pedal cyclist	136	183	180	164	140
7	Others	N/A	N/A	N/A	N/A	120
8	Passenger in Light Omnibus	82	83	64	114	93
9	Passenger in Heavy Omnibus	27	12	16	38	54
10	Passengers in Tri-cycles	N/A	N/A	N/A	N/A	24
11	Passenger in Medium Omnibus	8	10	13	24	10
	Total	3,880	3,663	4,159	4,534	4,806

#### FIGURE 60: DEATH BY GENDER



#### FIGURE 61: PEDESTRIAN FATALITIES BY ACTIVITY



THE UGANDA POLICE FORCE

ANNUAL CRIME REPORT 2023 • 106

PROTECT & SERVE #ACR2023





The number of persons seriously injured in 2023 increased by **22.9%** from **11,079** in 2022 to **13,613** in 2023. The highest number of causalities were Passengers on motorcycles and motorcycle riders as illustrated in the table below;

S/No.	Road User Category	2022	2023	Percentage change
1	Motorcyclist	5,096	5,567	9.2
2	Passenger on Motorcycle	2,957	3,213	8.7
3	Pedestrians	2,820	3,123	10.7
4	Passengers in other vehicles	1,786	1,678	-6.1
5	Driver	1,043	1,073	2.9
6	Passenger in Light Omnibus	768	762	-0.8
7	Pedal cyclist	495	494	-0.2
8	Others	N/A	370	N/A
9	Passenger in Heavy Omnibus	171	260	52
10	Passenger in Medium Omnibus	91	122	34.1
11	Passengers in Tri-cycles	N/A	74	N/A
	Total	15,227	16,736	9.9

#### TABLE 69: COMPARISON OF PERSONS SERIOUSLY INJURED BY ROAD USER GROUP

#### **TABLE 70: COMPARISON OF PERSONS WHO SUSTAINED MINOR INJURIES**

S/No.	Road User Category	2022	2023	Percentage change
1	Motorcyclist	378	908	140.2
2	Passenger on Motorcycle	238	580	143.7
3	Pedestrians	232	483	108.2
4	Driver	206	379	83.9
5	Passengers in other vehicles	187	295	57.8
6	Passenger in Medium Omnibus	103	209	102
7	Passenger in Light Omnibus	136	112	-17.7
8	Passenger in Heavy Omnibus	108	83	-23.2
9	Others	N/A	76	N/A
10	Pedal cyclist	124	50	-59.7
11	Passengers in Tri-cycles	N/A	11	N/A
	Total	1712	3186	86.1

ANDA POLICE FORCE UGANDA P

ANNUAL CRIME REPORT 2023 • 107

THE UGANDA POLICE FORCE

PROTECT & SERVE #ACR2023





## **3.1.8. VALUE OF TICKETS ISSUED OUT TO OFFENDERS**

A total of **448,423** were issued to traffic offenders amounting to Ugx. **35,184,740,000/-** out of which Ugx. **35,864,300,000/-** was paid.

## **3.1.8.1. RECOVERY OF UNPAID FINES FROM EPS DEFAULTERS**

The operations against EPS defaulters were enhanced throughout the country and out of **Ugx. 41,451,520,000** worth of tickets issued to traffic offenders, **Ugx. 41,030,180,000/-** was collected.

#### TABLE 71: VALUE OF EPS TICKETS ISSUED OUT TO OFFENDERS AND RECOVERIES MADE IN 2023

S/No.	Month	Tickets issued out	Value of ticket issued out	Amount paid
1	January	53,454	3,965,700,000	2,708,730,000
2	February	47,925	3,561,840,000	2,852,900,000
3	March	43,214	3,387,640,000	4,065,930,000
4	April	38,344	3,104,400,000	1,957,750,000
5	Мау	42,164	3,460,860,000	2,189,680,000
6	June	36,586	3,005,980,000	4,819,450,000
7	July	40,742	3,306,540,000	5,012,640,000
8	Aug	48,963	3,710,480,000	5,012,790,000
9	Sept	46,651	3,687,760,000	3,532,750,000
10	October	50,380	3,993,540,000	3,711,680,000
11	November	53,684	4,225,260,000	3,776,870,000
12	December	25,921	2,041,560,000	1,388,640,000
	Total	528,027	41,451,520,000/-	41,030,180,000/-

## **3.1.9. STRATEGIES TO REDUCE ROAD CRASHES**

- i. Capacity Building of Traffic personnel
- ii. Road safety awareness
- iii. Digitisation of the Road Crash Database System
- iv. Community engagements.

ANDA POLICE FORCE UGANDA P

THE UGANDA POLICE FORCE

ANNUAL CRIME REPORT 2023 • 108

INTRUME FORCE VIGANOA POLICE F









In 2023, there was a **9.06%** reduction in the number of fires reported from **1258** in 2022 to **1144** in 2023. Out of the cases reported, **940** were handled by the Directorate, **189** minor were handled before arrival and **15** were false calls. **540** fires making **47.2%** were reported between 0600hrs and 1200hrs and **604** fires making **52.8%** were reported between 0001hrs to 0600hrs in the morning in 2023.

Majority of fires were registered in residential buildings followed by makeshift structures with a total number of **233** and **226** respectively. The directorate also registered a **23.1%** reduction in school fires from **65** cases in 2022 to **50** cases in 2023.

The major cause of most fires was Poor Cooking Methods especially misuse of charcoal stoves, cookers, deep fryers e.t.c with **200** fires followed by Negligence and Misuse of Wax candles, with **192** cases. Majority of fire occurrences were in Kampala Metropolitan Region with **814** cases.

КМР		2022	2023	% AGE INCREASE/ DECREASE
	CENTRAL	99	75	32.0
	NAKAWA	97	84	15.4
	RUBAGA	111	103	7.8
	KAWEMPE	128	86	49.0
	MAKINDYE	164	76	116
	WAKISO	112	120	7.0
	ENTEBBE	57	60	5.0
	MUKONO	110	107	2.8
	MPIGI	98	103	4.9
Total		976	814	
OTHER RE	GIONS			
WEST NILE		18	15	20.0
ASWA		15	12	25.0
NORTH KYC	DGA	14	10	40.0
EAST KYOG	A	10	14	40.0
KIDEPO		8	10	44.0
ELGON		10	9	10.0
BUKEDI		18	16	11.1
KIRA		11	24	54.1
WAMALA		14	10	4.0
RWIZI		22	19	15.7
GREATER M	IASAKA	21	38	12.5
KIGEZI		20	18	11.1
GREATER B	USHENYI	11	17	35.2
RWENZORI	EAST	10	24	23.1
RWENZORI	WEST	13	16	23.07
SAVANNAH		18	15	20.0
ALBERTINE		19	11	72.7
KATONGA		11	09	22.2
SEZIBWA		10	13	23.1
BUSOGA EA	ST	11	15	8.3
BUSOGA NO	DRTH	09	15	30.8
TOTAL		282	330	
GRAND TO	DTAL	1258	1144	9.06%

#### **TABLE 72: FIRE CASES BY REGION**

ANDA POLICE FORCE UGANDA P

THE UGANDA POLICE FORCE

ANNUAL CRIME REPORT 2023 • 110





#### **4.1.TOP 10 DEVASTATING FIRES RESPONDED TO IN 2023**

- 1. Speke Resort Munyonyo, Makindye Ssabagabo Kampala;
- 2. Equatorial Mall Bombo Road, Kampala Central Division;
- 3. Equity Bank, Wandegeya Branch Kampala;
- 4. Dolphin Suites Hotel, Bugolobi, Nakawa Division;
- 5. Das Aviation School, Entebbe, Wakiso District;
- 6. Nakivubo Guest House, Owino View Village, Nakasero IV, Kampala Central Division;
- 7. Superior Complex Building, Ben Kiwanuka Street, Kampala Central Division;
- 8. Upper Market Building, Nakasero Market, Kampala Central Division;
- 9. Seroma Mall, Nakasero, Kampala Central Division;
- 10. Original Shauri Yako Building, Kampala Central Division;
- 11. City House, Plot 12, Luwum Street, Kampala Central Division;

Residential buildings still top the list of fire prone facilities accounting to **20.4%** of fires registered. However, schools come first on the list of fire high risk facilities. A total of 34 deaths were registered in fires, out which **30** were in school fire and **55** lives saved. There has also been an increase of fuel tank fires from **04** in 2022 to **13** cases in 2023, the most recent case being on Northern by pass, Busega Town Council, Rubaga South, Kampala District.

S/No	Cause	No. of cases
1	Negligence /candle wax	192
2	Poor cooking habits (charcoal stoves, cookers, etc)	200
3	Causes not readily established / Under investigation	198
4	Arson	140
5	Electrical short circuit	134
6	Electrical appliances left unattended to	101
7	Overheating	23
8	Electrical welding & Gas cutting	40
9	Uncontrolled burning	20
10	Flammable fuel spillage	13
11	Sparks	40
12	Gas cylinder explosion	02
13	Terrorist Act (Kasese)	01
	TOTAL	1,104

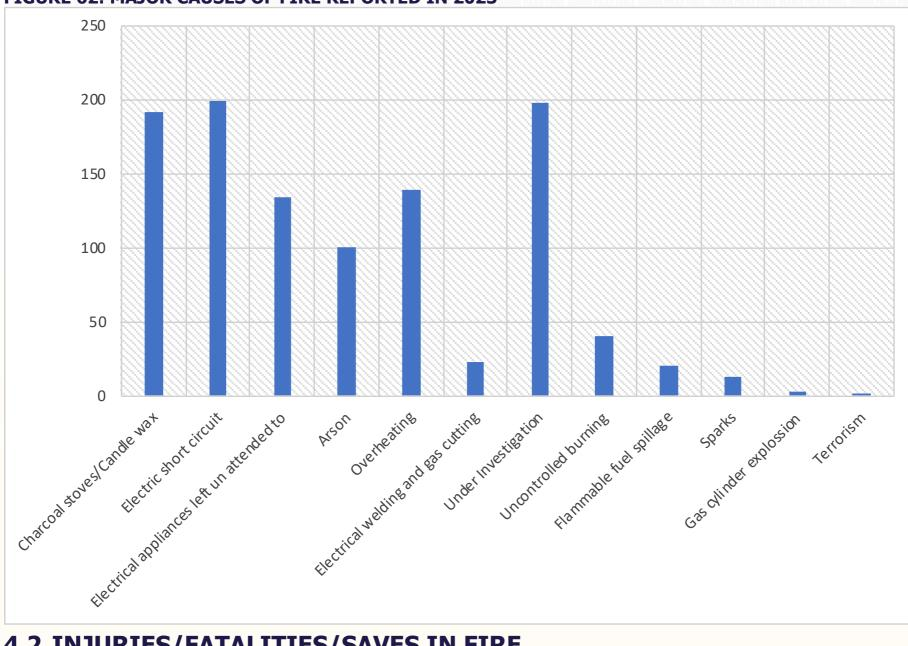
#### **TABLE 73: MAJOR CAUSES OF FIRES REPORTED IN 2023**

IN LUISE FORCE UGANDA POLICE FORCE UGANDA POLI

ANNUAL CRIME REPORT 2023 • 111

**THE UGANDA POLICE FORCE** 





#### **FIGURE 62: MAJOR CAUSES OF FIRE REPORTED IN 2023**

#### **4.2.INJURIES/FATALITIES/SAVES IN FIRE**

There was an increase in death from fires from 64 cases in 2022 to 100 cases in 2023. The numbers of women dying in fires dropped by **01** from **23** in 2022 to **22** in 2023. The directorate also managed to save **806** lives from fire.

		2022		2023							
Lives saved	Male	Female	Total	Male	Female	Total					
	150	121	271	606	200	806					
Lives Lost	41	23	64	78	22	100					

#### **TABLE 74: LIVES SAVED AND FATALITIES REGISTERED IN FIRE**

#### **4.3. RESCUE EMERGENCIES**

In 2023, the Directorate registered a sharp increase in emergency rescue calls from **394** in 2022 to **624** representing 38.5% increase. Out of the 624 calls received in 2023, 500 calls were handled by the Directorate, while **100** calls were handled before arrival of the response teams and **24** were false calls.

The most frequent hazards, where emergency rescues were conducted were Pits (closed/open), Valley dams/ Fish ponds, Road Traffic accidents, Trenches, Ditches and channels, Septic tanks, Collapsed buildings, Floods, Lakes and Rivers among others as illustrated below;

THE UGANDA POLICE FORCE

ANNUAL CRIME REPORT 2023 • 112

**PROTECT & SERVE #ACR202** 





#### TABLE 75: AREAS WHERE EMERGENCY RESCUES WERE EFFECTED

S/No	Hazard	No of Rescues
1	Pits (open/Closed)	200
2	Valley dams/fish ponds	140
3	Trenches, Ditches and Channels	72
4	Septic tanks	58
5	Collapsed structures/Soil/Quarry	42
6	Lakes and rivers	26
7	Road Traffic Accidents	20
8	Floods	19
9	Forced entry	09
10	Electric installation	06
11	Trees, House Tops	06
12	Electric shock	02
	Total	600

#### TABLE 76: LIVES LOST AND SAVED DURING RESCUE OPERATIONS IN 2023

		2022		2023							
Lives saved	Male	Female	Total	Male	Female	Total					
Lives saved	150	146	296	226	118	344					
Lives lost	100	42	142	140	58	198					



NIDA POLICE FORCE UGANDA P

ANNUAL CRIME REPORT 2023 • 113

THE UGANDA POLICE FORCE





**Part B** 



Forensic Services



Maritime Crimes 06





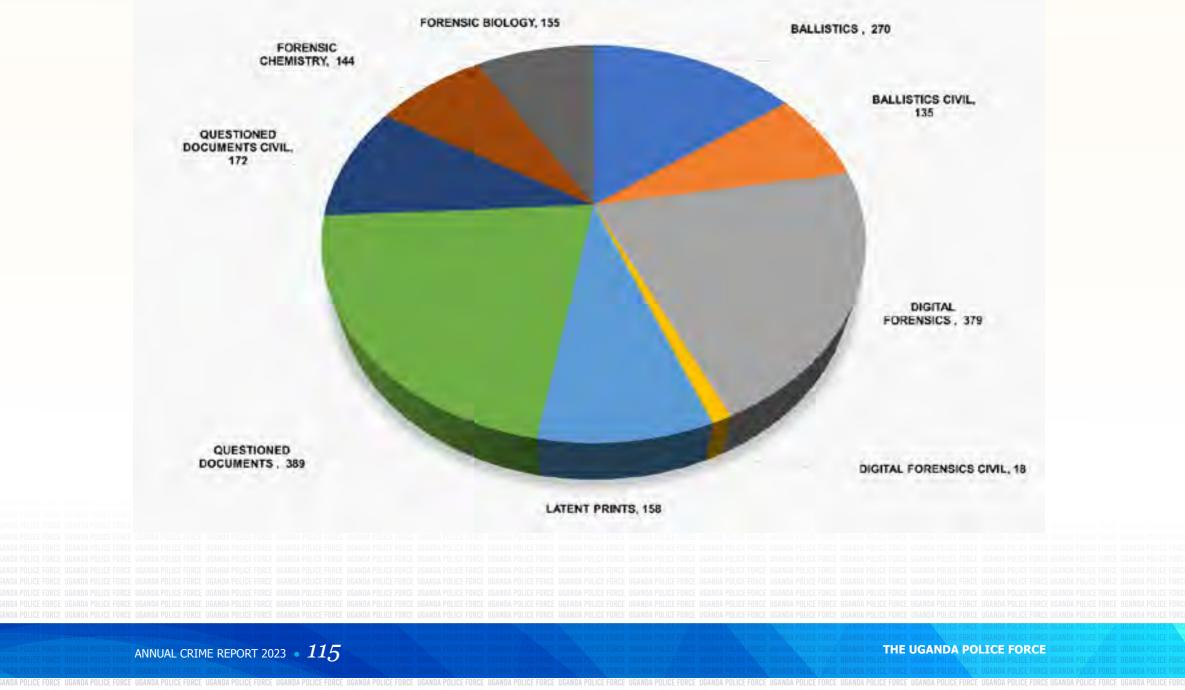
The use of advanced scientific techniques acquired since 2019 has significantly enhanced the demand for forensic

services from **165,001** requests in 2022 to **211,396** requests in 2023 thus signifying a **28%** increment. From January to December 2023, **1,820** expert reports were issued, **181,384** Police Clearance Certificates and **39,041** crime scenes processed, an increase from **25,552** crime scenes in 2022. The case clearance rate now stands at **60.81%** up from **49.09%** in 2022.

ANNUAL CRIME REPORT 2023 • 114



#### FIGURE 63: FORENSIC REPORTS ISSUED





#### 31 32 FEB MAR BALLISTICS DIGITAL FORENSICS APR MAY JUNE JUL AUG SEPT OCT NOV «LATENT PRINTS «QUESTIONED DOCUMENTS «FORENSIC CHEMISTRY «FORENSIC BIOLOGY -TOTAL CRIMINAL REQUESTS JAN DEC

FIGURE 64: NUMBER OF LABORATORY-BASED FORENSIC SERVICE REQUESTS RECEIVED IN 2023

PROTECT & SERVE #ACR2023





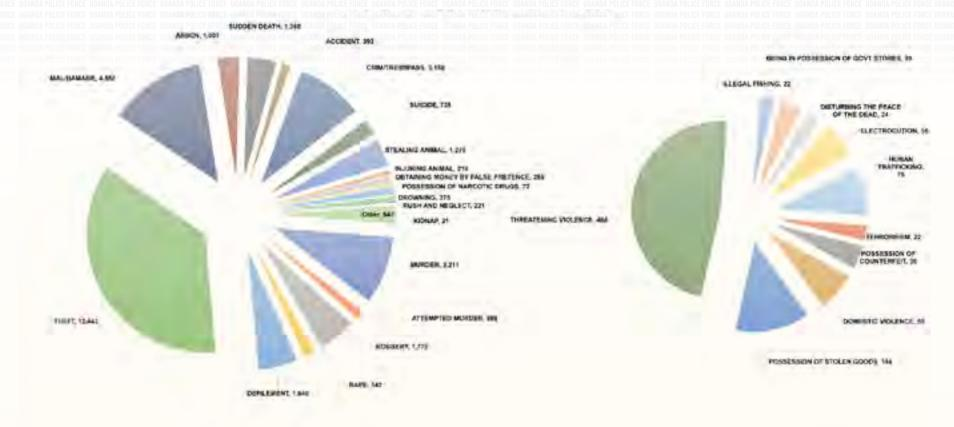
#### FIGURE 66: POLICE CLEARANCES PROCESSED IN 2023



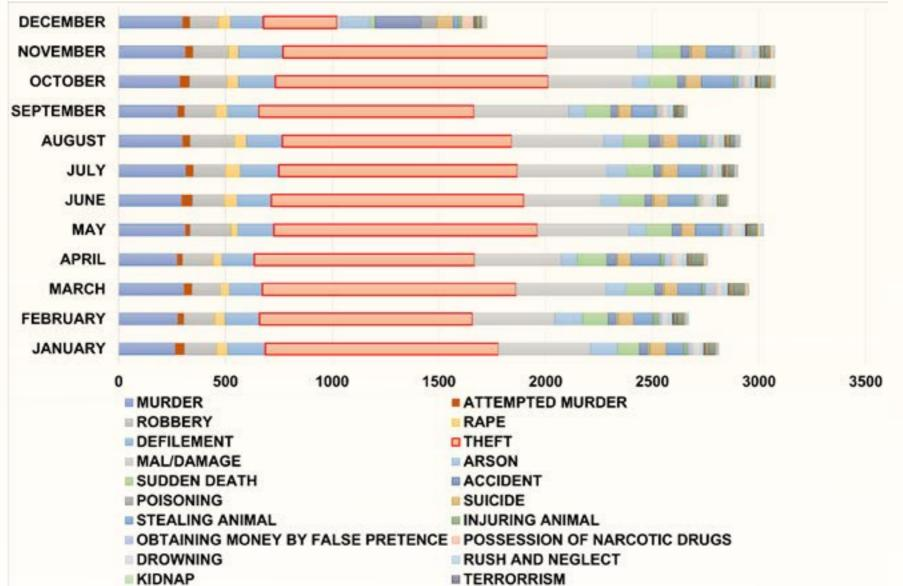




#### FIGURE 67: CATEGORY OF CRIME SCENES PROCESSED



#### FIGURE 68: CATEGORY OF CRIME SCENES PROCESSED PER MONTH



POSSESSION OF COUNTERFEIT

POSSESSION OF STOLEN GOODS

ILLEGAL FISHING

DISTURBING THE PEACE OF THE DEAD HUMAN TRAFFICKING

DOMESTIC VIOLENCE **THREATENING VIOLENCE** BEING IN POSSESSION OF GOVT STORES ELECTROCUTION

ANNUAL CRIME REPORT 2023 • 117

THE UGANDA POLICE FORCE



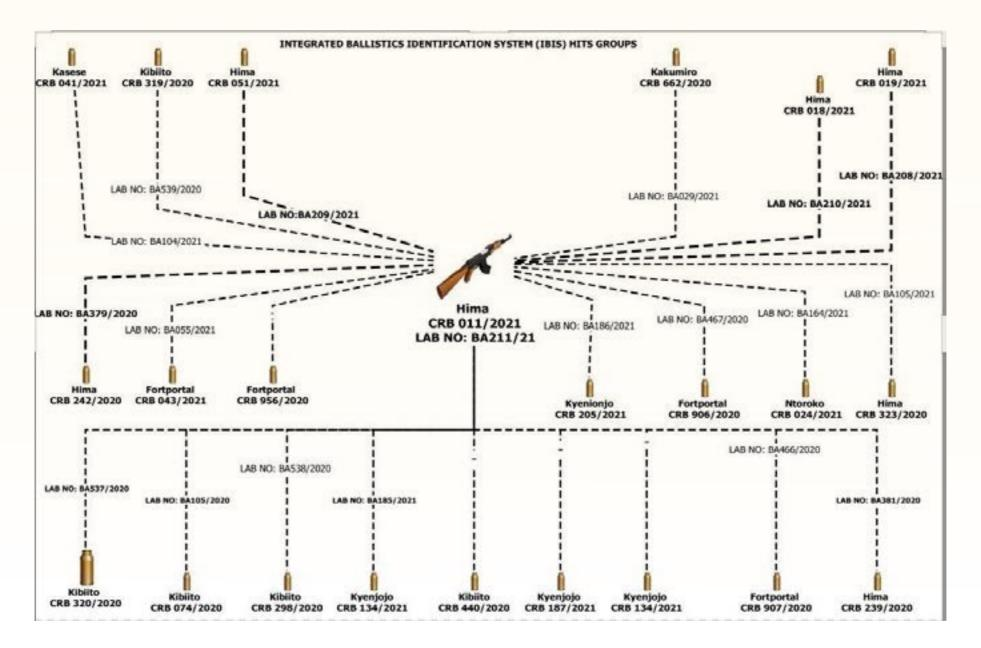


As part of the ePIS project, the Identification Bureau established under the Identification of Offenders Act (CAP 119) is poised to be digitised into an Electronic Identification Bureau (eIB). In addition, stakeholders in the criminal justice system are in final discussions to strengthen and improve data quality and standardisation to enhance coordination system(s) on crime and criminal justice statistics. This will further enhance the importance of forensic records in the wider administration of justice.

The Integrated Ballistic Information System (IBIS) has been able to link thirty (**30**) firearms to eighty-six (**86**) gun related incidents. Five (**05**) of these firearms were legally registered while a total of twenty- five (25) were illicitly acquired by criminals. In Old Kampala Division, an individual Glock pistol with brand mark UG IND LTY514 02324 registered to Kadala Nsubuga Mustafa was linked to five (**05**) robberies in the period under review. As of 18 December 2023, **92.2%** of all legally issued firearms to Police, Prisons, Private Security and Privately owned firearms had been "fingerprinted" in accordance with H.E. The President's directive issued in 2018 to document all firearms on IBIS.

In the cases involving attacks on police stations and security personnel, IBIS was instrumental in availing the required forensic intelligence in pursuit of perpetrators many of whom are before courts of law and court martial. In the period under review, the Ballistics & Toolmarks team received a total of **276** requests for analysis and was able to process all cases with a lead-time of 14 working days. However, there was a **19.4%** increase in the number of requests received for firearm examination compared to 2022.

#### FIGURE 69: HOW A FIREARM WAS LINKED TO 22 DIFFERENT SHOOTING INCIDENTS IN THE RWENZORI REGION USING THE IBIS GUN FINGERPRINTING SYSTEM



IANDA POLICE FORCE UGANDA POLICE FORCE UGANDA

THE UGANDA POLICE FORCE

ANNUAL CRIME REPORT 2023  $\bullet~118$ 

# MarineMarineCrimeCrime176OffencesHandledDrowningInformationRobbery24 cases



Thefts **13** cases

THE UGANDA POLICE FORCE







#### **6.1. MARITIME CRIMES**

#### TABLE 77: INCIDENTS HANDLED BY THE POLICE MARINE (JANUARY - DECEMBER 2023)

Incidents	Jan	Feb	Mat	Apr	May	Jun	Jul	Aug	Sep	Oct	Nov	Dec	Total
Drowning	14	12	06	17	11	09	12	10	11	14	10	12	138
Robbery	06	03	05	04	02	02	01		01		05	01	30
Armed Robbery					01	02	02				01		06
Boat Capsizing			02	01	01			02	01				07
Wild Animals		01		02	01	01	02			01		01	09
Murder											01		01
Theft	02	05	01	01			01	01	02			01	14
Assault					01								01
Arson		02									01	01	04
Total	22	23	14	25	17	14	18	13	15	15	18	16	210

# TABLE 78: DEAD BODIES RECOVERED AND PERSONS RESCUED IN WATER BODIES (JANUARY - DECEMBER2023)

Gender	Jan	Feb	Mat	Apr	May	Jun	luC	Aug	Sep	Oct	Νον	Dec	Total
Dead													
Male Adults	16	13	35	24	19	16	20	20	18	13	13	10	217
Male Juvenile						03			02	02	01	04	12
Female Adults								10			01		11
Female Juvenile										02		01	03
Total	16	13	35	24	19	19	20	30	20	17	15	15	243
Rescued													
Male Adults	09	04	40	20	24	58	15	30	29	05	12	19	265
Male Juvenile									01	01			02
Female Adults			10	05	06	21		13					55
Female Juvenile										01			01
Total	09	04	50	25	30	79	15	43	30	07	12	19	323

ANDA POLICE FORCE UGANDA P

THE UGANDA POLICE FORCE

ANNUAL CRIME REPORT 2023 • 120







**7.1.CANINE UNIT** 

Uganda Police Canine Unit is a specialised Unit that works hand in hand with other Departments of Police to prevent, Detect and Investigate crime. The Unit also gives support functions to the anti-narcotics Department by providing narcotics Detection Dogs at Entebbe International Airport and other border points with Explosive Detection Dogs to the Directorate of Counter Terrorism. Since 2010, the Unit undertook an ambitious expansion program to ensure that every Police Station around the Country has at least two (**02**) Sniffer Dogs. This expansion was achieved through Operationalisation of a breeding and Training program at Nagalama.



THE UGANDA POLICE FORCE



The percentage coverage of the Canine Unit in the Uganda Police Force countrywide is **46%**.



# 7.1.1. PERFORMANCE OF THE CANINE UNIT ON TRACKING, NARCOTICS DETECTION AND EXPLOSIVE DETECTION DOGS

#### **TABLE 79: TRACKING ACTIVITIES**

	JAN	FEB	MAR	APR	ΜΑΥ	JUN	JUL	AUG	SEP	ост	NOV	DEC	TOTAL
Number of Tracking Cases performed	1,615	1,649	1,638	1,754	1,907	1,909	1,827	1,587	1,612	1,825	1,701	1,873	20,897
Number of Persons Arrested	1,324	1,307	1,274	1,466	1,472	1,457	1,353	1,206	1,282	1,425	1,346	1,429	16,341
(i) Males	1,110	1,069	1,066	1,216	1,225	1,245	1,157	1,023	1,080	1,185	1,107	1,217	13,700
(ii) Females	136	130	128	150	173	132	132	110	131	164	168	138	1,692
(iii) Juveniles	78	108	80	100	74	80	64	73	71	56	90	75	949
(a) Males	61	70	66	90	65	73	64	70	57	55	70	74	815
(b) Females	17	38	14	10	09	07	-	03	14	06	13	03	134
Number of persons taken to Court	496	514	447	484	522	530	493	449	344	514	465	480	5,738
Number of exhibits recovered	619	481	538	621	624	523	416	441	537	551	548	655	6,554

#### **TABLE 80: EXPLOSIVE AND NACORTIC DETECTION ACTIVITIES**

		JAN	FEB	MAR	APR	MAY	JUN	JUL	AUG	SEP	ост	NOV	DEC	TOTAL
No. of on call response on abandoned items	Avipol	12	09	07	11	06	12	06	17	14	08	18	22	142
No. of responses on suspicious flights	Avipol	16	18	17	08	08	14	14	19	14	14	14	12	168
No. of on call responses on suspicious cargo	Avipol	209	231	215	184	215	187	254	252	285	292	250	260	2,834
No. of K-9	Avipol	11	02	03	14	06	06	15	09	11	06	06	29	118
sweeps performed	K-9 Hqters	40	37	31	38	35	12	56	71	124	81	16	89	630

HILL FORCE UGANDA POLICE F

ANNUAL CRIME REPORT 2023 • 123

THE UGANDA POLICE FORCE

PROTECT & SERVE #ACR2023



**Part C** 







Community Policing Strategies for Enhanced Crime Prevention & Reduction

Appendices

ANNUAL CRIME REPORT 2023 • 124





# 08

#### **8.1.COMMUNITY POLICING**

During the year 2023, community mobilisation and sensitisation were conducted including through **2,417** radio talk-shows, **141** TV Talk-shows and **1,314** school outreaches. Community policing were conducted in all districts/divisions and as at the end of November 2023, community policing activities were extended to **8,894** villages countrywide.

Community Policing was conducted in prone regions in Greater Masaka, North Kyoga, Rwizi, Aswa East, Busoga East, West Nile and North West Nile in the Districts/Divisions of Kalungu, Masaka, Lira, Oyam, Kole, Ibanda, Kazo, Kitgum, Pader, Agago, Bugiri, and Bidi bidi, Rhino, Imvepi, Palorinya, Lobule and Panyadoli refugee settlements.

To strengthen the police-community relations and bridge the communication gaps between the police and refugees, **30** (5F) Language Assistants from Bidi Bidi, Rhino, Imvepi, Palorinya and Lobule refugee settlements were recruited and trained on language translation and interpretation.

In line with the government decision on the need

Concerted efforts were taken to enhance customerfriendly services to the citizens and in that regard, **98** (31F) police officers in the Savannah region were trained on complaint management, feedback and accountability mechanisms.

# 8.2. INFORMATION AND PUBLICATION

Endeavours were made to popularise policing programs and to profile and compile good institutional practices (best practices) including through the publication of Quarterly Police Habari Magazines, books and journals on police-community related programmes and activities.

The information published quarterly helped in Traffic Management to control carnage, Pacification of Karamoja through Joint security operations, fighting Trafficking in person and Bridging the Gap between UPF and the Public by giving the public information needed to respond and prevent crime in the community.

#### **8.3. POLITICAL EDUCATION**

Ideological Rectification campaigns for mindset change and ethical policing were conducted in West Nile, KMP, Kiira, Busoga East, Busoga North, Albertine, Elgon, Bukedi South, Sipi, Gulu west, Great Bushenyi and Rwenzori west in the Districts/ Divisions of Iganga, Tororo, Busia, Mbale, Bugiri, Kamuli, Kaliro, Buyende, Rubirizi, Mitoma, Bushenyi, shema, Fortportal, Ntoroko, Hoima, Masindi, Gulu west, Gulu North, Gulu CPS, Nwoya, Nebbi, Ayivu West, Ayivu East, Arua, Nagalama, Entebbe and Mukono.

to bring services nearer to the people, especially through the sub-county model of policing, **40** community liaison officers (CLOs) were recruited, trained and deployed at all sub-counties in Greater Masaka region to conduct community policing at the local levels. The same approach will be adopted and rolled out to all the remaining **27** regions. The induction and deployment of the new officers raises the number of CLOs in the country to **284** officers (including **48** females), which is still inadequate.



**THE UGANDA POLICE FORCE** 



As a way of rejuvenating the ideological Barazas, Political commissars nominated by the Unit commanders were also inducted at Kibuli Police Training school. A total of **39** Officers (9F) were inducted to help in enhancing patriotism, nationalism and ethical policing rooted in the UPF core values through Barazas at the Respective Police Districts and Divisions.

Police officers in various specialized units were guided and mentored on ideological clarity, conviction and police professional ethics in Entebbe, Nsambya, Fire Brigade, Naguru and Ntinda Barracks communities. Ideological Barazas were also rejuvenated in the specialized units of KMP specifically VIPPU CT and Marines. **556** Police personnel were in attendance during these Barrazas.

Barracks action teams were established and oriented to handle all issues involving spouses and families of police officers resident in the barracks. These Teams were established in Naguru, Kireka, Ntinda, Entebbe, Tororo,Busia, Bugiri, Iganga, Kamuli, Jinja, Hoima, Masindi and Mbale respectively. A total of **150** members of the team were established and oriented to enhance indigenous methods of conflict Management to promote cohesiveness in the Police personnel Residences.

Alongside the Teams were Phycho- social clinics conducted in Kwen, Kapchorwa, Busia, Mbale, Kamuli, Tororo and Naguru,Kireka and Ntinda Barracks targeting spouses of police personnel. **700** spouses of Police officers were sensitised in Positive Parenting and Mobilised to form income-generating groups to contribute to household income.

# 8.4. CHILD AND FAMILY PROTECTION

Gender-based violence and violence against children

#### 8.4.1. EDUCATION AND WELFARE

PROTECT & SERVE #ACR2023

In line with fast-tracking the Presidential Directive of establishing Regional Police Primary, Secondary and Vocational Schools for children of Police officers and enhancing their education and welfare, preparatory plans including site visiting, consultations, review meetings, coordination, benchmarking, profiling and compiling the bio-data of children of Police officers were made in Greater Masaka, Elgon and KMP on the possibility of enhancing the education and welfare of children of Police officers.


The schools inspected were Ntinda Police Children Schools, Masaka Police Children, Kito Pioneer, Kibuli and Usaamah Primary School to ascertain the numbers of Police officers' children being educated in police children schools. It was established that out of a population of **4,697** (four thousand six hundred and ninety seven) Pupils in five (**05**) schools visited, **3,061** (three thousand sixty one) are children of Police officers.

Site visitation was conducted at Wanale Secondary School, Grace Secondary School in Elgon and St Banabas Miganda. Plans to Renovate Kikandwa into a Police Secondary School is also underway for the Central Region.

still remains a major problem in many parts of the country. The Department of Child and Family Protection in coordination with other partners raised awareness and followed up cases involving child and family protection in various parts of the country including in; Rwizi, Bukedi South, Bukedi North, Busoga East, Busoga North regions especially in the districts/divisions of Mbarara, Ntungamo, Bwizibwera, Tororo, Busia, Kibuku, Butebo, Kamuli, Buyende, Kaliro, Iganga, Bugiri and Namutumba.

THE UGANDA POLICE FORCE







CRIME PREVENTION & REDUCTION







#### 9.1. STRATEGIES FOR CRIME PREVENTION AND REDUCTION

The UPF continues to contribute towards reducing crime in society through the following broad strategies.

#### a. Ensuring institutional functionality

UPF is in the process of reviewing its doctrine, posture, practices, procedures to ensure that its level of functionality meets public expectation. Key among these reforms is the reorganisation of deployment of resources based on the sub-county policing model that shall ensure existence of basic capacity to counter crime in each of the sub-counties.

#### b. Enhancing Community Policing

This does not only enhance the functionality of the Police force but also empowers the community to identify and report criminal activity in addition to supporting and monitoring the work of law enforcement agencies leading to a reduction in crime.

### c. Strengthening investigations and crime inteligence

The strategies aimed at enhancing crime inteligence and investigations are targeting improving the turnaround time and the quality of inquiries:

#### i) Digitisation

Automation of processes will improve efficiency across the UPF. This is to start with the digitisation of the investigation process right from when a crime is reported to when a convict has completed service of a sentence. It shall ease reporting, detection, tracking, supervision, follow-up and analysis of crime which will improve both crime prevention and investigation besides saving institutional resources that can then be applied elsewhere.

#### iii) Gaps in the justice chain

Gaps in the justice chain adversely affect successful and timely conclusion of investigations and securing convictions. The UPF will continue to advocate for a system – wide improvement across the justice chain.

#### iv) Skilling

Training of detectives needs to be continuous so as to stay ahead of the criminals. In addition to the basic training, a CID training facility for specialised courses is to be set up.

#### v) Tooling

The force is devising means to make available all the basic forms and books key to the conduct of inquiries. It also intends to provide specialised equipment to support investigations.

#### vi) Gaps in funding and mobility

In order to address the case backlog, a deliberate effort to fund investigations is a priority. This will include mobility and financial enhancement to crime inteligence, investigations and counter terrorism.

#### iv. Better management of exhibits

The manner in which exhibits are presently managed adversely affects inquiries and the quality of evidence tendered in Court. In addition to development of manuals on exhibit management, the force is establishing exhibit yards at the regional level so as to ensure that the integrity of exhibits is not compromised.

# v. Continued emphasis on Prosecution led investigations

#### ii) Recruitment of more detectives

The detective case load stands at **1** detective to **39** cases which is high compared to the UN recommended ratio of **1** detective to **12** cases which affects both the quality and speed of investigations. To mitigate this, more detectives are to be recruited into CID as the UPF strength grows. Prosecution-guided investigations should result in more focused inquiries and hence efficiency and better evidence. Collaboration with the Office of the DPP, Auditor General, Attorney General, IGG, Judiciary, Prisons, and other key stakeholders in the justice sector shall be enhanced to improve performance.

**THE UGANDA POLICE FORCE** 







#### f. Review and documentation of procedures

In order to address the various gaps in the system and to accommodate many of the innovations adopted, the UPF will undertake a review of all practices and procedures to ensure compliance/ compatibility. Good practices are to be documented in procedure manuals.

# g. Enhanced application of science in investigations

UPF is continually integrating the use of science in investigations to support traditional methods of relying on witnesses and confessions. The scientific tools include CCTV cameras, application of forensic science, canine, telephone tracking equipment etc. The plan is to have these widely available across the country fully manned by personnel who can exploit them maximumly.

#### h. Training and Capacity Building

UPF continues to undertake several trainings at both strategic, operational and tactical levels to enhance performance. However, gaps in training remains a challenge.

#### i. Improvement of welfare

The UPF intends to provide a decent working environment, decent accommodation, reasonable remuneration, basic medical care, education for children of personnel, psychosocial support, enhancement of family income among others all aimed at raising personnel morale.

#### j. Budget

The finances presently provided to the UPF are inadequate. The UPF therefore is going to continue to engage and lobby all stakeholders both within and outside government to increase allocation of resources

to the force.

MIDA POLICE FORCE UGANDA P

ANNUAL CRIME REPORT 2023 • 129

**THE UGANDA POLICE FORCE** 



#### **APPENDIX I: CRIME BY CRIME ANALYSIS**

ES	F		D CASES			PE	RFOMAN	CE					Р	ERSONS	TAKEN 1	O COUR	T				
ENCI					ed			ed	. <u>.</u>	ACCUS	D CHAR	GED	ACCUS	ED CON	VICTED		1				
NCID	Cases	der	ted	en to	omitt A	н s	ч	miss	pending	Male		Femal	е	Male		Femal	e		Ð	rial	
CASE/CRIME INCIDENCES	Totals	Cases under Inquiry	Not Detected NPW	Cases taken to court	Cases submitted toDPP/RSA	Cases with convictions	<ul> <li>Cases with Acquittals</li> </ul>	Cases Dismissed	Cases Court	Adult	Juven.	Adult	Juven.	Adult	Juven.	Adult	Juven.	3 Acquitted	bischarged	Awaiting Trial	
	1	2	3	4	5	6	7	8	9	10				11				12	13	14	
HOMICIDES MURDER BY SHOOTING	- 300	- 170	- 72	- 57	-	-	-	- ว	-	-	-	-	-	- 4	-	-	-	-	-	- 01	
MURDER BY MOB	300	1/0	73	57	112	2	1	3	51	95	-		-	4	-	-	-		10	81	
ACTION	1,039	798	127	114	290	1	-	1	112	214	2	17	-	1	-	-	-	-	2	230	
MURDER BY POISONING	110	55	12	43	66	-	-	-	43	42	2	16	-	-	-	-	-	-	-	60	
MURDER AGGRAVATED Domestic violence	242	104	16	122	135	8	-	3	111	100	3	33	1	2	-	6	-	-	6	123	
MURDER BY ARSON	38	20	9	9	22	1	-	-	8	15	1	1	-	1	-	-	-	-	-	16	
MURDER BY STRANGULATION	414	256	27	131	191	1	-	1	129	165	-	25	-	2	-	-	-	-	2	186	
MURDER BY HACKING	266	176	12	78	109	1	-	-	77	122	3	10	-	1	-	-	-	-	-	134	
MURDER BY STABBING	257	124	18	115	144	3	-	-	112	132	2	12	-	4	-	1	-	-	-	141	
MURDER BY BLUNT Object	356	217	32	107	191	3	-	-	104	125	1	15	-	3	-	-	-	-	-	138	
MURDER THROUGH Assault	1,142	613	112	417	556	12	1	4	400	504	9	52	3	15	-	1	1	1	1	549	
RITUAL MURDERS	84	66	7	11	14	-	-	-	11	14	-	4	-	-	-	-	-	-	-	18	
SUB TOTAL (Homicides)	4,248	2,599	445	1,204	1,830	32	2	12	1,158	1,528	23	186	4	33	-	8	1	2	21	1,676	
ECONOMIC CRIMES	-	-	-	-	-	-	-	-	-	-	-	-	-	-	-	-	-	-	-	-	
EMBEZZLEMENT	101	77	9	15	56	-	-	1	14	12	3	2	-	-	-	-	-	-	1	16	
CAUSING FINANCIAL Losss	49	36	5	8	26	4	-	1	3	20	-	3	-	-	-	-	-	-	1	22	
ABUSE OF OFFICE	42	29	4	9	29	-	-	1	8	8	-	5	-	-	-	-	-	-	1	12	
COUNTERFEITING	262	117	56	89	139	23	1	19	46	96	1	1	-	25	-	-	-	3	20	50	
FORGERIES & UTTERING OF DOCUMENTS	868	538	148	182	696	45	-	16	121	213	1	36	-	38	2	7	-	1	20	182	
ISSUING FALSE Cheques	135	85	33	17	67	4	-	1	12	19	-	2	-	6	-	-	-	-	-	15	
BANK AND OTHER Corporate frauds	43	37	3	3	14	1	-	-	2	6	-	3	-	1	-	-	-	-	-	8	
OBTAINING BY FALSE Pretences	10,709	5,343	2,315	3,051	5,806	1,022	40	347	1,642	2,905	9	370	1	1,016	2	89	-	46	357	1,775	
CYBER (COMPUTER) CRIMES	245	133	51	61	127	14	1.100 FO	2	44	60	FORCE UGA FORCE UGA	17	RCE UGANDA RCE UGANDA	9	uganda po	5	SANDA POLIC	FÜRCE UGA	4	59	
LAND FRAUD	289	136	81 NOA PO	72	193	01 <b>8</b> e ugani	A POLICE FOR	CE <mark>8</mark> GANDA F	0155FORCE	81	FORCE UGAI	0. <b>14</b>	RCE UGANDA	PO <b>7</b> ce forc	USANDA PO	LICI FORCE U	GANDA POLIC Ganda Polic Ganda Polic	F <b>1</b> RCE UGA	10	77	

THE UGANDA POLICE FORCE

ANNUAL CRIME REPORT 2023 • 130

				NCES IM	POSED BY	COURTS									
IMPRISON	MENT					pur			<b>P</b>	VICTIMS (	OF CRIME			VALUE PROPERTY	(UGSHS.)
Male		Female				n Bot		ORK	/arde	Male		Female			P
Adault	Juven.	Adult	Juven.	Death	Fined	Probation Bound Over CAUTION		COMM. WORK	Fines Awarded (UgShs.)	Adult	Juven.	Adult	Juven.	Lost	Recovered
15				16	17	18	19	20	21	22				23	24
-	-	-	-	-	-	-	-	-	-	-	-	-	-	-	-
4	-	-	-	-	-	-	-	-	-	298	6	25	1	-	-
1	-	-	-	-	-	-	-	-	-	1,016	13	27	3		-
-	-	-	-	-	-	-	-	-	-	69	25	14	15	-	-
3	-	5	-	-	-	-	-	-	-	95	27	113	14		-
1	-	-	-	-	-	-	-	-	-	20	16	9	4	89,000,000	-
2	-	-	-	-	-	-	-	-	-	261	35	96	33	-	-
1	-	-	-	-	-	-	-	-	-	207	12	57	12	4,000,001	-
4	-	1	-	-	-	-	-	-	-	203	12	37	7	-	-
3	-	-	-	-	-	-	-	-	-	272	27	57	8		-
15	-	1	1	-	-	-	-	-	-	874	65	155	35	-	-
-	-	-	-	-	-	-	-	-	-	66	10	9	6	-	-
34	-	7	1	-	-	-	-	-	-	3,381	248	599	138	93,000,001	-
-	-	-	-	-	-	-	-	-	-	-	-	-	-	-	-
-	-	-	-	-	-	-	-	-	-	97	-	15	-	12,356,567,790	96,839,000
-	-	-	-	-	-	-	-	-	-	33	-	8	-	94,132,846,664	342,001,700
 -	-	-	-	-	-	-	-	-	-	40	-	3	-	87,283,000	7,000,000
 13	-	1	-	-	6	-	1	4	1,800,000	205	-	59	-	922,395,800	765,081,000
 18	-	2	-	-	21	-	6	-	4,900,000	721	-	128	3	583,733,023	21,816,800
2	-	-	-	-	-	-	4	-	-	115	-	20	-	7,126,921,535	952,733,000
-	-	-	-	-	-	-	1	-	-	86	4	39	1	87,722,114,259	35,410,200
545	1	46	-	-	140	1	262	112	169,559,000	7,761	32	2,738	18	723,544,273,939	9,906,824,314
5 DA POLICE FO	CE_UGANDA POLICI CE_UGANDA POLICI	2	POLICE FORCE UI N POLICE FORCE UI	ANDA POLICE ANDA POLICE	4	POLICE FORCE	1 POLICE FOR	2	200,000	175	POLICE FORCE USA	83	SE <b>T</b> uganda pol	1,543,292,161	377,441,465
IG/ <mark>6</mark> da police for	CE-UGANDA POLICI	FORCE UGAND	A POLICE FORCE UC	ANDA POLICE	FORCE UGANDA	POLICE FORCE	IGANDA POLICE FOR	CE-UGANDA PO	JC <del>e</del> force uganda pol	224	POLICE FORCE UGA	81	CE JIGANDA POL	1,631,244,888	189,116,955

ANNUAL CRIME REPORT 2023 • 131

THE UGANDA POLICE FORCE





<u> </u>	ORCE UGANDA R		D CASES	LICE FORCE II	GANDA POLICE E	PEI	RFOMAN	CE	POLICE FORCE	UGANDA POLICI	E FORCE LIGAT	IDA POLIĈE FI	RCE LIGANDA P	ERSONS	TAKEN 1	O COUR	GANDA POLIC T	E FORCE LIGA	NDA POLICE FO	RCE UGANDA	POLICE FORCE, LIGANDA POLICE FORCE
ENCE					p				.≘	ACCUSE	D CHAR	GED		SED CON			1				
NCID	ses	er	ted /	en to	mitte A	- s	-	misse	ding	Male		Femal		Male		Femal			-5	rial	
CASE/CRIME INCIDENCES	Totals Cases	Cases under Inquiry	Not Detected / NPW	Cases taken to court	Cases submitted toDPP/RSA	Cases with convictions	Cases with Acquittals	<b>Cases Dismissed</b>	Cases pending in Court	Adult	Juven.	Adult	Juven.	Adult	Juven.	Adult	Juven.	Acquitted	Discharged	Awaiting Trial	
CAS	1	2	3	4	5	6	7	8	9	10				11				12	13	14	
OTHER ECONOMIC CRIMES	149	88	24	37	84	11	-	4	22	39	-	6	-	9	-	3	-	-	4	29	
SUB TOTAL(ECONOMIC CRIMES)	12,892	6,619	2,729	3,544	7,237	1,132	43	400	1,969	3,459	15	459	1	1,111	4	105	-	51	418	2,245	
GENERAL CRIMES	-	-	-	-	-	-	-	-	-	-	-	-	-	-	-	-	-	-	-	-	
(A) SEX RELATED OFFENCES	-	-	-	-																	
RAPE	1,577	664	288	625	936	30	4	17	574	637	24	-	-	29	2	-	-	3	17	610	
AGGRAVATED DEFILEMENT	3,846	1,359	396	2,091	2,652	81	4	20	1,986	1,889	167	6	3	72	11	1	2	5	17	1,957	
DEFILEMENT	8,925	3,446	2,006	3,473	5,714	859	34	394	2,186	3,280	238	17	71	805	52	4	35	51	383	2,276	
INDECENT ASSAULT	299	119	57	123	174	37	2	25	59	121	6	6	-	32	-	1	-	4	22	74	
INCEST UNNATURAL OFFENCES	39 160	13 60	20 23	6 77	14 102	- 8	-	1 6	5 62	6 70	- 10	1 2	-	-	-	-	-	-   1	1 6	6 67	
SUB TOTAL(SEX-							1								1						
RELATED)	14,846	5,661	2,790	6,395	9,592	1,015	45	463	4,872	6,003	445	32	75	945	66	7	37	64	446	4,990	
OFFENCES	-	-	-	-	-	-	-	-	-	-	-	-	-	-	-	-	-	-	-	-	
CHILD NEGLECT	4,730	2,077	2,301	352	709	95	4	23	230	340	-	19	-	106	-	8	-	4	24	217	
CHILD DESERTION	1,918	968	842	108	247	34	-	5	69	69	-	51	-	19	-	22	-	-	3	76	
CHILD STEALING	232	91 142	97 120	44	84 245	g 21	-	9	26	23	- E	25	-	2	1	5	1	1	10	28	
CHILD TRAFFICKING CHILD ABDUCTION/	510	142	126	242	345	21	2	14	205	196	5	81	3	19	-	15	-		17	233	
CHILD ABDUCTION/ KIDNAP CHILD DISAPPEARING/	159	43	38	78	133	16	2	8	52	76	3	9	-	15	2	1	-	1	8	61	
MISSING	2,208	1,205	980	23	263	3	-	6	14	25	-	7	-	3	-	4	-	2	5	18	
CHILD ABUSE/TORTURE	866	394	341	131	220	33	-	6	92	81	-	45	1	20	-	9	1	-	5	92	
INFANTICIDE	37	9	11	17	20	4	-	-	13	5	-	15	2	1	-	4	1	-	-	16	
ABORTION SUB TOTAL(CHILD RELATED)	81 10,741	46 4,975	22 4,758	13 1,008	24 2,045	5 220	- 8	1 72	7 708	8 823	2 10	8 260	7	- 185	- 3	4 72	1	- 9	1 73	13 754	
(C) BREAKINGS	-	-	-	-	-	-	-	-	-	-	-	-	-	-	-	-	-	-	-	-	
BURGLARIES	6,619	2,171	906	3,542	4,476	1,041	28	491	1,982	4,024	119	120	3	1,191	39	10	1	32	553	2,440	
HOUSE BREAKINGS	3,329	1,057	445	1,827	2,320	613	18	250	946	1,929	95	45	7	640	41	4	1	25	249	1,116	
SHOP BREAKINGS	2,303	858	296	1,149	1,461	308	16	170	655	1,440	72	37	2	381	18	3	-	20	192	937	
OFFICE BREAKINGS	417	183	82	152	219	36	8	16	92	177	10	2	-	36	7	1	-	13	15	117	
OTHER BREAKINGS (GARAGE ,ETC )	1,875	319	380	1,176	1,447	349	16	165	646	1,389	44	14	1	419	10	4	-	17	189	809	
SUB TOTAL(BREAKINGS) (D) THEFTS	14,543 -	4,588 -	2,109 -	7,846 -	9,923 -	2,347 -	86 -	1,092 -	4,321 -	8,959 -	340 -	218 -	13 -	2,667 -	115 -	22 -	2 -	107 -	1,198 -	5,419 -	
THEFT OF MOTOR VEHICLES	1,011	601	209	201	447	36	4	26	135	262	1	6	1	40	-	2	1	6	28	193	
THEFT OF MOTORCYCLES THEFT FROM M ///S	6,065	2,775	1,032	2,258	3,293	483	21	340	1,414	2,415	22	26	-	514	7	3	-	24	313	1,602	
THEFT FROM M/VS (SPARES) THEFT FROM M/VS	1,238	443	211	584	788	145	1	101	337	694	9	4	-	174	1	2	-	4	124	402	
(PROPERTY) THEFT OF BICYCLES	617 757	283 151	112 141	222 465	309 589	56 204	1	25 65	140 195	266 476	7 31	8 13	1	64 211	1 9	1	-	4	21 62	191 232	
THEFT OF COMPUTERS (LAPTOPS)	421	151	94	460 157	242	33	-	60 25	99	476 153	3	13	1	211	1	4	-	7	23	108	
THEFTS OF MOBILE PHONES	7,407	2,696	1,320	3,391	4,661	1,181	19	528	1,663	3,157	108	264	19	1,099	32	71	9	26	502	1,809	
THEFT OF BANK CASH IN TRANSIT	32	16	6	10	20	4	-	1	5	10	-	-	-	4	_	-	-	-	-	6	
THEFTS OF CASH	7,886	2,988	1,384	3,514	5,240	1,141	33	467	1,873	2,924	136	634	23	943	58	171	13	34	443	2,055	
CATTLE STEALING	8,442	2,440	1,161	4,841	5,848	1,578	68	594	2,601	5,956	120	161	2	1,761	41	24	-	73	731	3,609	
THEFT OF TELECOM,ELECTRICAL & COMM ITEMS	118	62	15	41	54	10	A POLICE FO A POLICE FOR A POLICE FOR A POLICE FOR A POLICE FOR	ce uganda f ce uganda f ce 7.iganda f ce uganda f	24	50	2	DA POLICE R DA POLICE FO DA-POLICE FO DA POLICE FO DA POLICE FO	RCE UGANDA RCE UGANDA RC <del>e</del> Uganda RCE Uganda RCE Uganda	9	uganda po uganda po u <b>1</b> anda po uganda po uganda po	ICE FORCE U JCE FORCE U JC <del>E</del> FORCE U JCE FORCE U	SANDA POLIC Sanda Polic Sanda Polic Sanda Polic Banda Polic	FORCE UGA Force Uga Force Uga Force Uga	12	30	

THE UGANDA POLICE FORCE

ANNUAL CRIME REPORT 2023 • 132





			SENTE	MUCES IM	POSED BY										
IMPRISON	MENT		JENTE		PUSED DI	-				VICTIMS (	I DE CRIME			VALUE PROPERTY	(IIGSHS )
Male		Female				ouno		X	ded	Male		Female		VALUE FRUFERT	
Adault	Juven.	Adult	Juven.	Death	Fined	Probation Bound Over	CAUTION	COMM. WORK	Fines Awarded (UgShs.)	Adult	Juven.	Adult	Juven.	Lost	Recovered
15				16	17	18	19	20	21	22				23	24
4	-	-	-	-	3	-	3	2	2,000,000	124	-	37	-	844,027,787	52,912,100
593	1	52	-	-	174	1	279	120	178,459,000	9,581	36	3,211	22	930,494,700,846	12,747,176,534
-	-	-	-	-	-	-	-	-	-	-	-	-	-	-	-
										-	-	5	2		
27	2	-	-	-	-	-	2	-	-	27	2	1,368	169	-	-
67	10	1	-	-	-	2	3	3	-	22	75	41	3,751	-	-
661	82	4	5	-	27	-	75	42	26,100,000	60	169	81	8,945	-	-
20	1	1	-	-	3	-	6	2	1,160,000	21	6	148	201	-	-
-	-	-	-	-	-	-	-	-	-	15	3	24	13	-	-
5	-	-	-	-	1	-	1	2	-	78	57	20	6	-	-
780	95	6	5	-	31	2	87	49	27,260,000	223	312	1,687	13,087	-	-
-	-	-	-	-	-	-	-	-	-	-	-	-	-	-	-
52	-	4	1	-	4	-	27	26	900,000	94	3,275	117	3,120	-	-
14	-	10	-	-	1	-	8	8	5,000,000	50	1,301	46	1,087	-	-
2	1	4	-	-	1	-	-	1	500,000	8	94	7	146	-	-
16	-	11	-	-	1	-	6	-	500,000	13	260	15	542	-	-
14	2	2	-	-	-	-	-	-	-	5	61	5	109	-	-
2	-	3	-	-	-	-	1	1	-	21	739	26	1,493	-	-
19	-	5	2	-	1	-	2	1	800,000	7	547	9	474	-	-
-	-	4	1	-	-	-	1	-	-	3	13	1	26	-	-
2	-	- 43	5	-	- 8	-	- 45	2 39	- 7,700,000	4 205	4 6,294	39 265	27 7,024	-	-
-	J -	4J -	J -	-	-	-	4J -	- 72	-	-	-	20J -	-	-	-
984	29	6	1	-	45	5	62	109	24,157,000	4,913	55	1,608	39	10,908,257,330	1,686,676,31
529	17	3	-	-	18	2	43	74	10,675,000	2,317	31	932	23	5,946,489,817	760,574,800
308	17	4	-	-	8	4	29	32	10,400,000	1,718	12	534	6	7,677,976,882	927,973,455
29	1	1	-	-	4	-	5	4	13,300,000	337	-	73	2	2,721,142,004	276,393,130
309	7	-	-	-	20	-	45	52	5,250,000	1,502	7	368	5	5,491,040,661	737,239,760
2,159	71	-	1	-	95 -	11 -	184	271	63,782,000	10,787	105	3,515	75	32,744,906,694	4,388,857,45
32	-	1	-	-	3	-	5	2	3,500,000	919	1	95	1	33,306,543,200	- 9,349,988,71
409	9	3	_	_	34	2	32	35	37,950,000	5,606	18	374	7	33,070,134,425	5,109,762,65
129	2	2	_	_	11	1	9	23	3,850,000	1,141	1	110	4	3,861,617,540	815,604,550
 49	-	2		_	3	-	2	10	1,100,000	525	'   _	89	2	4,064,856,236	895,236,530
49 156	- 7	4	-	-	3 7	2	16	32	1,650,000	653	9	109	-	601,308,000	159,812,300
24	1	3	-	-	1	-	3	2	700,000	359	1	78	-	1,357,953,863	616,291,800
781	16	49	6	-	55	4	119	181	21,650,000	4,598	72	2,603	38	506,670,231,762	1,532,327,820
4	-	-	-	-	-	-	-	-	-	31	-	20	-	88,878,000	17,030,000
636	26	88	8	-	91	7	180	149	477,587,000	5,090	39	2,677	27	175,919,167,723	9,432,440,81
1,418	21	15	POLICE FORCE U	ANŪA POLICE	106	3	135	128	47,980,000	6,777	38	1,557	13	14,527,246,000	6,253,532,10
		CODOL NOTING	I DOLLEE CODEC 11	ANDA DOLLEC	FORCE URANDA	POLICE FORCE	GANDA POLICE FO	CE URANDA PO	ICE EORCE, LIGANDA POL	CE FORCE LIGANDA	DOLUCE EDROF UR	NINA POLICE FO	CE LIGANDA POL	CE EDROE UBANDA POLICE ED	CE UGANDA POLICE F

USANDA POLICE FORCE UGANDA POLICE FORCE UGANDA

THE UGANDA POLICE FORCE

ANNUAL CRIME REPORT 2023 • 133





S			D CASES			PE	RFOMANO	CE					P	ERSONS	TAKEN	TO COUR	T	E FURIE USA			
NCE								<u> </u>	. <u> </u>	ACCUS	ED CHAR	GED		SED CON			1				
CIDE	S	5	ed /	5 5	nitte			isse	i guil	Male	D OIL	Femal		Male		Femal				ial	
CASE/CRIME INCIDENCES	Totals Cases	Cases under nquiry	Not Detected / vPW	Cases taken to court	Cases submitted toDPP/RSA	Cases with convictions	Cases with Acquittals	Cases Dismissed	Cases pending in Court	Adult	Juven.	Adult	Juven.	Adult	Juven.	Adult	Juven.	Acquitted	Discharged	Awaiting Trial	
SE/(	P .			Case: court	1	<u>c</u> a	Acr a				Ę	Ad	Ę		, j	Ad	Ę				
	1	2	3	4	5	6	7	8	9	10				11				12	13	14	
THEFT OF RAILWAY SLIPPERS/MATERIAL	4	4	-	-	-	-	-	-	-	-	-	-	-	-	-	-	-	-	-	-	
RECEIVING & RETAINING (STOLEN PROP)	494	142	71	281	350	80	3	41	157	317	9	16	2	86	3	7	-	1	50	197	
THEFT (PROPERTY SNATCHING- BAGS,NECK-LESS,ETC)	147	94	4	49	52	10	-	5	34	49	2	3	-	9	-	1	-	3	4	37	
THEFT OF ALL KINDS (general )	31,262	9,940	4,777	16,545	21,122	6,867	142	2,032	7,504	16,931	525	932	58	6,993	212	323	15	188	2,128	8,587	
	CE 001	22.005	40 527	32.550	12.015	41.020	202	4.257	10 101	22.00	075	2 002	100	41.025	226	C12	20	174	4 4 4 1	40.050	
SUB TOTAL(THEFTS)	65,901	22,805		32,559	1 1	11,828	293	4,257	16,181	33,660	975	2,082	109	11,935	366	613	39	374	4,441	19,058	
(E) ROBBERIES	-	-	-		-	-	-	-	-	-	-	-	-	-	-	-	-	-	-	-	
AGGRAVATED ROBBERY (MOTORCYCLES)	481	314	72	95	194	3	-	7	85	137	6	5	-	3	-	-	-	-	6	139	
AGGRAVATED Robbery(Motor Vehicles)	50	36	5	9	19	-	1	-	8	15	-	-	-	-	-	-	-	1	-	14	
AGGRAVATED Robbery(Cash)	551	334	69	148	259	11	1	5	131	255	11	6	-	14	-	-	-	1	4	253	
AGGRAVATED Robbery(general)	1,897	1,123	206	568	966	49	4	14	501	826	31	24	-	51	1	2	-	5	24	798	
CATTLE RUSTLING	48	3	<u> </u>	45	45	42	1	1	1	228	2	4	-	64	2	4	-	3	21	140	
SIMPLE Robbery(general)	4,745	2,080	826	1,839	2,723	351	15	258	1,215	2,137	115	64	3	390	25	17	-	16	290	1,581	
SUB TOTAL(ROBBERIES)	7,772	3,890	1,178	2,704	4,206	456	22	285	1,941	3,598	165	103	3	522	28	23	-	26	345	2,925	
(F) ASSAULTS	-	-			-		-	-	-	-	-	-	-	-	-	-	-	-	-	-	
AGGRAVATED ASSAULT (ACID CASES)	-	-	-	-	-	-	-	-	-	-	-	-	-	-	-	-	-	-	-	-	
AGGRAVATED Assaults(general)	6,059	2,225	962	2,872	3,892	940	23	317	1,592	2,801	37	406	7	895	6	118	1	27	349	1,855	
COMMON ASSAULTS	23,822	12,736	6,097	4,989	8,418	1,638	49	550	2,752	4,453	85	776	26	1,421	16	261	1	58	527	3,056	
SUB TOTAL(ASSAULTS)	29,881	14,961	7,059	7,861	12,310	2,578	72	867	4,344	7,254	122	1,182	33	2,316	22	379	2	85	876	4,911	
(G) OTHER CRIMES IN General	-	-	-	-	-	-	-	-	-	-	-	-	-	-	-	-	-	-	-	-	
THREATENING VIOLENCE	10,591	4,184	2,013	4,394	6,517	1,312	56	681	2,345	4,223	39	281	4	1,281	16	73	-	72	658	2,447	
MISSING/ DISAPPEARANCE OF PERSONS	1,067	707	332	28	145	2	-	1	25	28	-	6	-	2	-	-	-	-	1	31	
HUMAN TRAFFICKING	496	192	127	177	314	27	2	10	138	167	1	39	1	28	-	5	-	2	8	165	
ABDUCTION/KIDNAP	219	116	49	54	108	16	1	7	30	82	-	6	-	19	-	3	-	3	8	55	
ARSON (GENERAL)	1,792	790	288	714	999	209	15	97	393	786	6	88	4	195	-	33	2	17	96	541	
MALICIOUS DAMAGE TO PROPERTY	8,043	3,540	1,852	2,651	4,398	780	32	311	1,528	2,786	35	289	1	801	11	47	-	37	349	1,866	
MALICIOUS DAMAGE TO School/gvt property	121	58	24	39	56	18	-	3	18	44	1	3	-	18	1	-	-	-	3	26	
ESCAPES FROM LAWFUL CUSTODY	1,072	300	70	702	753	418	-	39	245	684	9	27	-	415	7	6	-	1	39	252	
RESCUES FROM LAWFUL CUSTODY	26	24	1	1	4	1	-	-	-	1	-	-	-	1	-	-	-	-	-	-	
EXAMINATION LEAKAGE AND STEALING	57	41	4	12	35	2	1	-	9	21	-	3	-	2	-	-	-	2	-	20	
PIRACY	25	17	2	6	9	2	-	1	3	6	-	-	-	2	-	-	-	-	1	3	
CRIMINAL TRESSPASS	8,436	3,811	2,140	2,485	4,569	727	22	303	1,433	2,714	36	223	4	782	7	39	-	26	309	1,814	
DOMESTIC VIOLENCE	14,681	7,065	6,096	1,520	3,080	423	25	183	889	1,438	9	131	-	442	3	28	-	29	172	904	
ATT. SUICIDE	165	38	58	69	82	30	1	8	30	61	1	7	-	27	1	2	-	1	8	30	
ATT. KILLING (BY Shooting)	97	67	12	18	36	4		2	12	18	-	-	-	4	-	1	-	-	2	11	
ATT. KILLING( OTHER THAN SHOOTING)	859	317	85	457	563	91	<b>7</b> LICE FOR	44	315	474	10	63	2	84	6	12	2	FORCE UGA F <b>7</b> ce uga Force uga	47	391	

THE UGANDA POLICE FORCE

ANNUAL CRIME REPORT 2023 • 134





					POSED BY	-				VICTIME					
IMPRISON Male	MENI	Female				puno		Ж	pap.	VICTIMS Male	OF CRIME	Female		VALUE PROPERT	T(UUSHS.J
						Probation Bound Over	N	COMM. WORK	Fines Awarded (UgShs.)						ered
Adault	Juven.	Adult	Juven.	Death	Fined	Proba )ver	CAUTION	COMM	Fines UgSh	Adult	Juven.	Adult	Juven.	Lost	Recovered
15		<u> </u>	I	16	17	18	19	20	21	22		<u> </u>	<u> </u>	23	24
-	-	-	-	-	-	-	-	-	-	2	-	-	-	-	-
62	2	1			2		2	24	1 500 000	414		20		026 212 000	559 455 000
63	2		-	-	3	-	3	24	1,500,000	414	-	38	-	826,212,000	558,455,000
8	-	1	-	-	-	-	1	-	-	97	-	54	2	303,351,000	19,575,000
5,030	133	168	9	-	305	25	613	1,260	160,048,600	23,197	139	7,637	126	112,269,287,197	23,839,801,608
8,746	218	337	23	-	621	44	1,118	1,846	758,415,600	49,506	318	15,453	221	887,827,441,946	58,664,118,398
-	-	-	-	-	-	-	-	-	-	-	-	-	-	-	-
3	-	-	-	-	-	-	-	-		460	1	20	-	2,377,871,560	296,847,000
-	-	-	-	-	-	-	-	-		42	-	7	1	1,307,060,000	743,160,000
8	-	-	-	-	-	-	4	2		451	4	94	-	6,896,586,700	419,749,000
49	1	2	-	-	_	-	1	1		1,489	4	421	6	12,704,081,012	1,537,413,250
 45	1	3	-	-	8	-	5	8	_	54	-	11	-	507,072,162	44,086,000
291	18	6	-	-	19	_	56	42	1,900,000	3,620	38	1,039	19	7,635,986,321	875,218,900
396	20	11	-	_	27	_	66	53	1,900,000	6,116	47	1,592	26	31,428,657,755	3,916,474,150
-	-	-	-	-	-	-	-	-	-	-	-	-	-	-	-
-	-	-	-	-	-	-	-	-	-	-	-	-	-	-	-
625	9	69	3	-	70	5	107	132	21,600,000	4,065	105	1,939	59	58,958,000	4,860,000
913	9	108	5	-	118	4	226	316	47,549,000	14,508	387	8,574	271	51,266,000	250,000
1,538	18	177	8	-	188	9	333	448	69,149,000	18,573	492	10,513	330	110,224,000	5,110,000
-	-	-	-	-	-	-	-	-	-	-	-	-	-	-	-
863	11	26	2	-	33	13	189	233	5,450,000	6,667	60	3,780	36	300,000	-
2	-	-	-	-	-	-			-	427	44	464	161	-	-
22	-	4	-	-	2	-	3	2	2,250,000	255	68	359	186	-	-
7	-	1	-	-	-	-	9	5	-	137	13	57	29	-	-
161	-	27	1	-	8	-	20	13	2,300,000	1,331	12	497	5	832,908,000	430,000
551	7	21	-	-	45	2	109	124	28,380,000	5,791	42	2,060	16	1,854,854,523	152,838,500
15	1	-	-	-	-		3	-	-	116	-	26	-	6,683,000	1,000,000
373	3	3	-	-	1	-	39	9	100,000	974	4	55	-	-	-
1	-	-	-	-	-	-	-	-	-	25	-	1	-	-	-
2	-	-	-	-	-	-	-	-	-	45	-	14	-	-	-
2	-	-	-	-	-	-	-	-	-	50	-	8	-	9,000,000	9,000,000
471	6	16	1	-	29	-	95	210	8,100,000	6,413	33	1,959	12	21,296,000	500,000
238	1	11	1	-	16	1	118	87	5,160,000	3,243	505	10,792	644	2,604,000	300,000
21	-	2	-	-	1	-	4	2	150,000	125	15	100	8	-	-
3	CE UGANDA POLIC	1		- ANDA POLICE	- Force uganda	- Police force	_ GANDA POLICE FO	1	- Definite utanda fut	88	-	19	2	-	-
74	II CE-UGANDA POLIC II Ce_Uganda Polic	12	N POLICE FORCE U	ANDA POLICE (An <u>d</u> a police	FORCE UGANDA Fo <u>r</u> ce uganda	POLICE FORCE	6	11	200,000	679	26	162	16	5,180,000	DICE UGANDA POLICE FOR Dice_liganda police for

UGANDA POLICE FORCE UGANDA

THE UGANDA POLICE FORCE

ANNUAL CRIME REPORT 2023 • 135





IGANDA POLICE FORCE IIGANDA POLICE	FORCE UGANDA			ICE FORCE U	GANDA POLICE I	PF	RFOMAN	CE HIGANDA P CE	OLICE FORCE	IIGANDA POLICI	FORCE UGAN	IDA POLICE FO	RCE HGANDA	ERSONS	TAKEN 1		GANDA POLIC	E FORCE UGA	NDA POLICE E	ORCE UGANDA	POLICE FORCE LIGANDA POLICE FORCE
NCES					q		Krowan		.u	ACCUSE	D CHAR	GED		ERSONS SED CON		0.000	1				
<b>ACIDE</b>	es	er	ted /	en to	mitte		_	nisse	ding	Male		Femal		Male		Femal	e		-	ial	
CASE/CRIME INCIDENCES	Totals Cases	Cases under Inquiry	Not Detected / NPW	Cases taken to court	Cases submitted toDPP/RSA	Cases with convictions	Cases with Acquittals	Cases Dismissed	Cases pending in Court	Adult	Juven.	Adult	Juven.	Adult	Juven.	Adult	Juven.	Acquitted	Discharged	Awaiting Trial	
_	1	2	3	4	5	6	7	8	9	10				11				12	13	14	
OTHER PENAL CODE OFFENCES (NOT CATEGORIZED)	12,834	5,408	2,929	4,497	7,029	1,414	52	581	2,450	7,304	224	596	13	2,624	99	259	3	83	806	4,263	
SUB TOTAL(OTHER CRIMES-GEN) TERRORISM	60,581	26,675	16,082	17,824	28,697	5,476 -	214	2,271	9,863	20,837	371	1,762	29	6,727	151	508	7	280	2,507	12,819	
TERRORISM	25	17	_	8	15	1	_	_	7	21	12	_	_	_	_	_	_	_	_	33	
DEATH BY CBRN	LJ	17		0	IJ		_	_	1	LI	IL.	_	-	-	-	-	-			55	
(CHEMICAL,NUCLEAR WPNS)	1	1	-	-		-	-	-	-	-	-		-	-	-	-	-	-	-	-	
SUB TOTAL(TERRORISM)	26	18	-	8	15	1	-	-	7	21	12	-	-	-	-	-	-	-	-	33	
POLITICAL/MEDIA OFFENCES INCITEMENT TO	-	-	-	-	-	-	-	-	-	-	-	-	-	-	-	-	-	-	-	-	
VIOLENCE	110	44	21	45	74	6	-	9	30	87	2	10	-	5	-	2	-	10	19	63	
PROMOTING SECTARIASM	1	1	-	-	-	-	-	-	-	-	-	-	-	-	-	-	-	-	-	-	
ELECTION OFFENCES	12	1	11	-	11	-	-	-	-	-	-	-	-	-	-	-	-	-	-	-	
TREASON SUB TOTAL(POLITICAL/	2	1	1	-	-	-	-	-	-	-	-	-	-	-	-	-	-	-	-	-	
MEDIA)	125 -	47	33	45 -	85 -	6 -	-	9 -	30 -	87 -	2	10 -	-	5	-	2	-	10	19 -	63 -	
PREVENTION OF	32	23	7	2	16				2	2	5									7	
CORRUPTION ACT	32	23	7	2	16	-	-	-	2	2	5	-	-	-	-	-	-	-	-	7	
(CORRUPTION) NARCOTICS/DRUGS		-	-	-		-		-	-		_	-	-	_	-	_	-	-	_	-	
HEROIN	8	2	_	6	6	4	_	_	2	3	_	3	_	3	_	1	_	-	_	2	
COCAINE	11	6	-	5	5	5	-	-	-	3	-	6	-	1	-	4	-	-	-	4	
HERBAL CANNABIS	403	85	36	282	365	90	43	49	100	636	26	21	-	143	4	5	-	135	111	285	
CANNABIS(PLANTS DESTTOYED ) CASES	109	57	9	43	58	26	-	3	14	83	-	-	-	56	-	-	-	-	3	24	
OTHER NARCOTICS(GENERAL)	1,582	346	201	1,035	1,199	449	13	155	418	2,850	38	50	-	1,434	11	34	-	72	290	1,097	
SUB TOTAL(NARCOTICS)	2,113	496	246	1,371	1,633	574	56	207	534	3,575	64	80	-	1,637	15	44	-	207	404	1,412	
OTHER LAWS	-	-	-	-	-	-	-	-	-	-	-	-	-	-	-	-	-	-	-	-	
IMMIGRATION ACT	380	57	33	290	309	197	-	21	72	425	24	25	5	325	14	18	1	-	23	98	
NEMA	304	114	40	150	199	69	-	4	77	246	1	12	18	135	1	8	-	-	4	129	
FISH AND CROCODILES ACT	1,493	282	141	1,070	1,169	635	2	72	361	2,606	14	14	-	1,723	8	14	-	2	123	764	
FIREARMS ACT	129	39	18	72	90	17	-	16	39	142	2	3	-	25	-	1	-	4	14	103	
ENGULI ACT	20	2	2	16	20	10	-	1	5	31	-	2	-	9	-	1	-	1	4	18	
UWA STATUTE	963	181	96	686	761	427	-	27	232	1,018	48	33	-	652	36	20	-	2	36	353	
LOCAL GOVERNMENT ACT	15	2	-	13	16	6	-	2	5	23	-	2	2	12	-	1	-	-	2	12	
ALL OTHER ACTS	1,069	501	329	239	422	99	-	18	122	325	19	44	1	154	8	25	-	1	19	182	
SUB TOTAL (OTHER LAWS)	4,373	1,178	659	2,536	2,986	1,460	2	161	913	4,816	108	135	26	3,035	67	88	1	10	225	1,659	
GRAND TOTAL	228,074	94,535	48,632	84,907	123,590	27,125	843	10,096	46,843	94,622	2,657	6,509	300	31,118	837	1,871	93	1,225	10,973	57,971	

IGANDA POLICE FORCE UGANDA POLICE FORCE UGANDA

THE UGANDA POLICE FORCE

ANNUAL CRIME REPORT 2023 • 136





IGANDA POLICE FORCE, UGANDA POLICE FORCE	UGANDA POLICE FOR	CE UGANDA POLICE	FORCE UGAND	SENTE		POSED BY		IGANDA POLICE FOR	RCE LIGANDA PO	LICE FORCE, LIGANDA POL	ICE FORCE, LIGANDA	POLICE FORCE LIG	ANDA POLICE FOR	RCF UGANDA POL	ICE FORCE, LIGANDA POLICE FOR	CE LIGANDA POLICE FORCE LIG
	IMPRISON	MENT		JENTE		PUSED DI	-				VICTIMS (				VALUE PROPERTY	
	Male		Female				uno		X	ded	Male		Female			
	Adault	Juven.	Adult	Juven.	Death	Fined	Probation Bound Over	CAUTION	COMM. WORK	Fines Awarded (UgShs.)	Adult	Juven.	Adult	Juven.	Lost	Recovered
	15				16	17	18	19	20	21	22				23	24
	1,535	33	91	-	-	166	2	336	822	48,750,000	9,446	257	2,740	289	2,260,770,476	303,429,250
	4,341	62	215	6	-	301 -	18	931	1,519	100,840,000	35,812	1,079	23,093	1,404	4,993,595,999	467,497,750
	-	-	-	-	-	-	-	-	-	-	24	-	-	-	-	-
	-	-	-	-	-	-	-	-	-	-	3	-	1	-	-	-
	-	-	-	-	-	-	-	-	-	-	27	-	1	-	-	-
	-	-	-	-	-	-	-	-	-	-	-	-	-	-	-	-
	1	-	-	-	-	1	-	2	3		98	-	9	-	-	-
	-	-	-	-	-	-	-	-	-	-	1	-	-	-	-	-
	-	-	-	-	-	-	-	-	-	-	12	-	-	-	-	-
	-	-	-	-	-	-	-	2	- 3	-	3	-	9	-	-	-
	-	-	-	-	-	-	-	-	-	-	-	-	-	-	-	-
	-	-	-	-	-	-	-	-	-	-	26	-	5	-	667,025,000	405,000
	-	-	-	-	-	-	-	-	-	-	26	-	5	-	667,025,000	405,000
	-	-	-	-	-	- 4	-	-	-	-	-	-	-	-	-	-
	-	-	1	-	-	4	-	-	-	-	8	-	1	-	-	-
	55	-	2	1	-	5	-	14	75	600,000	305	-	7	-	-	-
	20	-	-	-	-	-	-	15	21	-	36	-	1	-	-	-
	654	-	11	-	-	164	-	83	567	104,330,000	1,344	14	36	1	-	-
	729	-	14	1	-	177	-	112	663	104,930,000	1,700	14	46	1	-	-
	-	-	-	-	-	-	-	-	-	-	-	-	-	-	-	-
	128	5	5	-	-	42	-	172	6	10,250,000	331	2	20	3	-	-
	60	-	1	-	-	68	-	12	3	51,400,000	260	-	26	-	2,700,000	2,700,000
	591	-	1	-	-	700	-	260	193	575,940,000	1,370	-	4	-	-	-
	18	-	-	-	-	1	1	1	5	100,000	104	1	8	1	-	-
	6	-	1	-	-	2	-	1	-	200,150	18	-	2	-	-	-
	320	6	8	-	-	262	2	47	63	97,350,000	891	3	38	-	-	-
	-	-	-	-	-	5	-	1	7		15	-	2	-	-	-
	41	-	9	-	-	65	-	19	53	142,240,000	899	59	190	41	4,586,230,315	10,000,000
	1,164	11	25	-	-	1,145	3	513	330	877,480,150	3,888	65	290	45	4,588,930,315	12,700,000
	20,602	499	901	50	-	2,768	88	3,670	5,341	2,189,915,750	139,939	9,010	60,279	22,373	1,892,948,482,556	80,202,339,287

ANDA POLICE FORCE UGANDA P

ANNUAL CRIME REPORT 2023 • 137

THE UGANDA POLICE FORCE





#### **APPENDIX II: CRIME BY REGION/DISTRICT**

IRICTS	SES	ES	<u>ප</u>		H	GS		ES	S	MES	SM	AII	NO	cs	WS
REGIONS/DISTRICTS	TOTAL CASES	HOMICIDES	ECONOMIC	SEX REL	CHILD REL	BREAKINGS	THEFTS	ROBBERIES	ASSAULTS	OTHER CRIMES	TERRORISM	POL/MEDIA	CORRUPTION	NARCOTICS	OTHER LAWS
C.I.D Headquarters	706	-	268	2	2	6	58	-	13	223	9	3	8	26	88
C.I.D	706	-	268	2	2	6	58	-	13	223	9	3	8	26	88
Jinja Road	2,520	23	371	114	22	164	997	140	203	435	1	-	-	21	29
Kira Division	2,293	38	195	94	59	179	856	237	97	462	-	-	1	61	14
Kira Road	1,982	18	233	118	30	113	861	124	147	315	-	2	-	10	11
Mukono	3,114	60	318	239	42	226	1,152	106	283	565	-	-	-	19	104
Nagalama	1,652	36	84	164	23	142	430	66	258	425	-	1	1	16	6
KMP EAST	11,561	175	1,201	729	176	824	4,296	673	988	2,202	1	3	2	127	164
CPS Kampala	2,650	4	798	19	7	36	967	60	143	376	-	9	1	33	197
Katwe	4,291	72	492	266	216	227	1,358	263	300	956	-	3	2	102	34
Kabalagala	2,444	30	268	137	53	104	854	160	247	496	-	2	-	48	45
Kajjansi	1,530	10	156	77	25	127	499	67	126	386	-	-	-	44	13
Entebbe	2,065	23	198	107	40	144	666	64	143	619	-	3	-	35	23
Nsangi	1,611	29	177	77	15	114	572	100	78	424	-	2	-	16	7
Natete	757	8	97	35	9	41	288	51	36	179	1	1	-	9	2
KMP SOUTH	15,348	176	2,186	718	365	793	5,204	765	1,073	3,436	1	20	3	287	321
Old Kampala	3,200	34	293	144	162	116	1,213	179	314	623	1	5	1	96	19
Wakiso	2,395	40	268	129	55	154	766	166	129	628	-	-	-	46	14
Wandegeya	1,667	12	202	54	105	97	588	115	132	298	-	6	1	53	4
Kawempe	2,684	30	223	164	142	159	983	228	170	485	-	10	-	87	3
Nansana	2,361	26	202	139	170	147	779	152	152	452	2	2	-	126	12
Kakiri	924	19	54	90	34	64	255	18	156	228	-	-	-	6	-
Kasangati	2,689	55	208	118	93	171	870	198	272	679	-	-	-	23	2
KMP NORTH	15,920	216	1,450	838	761	908	5,454	1,056	1,325	3,393	3	23	2	437	54
Luwero	4,111	90	299	245	384	218	1,131	119	285	1,311	-	1	-	17	11
Nakaseke	1,379	42	58	107	62	85	426	32	176	371	-	-	-	6	14
Nelseenele	1,716	30	60	88	177	59	423	36	201	468	-	-	-	5	169
Nakasongola	1,/10								Ì					Î	
Nakasongola SAVANNAH	7,206	162	417	440	623	362	1,980	187	662	2,150	-	1	-	28	194
-			417 100	<b>440</b> 143	623 67	362 93	<mark>1,980</mark> 486	187 56	662 194	<mark>2,150</mark> 510	-	-	-	28 22	<u>194</u> 73
SAVANNAH	7,206	162										_			

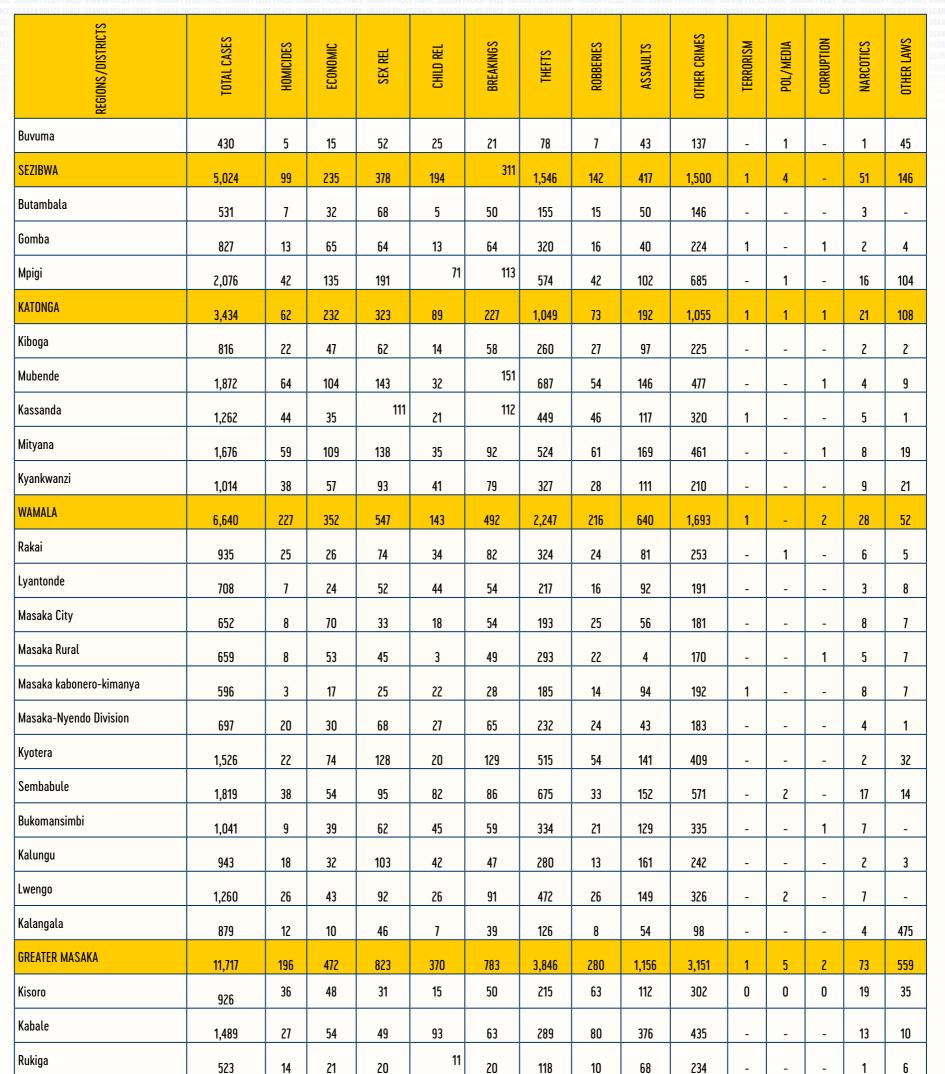
ANDA POLICE FORCE UGANDA P

THE UGANDA POLICE FORCE

ANNUAL CRIME REPORT 2023 • 138







Kukiya	523	14	21	20		20	118	10	68	234	-	-	-	1	6
Rubanda	599	29	14	19	18	41	118	20	120	216	-	-	-	-	4

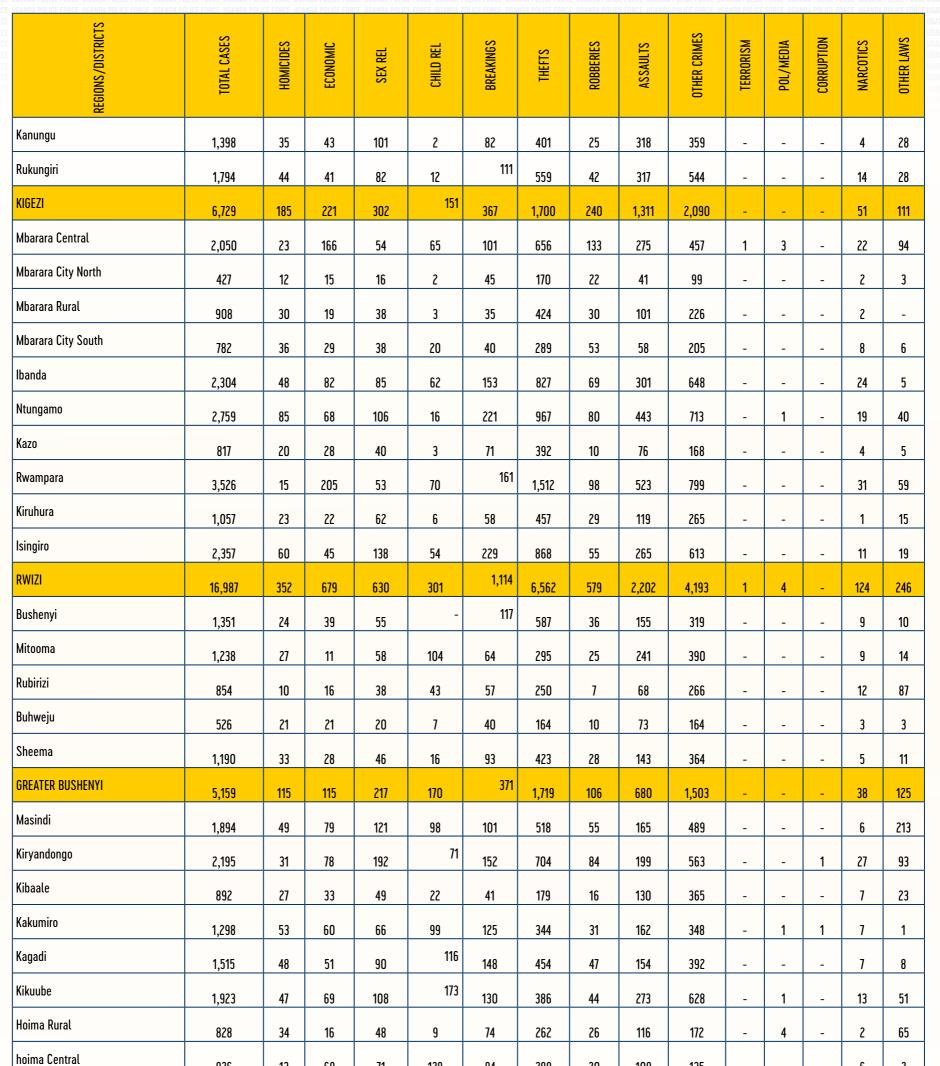
AND POLICE FORCE UGANDA PO

ANNUAL CRIME REPORT 2023 • 139

THE UGANDA POLICE FORCE







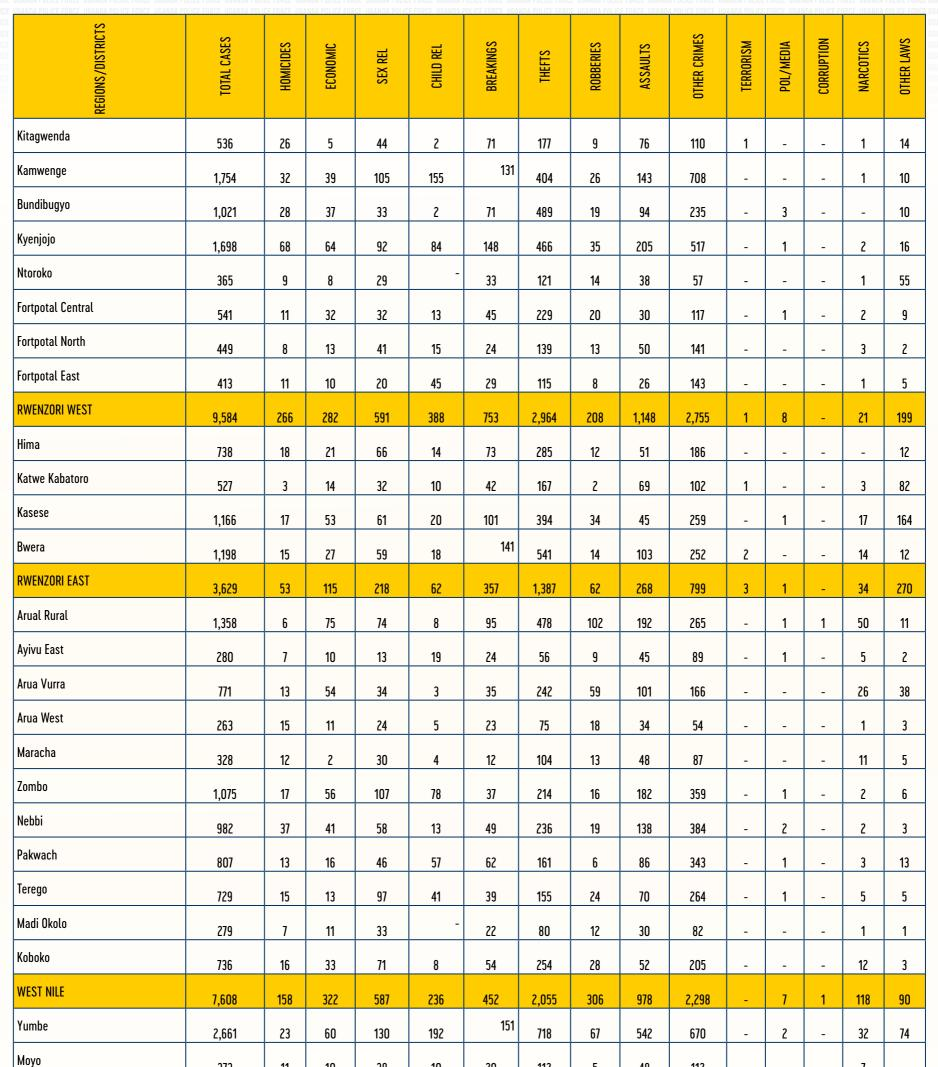
hoima Central	926	13	69	71	128	84	289	20	109	135	-	-	-	6	2
Hoima East	257	7	9	11	22	20	68	10	39	67	-	1	-	-	3
Hoima West	176	4	3	18	5	18	48	8	29	43	-	-	-	-	-
Buliisa	644	11	27	44	15	50	233	24	67	127	1	1	-	2	42
ALBERTINE	12,548	324	494	818	758	943	3,485	365	1,443	3,329	1	8	2	77	501
Kabarole	631	19	10	45	11	27	188	14	112	165	-	2	-	3	35
Kyegegwa	1,546	43	49	104	57	124	404	29	286	407	-	-	-	4	39
Bunyagabu	630	11	15	46	E FORCE UGANDA I E FORCE UGANDA I E FORCE <b>4</b> ganda i	50	232	21	88	155	ANDA POLICE Anda police Anda <del>t</del> olice	FORCE UGAN FORCE UGAN FORC <b>1</b> UGAN	DA POLICE FI Da Police fi Da Po <del>l</del> ice fi	3	4

THE UGANDA POLICE FORCE

ANNUAL CRIME REPORT 2023 • 140







Моуо	373	11	10	38	10	20	112	5	48	112	-	-	-	1	-
Obongi	292	6	14	63	3	17	81	6	31	68	-	-	-	-	3
Adjumani	735	38	27	123	2	60	227	17	62	166	-	1	-	1	11
NORTH WEST NILE	4,061	78	111	354	207	248	1,138	95	683	1,016	-	3	-	40	88
Lamwo	593	16	4	93	92	22	57	12	85	190	-	-	1	7	14
Agago	836	37	14	62	13	49	195	24	160	258	-	-	-	6	18
Nwoya	1,007	25	19	98	37	92	187	29	134	311	-	-	1	5	69
Amuru	773	21	23	76	16	75	176	29	83	246	ANDA POLICE Anda police Anda <del>T</del> olice	FORCE UGAN Force ugan Forc <del>e</del> ugan	DA POLICE F Da Police fi da Po <del>l</del> ice fi	3	25

ANNUAL CRIME REPORT 2023 • 141

THE UGANDA POLICE FORCE





REGIONS/DISTRICTS	TOTAL CASES	HOMICIDES	ECONOMIC	SEX REL	CHILD REL	BREAKINGS	THEFTS	ROBBERIES	ASSAULTS	<b>DTHER CRIMES</b>	TERRORISM	POL/MEDIA	CORRUPTION	NARCOTICS	OTHER LAWS
Omoro	1,209	27	23	109	161	57	149	30	121	528	-	-	-	-	4
Kitgum	1,007	34	35	84	25	85	224	42	138	323	-	-	-	10	7
Pader	900	18	14	103	45	40	152	19	175	230	-	-	-	16	88
Gulu Rural	653	12	27	42	46	48	155	23	75	213	-	1	-	1	10
Gulu East	683	7	17	50	82	40	97	21	139	230	0	0	0	0	0
Gulu West	516	10	21	37	8	63	147	23	40	161	-	-	-	-	6
Gulu Central	799	11	37	55	23	58	231	30	104	216	-	1	-	1	32
ASWA	8,976	218	234	809	548	629	1,770	282	1,254	2,906	-	2	2	49	273
Lira Rural	1,500	8	40	88	133	42	243	44	444	454	-	1	-	1	2
Lira City East	3,571	18	164	168	431	168	901	167	691	842	-	1	-	1	19
Lira City West	1,631	35	63	118	113	183	442	84	172	368	-	-	-	39	14
Арас	1,955	23	46	132	169	108	431	56	508	459	-	-	-	-	23
Oyam	1,767	37	49	172	30	165	480	53	253	512	-	6	-	7	3
Kwania	969	8	11	35	119	38	107	27	183	430	-	-	-	2	9
Amolatar	1,207	11	44	47	176	27	169	14	280	390	-	-	-	5	44
Kole	964	26	24	67	28	71	271	24	181	268	-	-	-	4	-
Alebtong	1,588	20	31	104	55	84	285	44	570	391	-	2	-	1	1
Otuke	1,230	15	30	54	92	37	172	30	474	322	-	-	-	2	2
Dokolo	1,613	21	39	102	122	74	357	51	315	518	-	-	-	3	11
NORTH KYOGA	17,995	222	541	1,087	1,468	997	3,858	594	4,071	4,954	-	10	-	65	128
Abim	568	22	16	33	23	29	90	5	157	169	-	-	2	1	21
Kotido	629	27	26	32	72	32	127	41	98	160	-	-	-	1	13
Karenga	200	15	3	17	-	7	32	7	22	71	-	2	-	1	23
Kaabong	435	37	8	25	24	11	71	20	115	114	-	-	1	-	9
KIDEPO	1,832	101	53	107	119	79	320	73	392	514	-	2	3	3	66
Nakapiripirit	790	36	24	27	91	24	130	22	156	245	-	2	-	2	31
Amudat	733	8	43	54	23	37	172	15	174	191	-	-	-	2	14
Napak	944	25	43	40	36	39	176	17	287	275	-	-	-	-	6
Nabilatuk	637	15	24	24	29	23	152	13	186	140	-	1	1	-	29
Moroto	980	19	21	32	78	30	167	8	326	294	-	-	2	2	1
MT MOROTO	4,084	103	155	177	257	153	797	75	1,129	1,145	-	3	3	6	81

INDERVICE FORCE UGANDA POLICE FORCE UGANDA POL

THE UGANDA POLICE FORCE

ANNUAL CRIME REPORT 2023 • 142



Ngora

Serere

Kalaki

Kumi

Kween

Bukwo

SIPI

Sironko

Bulambuli

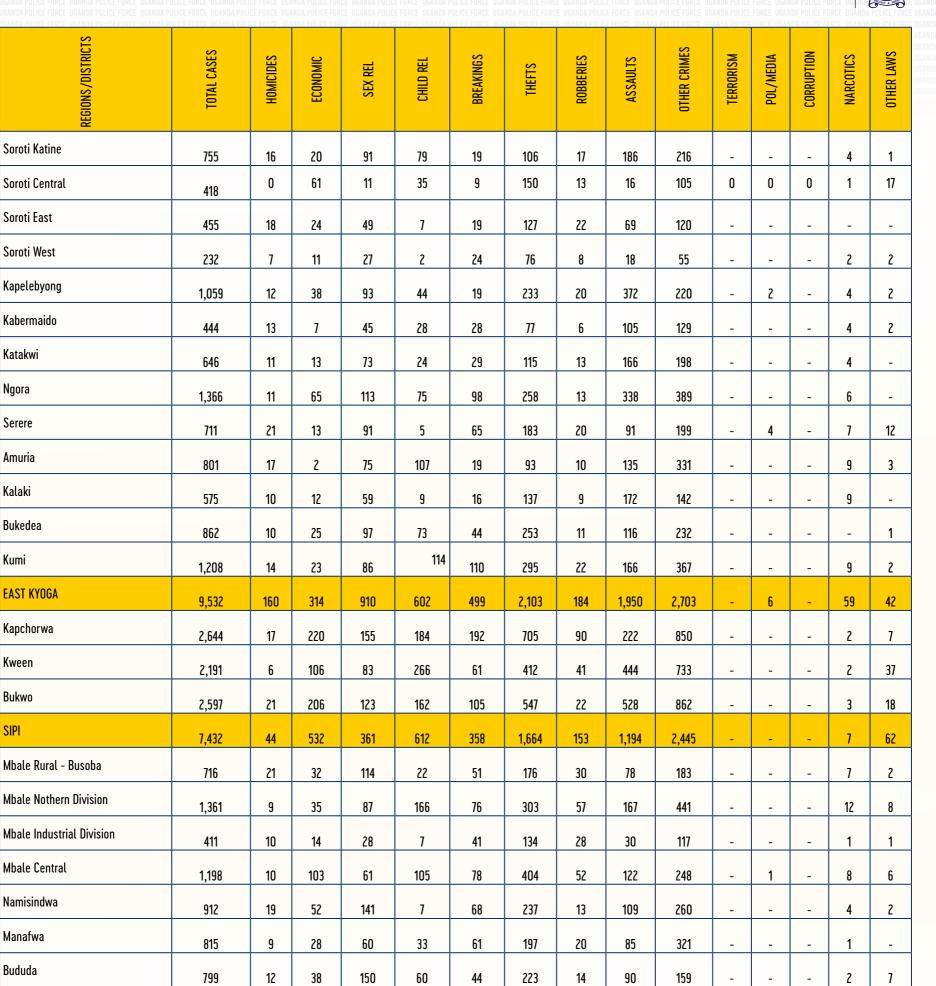
ELGON

1,264

1,141

8,617





Butaleja	587	9	15	79	53	59	127	12	66	152	-	-	-	6	9
Tororo	2,324	33	85	219	74	244	603	75	302	664	-	-	-	23	2
Busia	1,850	27	100	90	176	108	473	51	261	499	-	1	-	55	9

2,212

2,545

\_

-

-

-

ANNUAL CRIME REPORT 2023 • 143

THE UGANDA POLICE FORCE





REGIONS/DISTRICTS	TOTAL CASES	HOMICIDES	ECONOMIC	SEX REL	CHILD REL	BREAKINGS	THEFTS	ROBBERIES	ASSAULTS	OTHER CRIMES	TERRORISM	POL/MEDIA	CORRUPTION	NARCOTICS	OTHER LAWS
BUKEDI SOUTH	4,761	69	200	388	303	411	1,203	138	629	1,315	-	1	-	84	20
Budaka	870	18	36	94	64	48	185	22	125	272	-	1	-	4	1
Butebo	603	7	38	55	64	32	102	6	124	173	-	-	-	1	1
Kibuku	909	18	23	88	23	82	257	13	161	239	-	-	-	-	5
Pallisa	734	17	33	60	36	78	191	12	126	177	-	-	1	3	-
BUKEDI NORTH	3,116	60	130	297	187	240	735	53	536	861	-	1	1	8	7
Kamuli	1,973	32	209	154	33	162	564	66	254	365	-	4	-	22	108
Kaliro	1,238	31	64	108	141	76	234	21	238	318	-	-	-	1	6
Buyende	2,402	15	142	180	53	108	534	33	604	655	-	1	-	11	66
Luuka	595	17	38	45	14	72	132	18	90	153	-	-	-	13	3
BUSOGA NORTH	6,208	95	453	487	241	418	1,464	138	1,186	1,491	-	5	-	47	183
Iganga	1,553	24	130	116	19	167	545	61	143	300	-	-	-	48	-
Bugiri	1,339	20												_	5
	.,	28	68	146	69	124	337	39	166	355	-	-	-	2	J
Mayuge	2,009	28 36	68 138	146 133	69 200	124 168	337 536	39 79	166 185	355 472	-	-	-	2 10	51
Mayuge Namutumba															
	2,009	36	138	133	200	168	536	79	185	472	1	-	-	10	51
Namutumba	2,009 909	36 16	138 45	133 81	200 64	168 58	536 231	79 14	185 140	472 242	-	-	-	10 15	51 3
Namutumba Bugweri	2,009 909 864	36 16 11	138 45 43	133 81 42	200 64 109	168 58 55	536 231 201	79 14 14	185 140 121	472 242 263	-	-	-	10 15 4	51 3 1
Namutumba Bugweri Namayingo	2,009 909 864 725	36 16 11 14	138 45 43 21	133 81 42 58	200 64 109 65	168 58 55 55	536 231 201 175	79 14 14 13	185 140 121 91	472 242 263 186	-	- - 1	-	10 15 4 8	51 3 1 38
Namutumba Bugweri Namayingo BUSOGA EAST	2,009 909 864 725 7,399	36 16 11 14 129	138 45 43 21 445	133 81 42 58 576	200 64 109 65 526	168 58 55 55 55 627	536 231 201 175 2,025	79 14 14 13 220	185 140 121 91 846	472 242 263 186 1,818	- - 1	- - 1 1	-	10 15 4 8 87	51 3 1 38 98
Namutumba Bugweri Namayingo BUSOGA EAST Jinja	2,009 909 864 725 7,399 2,587	36 16 11 14 129 61	138 45 43 21 445 206	133 81 42 58 576 123	200 64 109 65 526 260	168 58 55 55 55 627 168	536 231 201 175 2,025 682	79 14 14 13 220 170	185 140 121 91 846 148	472 242 263 186 1,818 648	1 - - 1	- - 1 1 -	- - -	10 15 4 8 87 57	51 3 1 38 98 63
Namutumba Bugweri Namayingo BUSOGA EAST Jinja Buwenge	2,009 909 864 725 7,399 2,587 639	36 16 11 14 129 61 8	138 45 43 21 445 206 39	133 81 42 58 576 123 44	200 64 109 65 526 260 12	168 58 55 55 627 168 38	536 231 201 175 2,025 682 150	79 14 14 13 220 170 36	185 140 121 91 846 148 108	472 242 263 186 1,818 648 198	1 - - 1 1 -	- - 1 - -	-	10 15 4 8 87 57 6	51 3 1 38 98 63 -

UGANDA POLICE FORCE UGANDA

THE UGANDA POLICE FORCE

ANNUAL CRIME REPORT 2023 • 144

INVERSE VALUE VALU





#### **IMPORTANT TELEPHONE AND EMERGENCY CONTACTS**

#### EMERGENCY -

OFFICE	MTN	AIRTEL	UTCL
FIRE CONTROL ROOM	783738496	741893910	
		709010820	
NATIONAL EMERGENCY CALL CENTER	776999141	707600774	718946018
	779999999 (WHATSAPP)		
JOINT OPERATIONS CENTER	776993204	707876668	
	761006886	700519300	
		741559741	
999 CPS	776993234	700519317	718642443
			414254561
			414254562
			414698010
SIMBA - NAGURU	776999136	707600773	
TRAFFIC HEADQUARTERS	393242500	700519368	414671672

#### **TOLL FREE**

OFFICE	NUMBER	OFFICE	NUMBER	OFFICE	NUMBER
FIRE AND RESCUE SERVICES	800121222	KIDNAP RESPONSE TEAM	800199992	MARINES	800300113
EMERGENCY INFORMATION ROOM - CPS	800122291	JOC HEADQUARTERS	800300100	OPERATIONS - SEZIBWA	800300114
PARLIAMENT OF UGANDA - COMMAND CENTRE	800133155	OPERATIONS - BUNDIBUGYO	800300101	DIGP CALL CENTER	800300115
TRAFFIC HEADQUARTERS	800199099	KMP 999	800300102	FFU HEADQUARTERS	800300116
CHILD FAMILY PROTECTION UNIT	800199195	OPERATIONS - SIIPI	800300103	TOURISM POLICE	800300117
PSU BUKOTO	800199199	OPERATIONS - KIGEZI	800300104	OPERATIONS - WAMALA	800300118
	800199299	OPERATIONS - RWENZORI EAST	800300106	PSU HEADQUARTERS	800300119
PARLIAMENT OF UGANDA - RADIO ROOM	800199388	OPERATIONS - KMP SOUTH	800300107	OPERATIONS - ELEGU BORDER	800300120
NATIONAL EMERGENCY CALL CENTER	800199399	VIPPU	800300108	OPERATIONS - WAMALA REGION	800300700
OPERATIONS - GREATER MASAKA	800199599	CHIEF POLITICAL COMMISSARIAT	800300109	CANINE HEADQUARTERS	800300900
<b>OPERATIONS - POLICE HEADQUARTERS</b>	800199699	FIRE BUSIA	800300110	OPERATIONS - 999	800300999
JOC CENTRAL CELL	800199990	CID - PRO	800300111	OPERATIONS - POLICE HEADQUARTERS	800199699
KIDNAP RESPONSE TEAM	800199991	OPERATIONS - ASTU	800300112		

#### FIELD COMMANDERS

<b>1.KMP EAST REGION</b>	
RPC	707712028
JINJA ROAD	
DPC	740440568
KIRA	
DPC	740440599
KIRA ROAD	
DPC	740440636
NAGALAMA	
DPC	707770287
MUKONO	
DPC	740440671
2.KMP NORTH REGION	
RPC	741566288
KAKIRI	
DPC	707600975
KASANGATI	
DPC	741556237
KAWEMPE	
DPC	741566290
NANSANA	
DPC	757720328
OLD KAMPALA	
DPC	707101551
WANDEGEYA	
DPC	741566280
WAKISO	
DPC	740437800

RPC	701745291	
KATWE		
DPC	741566129	
KAJJANSI		
DPC	741566128	
ENTEBBE		
DPC	741566205	
KABALAGALA		
DPC	757718830	
NSANGI		
DPC	700816637	
CPS		
DPC	740440693	
4.ALBERTINE		
RPC	701537226	
BULIISA		
DPC	701537285	
HOIMA EAST DIVISION- Kinubbi		
DPC	741559854	
HOIMA CENTRAL		
DPC	707772681	
HOIMA RURAL		
DPC	740439419	
HOIMA WEST-KABINGO		
DPC	740439513	
KAGADI		
DPC	701537271	

KAKUMIRO		
DPC	701537379	
KIBAALE		
DPC	701537329	
KIKUUBE		
DPC	707712107	
KIRYANDONGO		
DPC	701537284	
MASINDI		
DPC	707772735	
<b>5.WEST ASWA REGION</b>		
RPC	707600862	
AMURU		
DPC	707600868	
GULU CITY		
DPC	707600863	
GULU EAST DIVISION		
DPC	741999782	
GULU DISTRICT		
DPC	741999790	
GULU WEST DIVISION		
DPC	741999664	
NWOYA		
DPC	707600854	
OMORO		
DPC	701536973	

ANNUAL CRIME REPORT 2023 • 145

THE UGANDA POLICE FORCE





#### FIELD COMMANDERS

RPC	743343421	786232265
AGAGO DPC	707600860	
KITGUM	10/00000	
DPC	707600867	
LAMWO		
DPC	707600853	
PADER		
DPC	707600864	
7.BUSOGA EAST REGION RPC	757719124	1
IGANGA		
DPC	753172536	
NAMAYINGO		
DPC	707309897	
NAMUTUMBA		
DPC	753172510	
BUGIRI DPC	753172498	
MAYUGE	733172430	
DPC	753172616	
BUGWERI		
DPC	753172761	
8.BUKEDI NORTH REGION		
RPC	707600500	776478772
BUDAKA	757719496	
<mark>dpc</mark> Kibuku	/5//19496	
DPC	752014768	
PALLISA	132011100	
DPC	709010824	
BUTEBO		
DPC	752009342	
9.BUSOGA NORTH REGION		0004000
RPC Kamuli		783764969
DPC	741999723	
KALIRO	111000720	
DPC	741999754	
BUYENDE		
DPC	741999706	781406336
	741000701	
DPC DCI	741999731 741999732	
10.BUKEDI SOUTH REGION	141333136	
RPC	740438148	
BUSIA		
DPC	752010046	
BUTALEJA		
DPC	709010856	
TODODO		
	7015272/1	
DPC	701537241	
DPC 11.EAST KYOGA REGION		781404166
DPC 11.EAST KYOGA REGION RPC	701537241	781404166
DPC 11.EAST KYOGA REGION RPC AMURIA DPC		
DPC 11.EAST KYOGA REGION RPC AMURIA DPC KUMI	707770221	
DPC 11.EAST KYOGA REGION RPC AMURIA DPC KUMI DPC	707770221	
DPC 11.EAST KYOGA REGION RPC AMURIA DPC KUMI DPC SERERE	707770221 740438398 740438428 740438428	781404056 781404056
DPC 11.EAST KYOGA REGION RPC AMURIA DPC KUMI DPC SERERE DPC	707770221	
DPC 11.EAST KYOGA REGION RPC AMURIA DPC KUMI DPC SERERE DPC BUKEDEA	707770221 740438398 740438428 740438428	781404056 781404056 781403978 781403978
DPC 11.EAST KYOGA REGION RPC AMURIA DPC KUMI DPC SERERE DPC BUKEDEA DPC	707770221 740438398 740438428 740438428 740438428 707770225	781404056 781404056 781403978 781403978
DPC 11.EAST KYOGA REGION RPC AMURIA DPC KUMI DPC SERERE DPC BUKEDEA DPC KABERAMAIDO	707770221 740438398 740438428 740438428 740438428 707770225	781404056 781404056 781403978 781403978
DPC 11.EAST KYOGA REGION RPC AMURIA DPC KUMI DPC SERERE DPC BUKEDEA DPC KABERAMAIDO DPC NGORA	707770221         740438398         740438428         740438428         707770225         707770225         740438460         740438506	781404056 781404056 781403978 781403978
DPC 11.EAST KYOGA REGION RPC AMURIA DPC KUMI DPC SERERE DPC BUKEDEA DPC KABERAMAIDO DPC NGORA DPC	707770221         740438398         740438428         740438428         740438428         740438460         740438460	781404056 781404056 781403978 781403978
TORORO DPC 11.EAST KYOGA REGION RPC AMURIA DPC KUMI DPC SERERE DPC BUKEDEA DPC KABERAMAIDO DPC KABERAMAIDO DPC KALAKI DPC	707770221         740438398         740438428         740438428         707770225         707770225         740438460         740438506	781404056 781404056

KAPELEBYONG DPC	740438518	781404025
SOROTI CBD	7 10 1303 10	10110-10LJ
DPC	752009449	
SOROTI DISTRICT KATINE		
DPC	741243428	393240957
SOROTI EAST		
DPC	741999620	
SOROTI WEST		
DPC	741999614	
KATAKWI	741242440	
DPC	741243418	
12.ELGON REGION RPC	741887834	
MBALE CPS	/4100/034	
DPC	740438582	
MBALE DISTRICT-BUSOBA	71013030E	
DPC	740438614	
NORTHERN DIV-NAKALOKE		
DPC	740438677	
INDUSTRIAL DIV		
DPC	740438738	
MANAFWA DISTRICT		
DPC	707268090	
NAMISINDWA DISTRICT		
DPC	707712064	
SIRONKO DISTRICT		
DPC	740438845	
BULAMBULI DISTRICT	740400070	
DPC	740438872	
BUDUDA DISTRICT	754007000	
DPC	754887398	
13.GREATER BUSHENYI RPC	740438902	781406471
BUSHENYI	140430302	701400471
DPC	753172755	
RUBIRIZI	100112100	
DPC	700816839	781406470
MITOOMA		
DPC	740438955	781406422
SHEEMA		
DPC	741559751	
BUHWEJU		
DPC	707600950	781406503
14.GREATER MASAKA REGION	1	
RPC	700519312	
MASAKA CPS		
DPC	707601013	
NYENDO-MUKUNGWE		
DISTRICT DPC	741445532	
KIMAANYA KABONERA	141443332	
DIVISION		
DPC	741559744	
MASAKA RURAL		
DPC	700816688	
KALUNGU DISTRICT		
DPC	754887313	
KALANGALA DISTRICT		
DPC	754887244	
SSEMBABULE DISTRICT		
DPC	707101554	
BUKOMANSIMBI		
DPC	754887497	
RAKAI DISTRICT		
DPC	707712169	
KYOTERA	750000404	
DPC	750308121	

DPC LYANTONDE DISTRICT	700519297	
DPC	707101490	
15.KATONGA REGION		
RPC	702012980	78218645
MPIGI		
DPC	700373112	
BUTAMBALA		
DPC	702693868	
GOMBA DPC	705701500	
16.KIDEPO REGION	705731592	
RPC	706524447	78140508
ABIM	7003E1117	70110300
DPC	707601048	78140516
KARENGA		
DPC	707601043	776478677
KOTIDO		
DPC	701537273	78140513
KAABONG		
DPC	700816736	78140514
17.KIGEZI		70055000
RPC		78255260
KISORO DPC	706640038	78140603
RUKUNGIRI	700040030	70140003
DPC		78140591
KANUNGU		70140331
DPC		78140595
RUKIGA		70110000
DPC	707712003	78140618
KABALE		
DPC		78223194
RUBANDA		
DPC		78140608
18.KIIRA	-	
RPC	707772740	
KIIRA EAST-KAKIRA	707070500	
DPC KIIRA CENTRAL-JINJA	707876569	
DPC	707876568	
KIIRA NORTH-BUWENGE	10/0/0300	
DPC	707876570	
19.MT.MOROTO REGION		
RPC	757710990	
MOROTO		
DPC	757711181	
NAKAPIRIPIRIT		
DPC	700816784	
AMUDAT	750200212	70140505
DPC NAPAK	750308212	78140565
DPC	757711547	77647883
NABILATUK	131111341	11003
DPC	701537102	
20.NORTH KYOGA REGION		
RPC	707712119	
ALEBTONG		
DPC	703001163	
AMOLATAR		
DPC	707712081	
APAC		
DPC	707712177	
DOKOLO	70704004	
DPC	707601064	
	707601064	

A POLICE FORCE UGANDA POLI

THE UGANDA POLICE FORCE

ANNUAL CRIME REPORT 2023 • 146





#### FIELD COMMANDERS

DPC	707600484	781404882	NTUNGAMO
LIRA CENTRAL	700740475		DPC
DPC	702712175		IBANDA
LIRA EAST DPC	740439351		DPC KIRUHURA
LIRA RURAL	140433331		DPC
DPC	740439182		ISINGIRO
LIRA WEST			DPC
DPC	741871190		RWAMPARA
OTUKE			DPC
DPC	707712072		KAZO
OYAM	707742057		DPC
DPC 21.NORTH WEST NILE REG	707712057		25.SAVANN RPC
RPC	757430400	772656255	LUWERO
МОЧО	131130100	112030233	DPC
DPC	752293120	782293120	NAKASEKE
OBONGI			DPC
DPC	751616740	776771683	NAKASONG
ADJUMANI			DPC
DPC	702819764	782818764	26.SEZIBW
YUMBE	70.000000	77000700	RPC
DPC	704227063	776227063	BUIKWE
22.RWENZORI EAST REGIO	1		DPC
RPC RCLO	0750300856 740439603		BUVUMA DPC
C/FPU	0753172712		KAYUNGA
KASESE	0/351/2/12		DPC
DPC	0750308132		NJERU
HIMA DIV			DPC
DPC	0741999807		27.SIPI REC
BWERA DIV			<b>RPC SIPI</b>
DPC	0757719703		KAPCHORW
KATWE KABATORO			DPC
DPC	750308193		KWEEN
23.RWENZORI WEST RPC	707772919		DPC BUKWO
KYEGEGWA	101112313		DPC
DPC	707712052		28.WAMAL
BUNYANGABU			RPC
DPC	757720400		MITYANA
BUNDIBUGYO			DPC
DPC	741566047	776478455	MUBENDE
NTOROKO			DPC
DPC		776771431	KIBOGA
KITAGWENDA	7074045 40		DPC
DPC	707101542		KYANKWAN
KAMWENGE DPC	700816642	776478450	DPC
KYENJOJO	700010042	//04/04JU	KASSANDA DPC
DPC	707716072		29.WEST N
KABAROLE			RPC
DPC		776479061	ARUA
FORTPORTAL CENTRAL			DPC
DPC	740439854		КОВОКО
FORTPORTAL EAST			DPC
DPC	740440255		ZOMBO
FORTPORTAL NORTH			DPC
DPC	740440327		MARACHA
24.RWIZI REGION			DPC
RPC	707772839		NEBBI
MBARARA CENTRAL	707070000		DPC
	707876696		PAKWACH
MBARARA RURAL DPC	740439696		DPC
MBARARA NORTH	740439090		MADI-OKOL DPC
DPC	740439761		TEREGO
	10133701		TENEOU
MBARARA SOUTH			DPC

NTUNGAMO DPC	707600901	
IBANDA	101000301	
DPC	704440740	
KIRUHURA		
DPC	707772862	
ISINGIRO		
DPC	704440753	
RWAMPARA		
DPC	707772907	
KAZO		
DPC	741445626	
25.SAVANNAH		
RPC		781405535
LUWERO		
DPC	707600467	
NAKASEKE		
DPC	700816827	
NAKASONGOLA		
DPC	741566133	
26.SEZIBWA REGION		
RPC	707601061	
BUIKWE		
DPC	741566272	
BUVUMA		
DPC	707600941	
KAYUNGA		
DPC	741559705	
NJERU		
DPC	741559713	
27.SIPI REGION		
RPC SIPI	700519274	781405715
KAPCHORWA		
DPC	750145554	781405762
KWEEN		
DPC	706640177	
BUKWO		
DPC	706640179	781405781
28.WAMALA REGION		
RPC	757719965	
MITYANA		
DPC	706034158	
MUBENDE		
DPC	706034097	
KIBOGA		
DPC	706034050	
KYANKWANZI	700540054	
DPC	700519354	_
KASSANDA	750007744	
DPC	753997744	
29.WEST NILE	70700745	1
RPC	707600715	
ARUA	75 4705000	
DPC	754705962	
KOBOKO	757740004	
DPC ZOMBO	757710861	
DPC	757719484	776478168
MARACHA	757719464	//04/0108
MARACHA DPC	7501/2000	776478933
	750143980	1104/8933
NEBBI DPC	741566277	
Url	741566277	
DVK/WVCH		
	707707000	701/UC /10
DPC	707707900	781406413
DPC MADI-OKOLO	707707900	
PAKWACH DPC MADI-OKOLO DPC TEREGO	707707900	781406413

FO I FO I	ARUA CENTRAL		
FOI	DPC	740440449	
FOI	AYIVU EAST		
	DPC	740440379	
	AYIVU WEST		
	DPC	740440437	

ANNUAL CRIME REPORT 2023 • 147

THE UGANDA POLICE FORCE







